# CANBBROOR CALOBROOR Catalog 2023 English Metric Europe



## TRUSTED DURABILITY

www.cambro.com

# TABLE of CONTENTS

## EQUIPMENT



**INSULATED** TRANSPORT

Multi-Functional Box 10 Cam GoBoxes® 12 Cambro<sup>®</sup> GoBags<sup>®</sup> 28 Insulated Food Servers (Non-Flectric) 35 Camchiller<sup>®</sup>. Thermobarrier<sup>®</sup> & Camwarmer® 37 **Temperature Maintenance** 38 Transporter Capacity Guide 39 **Insulated Front Loaders** 40 Ultra Camcarts® 43 Camcarts<sup>®</sup> 45 **Insulated Food Servers** (Electric) 47 **Insulated Beverage** Containers 57 **Beverage Service Cart** 59 Handwashing Stations and Accessories 60



MERCHANDISING

8

**CVC75** Mobile Food Vending Cart 63 Versa Food Service System 66 Food Bar Accessories 69 Table Top Food Bars 70 CamKiosk® System 71 Hand Sink Cart 73 Camcruiser<sup>®</sup> Vending Carts 74 Flex Station 76 Versa Organizers 79 Portable CamBars® 80 Ice Caddies 87 PERSONALIZATION CVC75

64 CamKiosks<sup>®</sup> 72 Camcruisers<sup>®</sup> 74



WAREWASHING

Camrack® 4-in-1 System 88 Sizing & Reference Guide 94 Camdollies<sup>®</sup> 103 Trav & Dish/Silver Cart 106 **R-Series Adjustable** Dish Caddies 107 S-Series Adjustable **Dish Caddies** 108 Cambox<sup>®</sup> Bus Boxes 113 Service Cart Pro 114 KD Service Cart & KD Utility Cart 115 Service Carts 116

#### PERSONALIZATION

Camracks 101



**CAMSHELVING®** 

**Key Features** 118 Buyers Guide 120 Free Design Service 121 Overall Length — Quick Reference Guide 122 **Camshelving Premium®** Series 124 **Premium Series Weight** Bearing Chart 125 Premium Series Configurations 127 Premium Series Accessories 130 High Density Storage System 132 Camshelving Elements® Series 136 **Elements Series Weight** Bearing Chart 137 **Elements Series** Configurations 138 **Elements Series Accessories** 

SHELVING UTILITY

**Universal Storage Rack** 154 **Camshelving Ultimate** #10 Can Rack System 155 The Ultimate Sheet Pan Rack 158 **GN** Food Pan Trollev 160 Pan Stops 162 Full Size Covers 162 Premium Series **Full-Wrap Security Cage** 163 Drying and Storage Rack 163 **Elements Series 2-Shelf** Vented Undercounter Units 165 Wall Shelves and Shelf Extenders 166 Dunnage Racks 167 Camlink<sup>®</sup> 167

#### 142 Camshelving Basics® Plus

Series 144 **Basics Plus Series** Weight Bearing Chart 145

**Basics Plus Series** Configurations 146

**Basics Plus Series** Accessories 150

## **SUPPLIES**



**STORAGE** 

Food Storage Square Containers 169 Food Storage **Round Containers** 179 Food Storage Boxes & Lids 183 StoreSafe® Labels 187 Camwear<sup>®</sup> Food Pans & Lids 188 H-Pans<sup>™</sup> High Heat Pans 192 High Heat H-Pan<sup>™</sup> with Handle(s) 196 Translucent Food Pans 197 ColdFest<sup>®</sup> 200 Pizza Dough Boxes 201 **Ingredient Bins & Scoops** 202 Soak and Brine Tank & Camcrisper<sup>®</sup> 203 High Heat Measuring Cups & Camwear<sup>®</sup> Measuring Cups 204

#### PERSONALIZATION

CamSquare 177



TABLE Service 168

> Dinnerware 205 Camcovers<sup>®</sup> 207 Pitchers 209 Dessert Glass 210 Lido<sup>®</sup> Tumblers 210 Huntington<sup>®</sup> and Newport Tumblers 211 Laguna<sup>®</sup> and Del Mar<sup>®</sup> Tumblers 212 Colorware Tumblers 213 Camwear® Tumblers 214 Camliter<sup>®</sup> 214 Beverage Dispenser, Pail With Bail & Swirl Bowls® 215 Wine Buckets and Bud Vase 216 PERSONALIZATION

Dessert Glass. Tumblers. Camliters, Pitchers, and Wine Buckets 208



205 DISPLAY

> Deli Crocks & Platter 217 Showfest® Display Bowls 218 Camwear® Bowls 219 **Display Covers & Travs** 222 Crocks & Ladles 223 Serving Spoons. Camtensils® & Turners 224 Lugano<sup>®</sup> Tongs 225 Shakers/Dredges & Condiment Jars 226

#### PERSONALIZATION

Shakers 226



TRAYS

Choose the right tray 227 **Trav Product Guide** 230 Century<sup>™</sup> Trays 235 Polvester Versa Travs 237 Versa Lite Trays 238 Camtravs<sup>®</sup> 243 EpicTread<sup>™</sup> Trays 248 Dietary & Camlite® Travs 249 Camwear® Trays 250 Camtread® Trays 252 Treadlite<sup>™</sup> & Polytread Trays® 253 Wood Trays 254 Corfu. Capri. Mykonos. & Madeira Trays 256 Fast Food Trays 260 **Compartment Trays** 261 Market Trays & Pans 262

#### PERSONALIZATION

Camtray 228 Camtread Travs 229 Fast Food Travs 260

## **HEALTHCARE**



**HEALTHCARE** 

266

Camduction<sup>®</sup> **Complete Heat System** 266 Meal Delivery Ware 268 Reusable CamLids® for Meal Delivery Systems 272 Camrack<sup>®</sup> Wash and Store Rack 272 Healthcare Tumbler, Swirl Bowl and Disposable Camlids 273 **Camshelving**<sup>®</sup> Hygienic Drying Racks 274 Tablotherm 276 Versa Travs 280 Non-Slip Versa Trays 283 Camtrays<sup>®</sup> with Handles & Camwear Non-Slip Tray 284 Meal Delivery Carts 285 **Roto Color Chart** 290

The Trademarks of Cambro and product images are the property of Cambro and are subject to the control and ownership of Cambro. Any use thereof is only granted for the promotion and sales of Cambro products and subject to the control of Cambro Manufacturing Company.

# New Product Introduction



The Pro Cart Ultra Pan Carriers



**CamGoBox**®



Camcart® Insulated Food Servers (46 x 66 cm)







# the **Cambro**° story

hen William and Argyle Campbell first opened the doors at V Cambro Manufacturing in 1951, their goal was to make the highest quality hospital meal tray possible. Named the Camtray, it demonstrated that they were as committed to excellence in the foodservice industry as they were with their own products. As 2021, marked the company's 70th year of leadership in quality, innovation and customer service, today Cambro serves the world with the industry's most complete selection of products for widely diverse segments of the foodservice business. The future is certain to bring great changes to our industry. Yet one thing that will remain a constant is Cambro's tradition of continually developing new products that help foodservice operators save time and money, increase sales, reduce labor and improve service. In the years ahead, guided by the commitment of its founders to innovation, quality, and value, Cambro Manufacturing will still be the leader in serving the foodservice industry and you, our valued customer.

## ICON DIRECTORY

## Throughout the Cambro catalog, please use the following easy-to-identify icons to help explain Cambro product features or services.



## **Food Safety Matters**

For 70 years, Cambro foodservice equipment and supplies have earned the trust and loyalty of customers and public health professionals alike because our products are designed with Food Safety in mind. At Cambro, every product design is based upon the core principle of food safety.

Look for the Cambro StoreSafe mark throughout the Cambro catalog to identify Cambro storage and transportation products that support safe food handling.

You can learn more about Cambro's Food Safety initiatives at www.cambro.com/storesafe



Many Cambro products may be recycled. For further information, please contact your Cambro representative.



Certifies products by Technischer Überwachungs-Verein. (Technical Inspection Association)



Personalization Available Non-Food Contact Areas Only.



Foam Insulation



Listed by NSF International, an independent, not-for-profit organization which certifies products that meet their criteria for sanitation and cleanability.



Cambro "Storage Select" BPA-Free (Bisphenol-A Free) products are available for customers who are interested in products deemed BPA-Free. Please contact your sales representative for more information.



New Product



Fit for Food Products

Dishwasher Safe

Stackable



Pro-Rated Warranty

× ×

Not For Use In Heated Carts



One carton of product is within the weight and cube requirements to be shipped by parcel carrier.

## www.cambro.com

Visit www.cambro.com for a wide variety of information about our products, including new product updates, an interactive Camrack Glass to Rack Guide, consultant cut sheets and CAD drawings, care and maintenance product guides and more.



### **Icon Directory**



Lightweight – Made of EPP (Expanded Polypropylene) an eco friendly high performance insulation material.



Chemically Inert – unaffected by oil, grease and most chemicals.



Excellent Energy Absorption – can withstand substantial impact without damage.



Great Structural Strength – capable of handling significant loads while maintaining its shape and form.

Dishwasher safe.





100% Recyclable.

# **Ready to Deliver**

Cambro offers the widest variety of delivery equipment options in the industry. We'll help you design the optimal system to grow your delivery business while maintaining the food safety, flavors and textures that built your loyal following.

## Food Safety and Quality

From the time the food is prepped to the moment it reaches the customer's doorstep, every second counts. Keep food safely hot or cold every step of the way.

- At-counter holding for pick-up or takeout.
- Curbside pick-up.
- Delivery.

## **Employee Safety**

High-tech materials and ergonomic design reduce the load for employees.

- Lightweight options.
- Secure carrying straps.
- Dollies for large catering orders.

Safe for food contact.

## CAMBRO® GOBAGS® PROFESSIONAL GRADE INSULATED CARRIERS

Lightweight GoBags are great for single-stop deliveries of hot and cold menu items, especially pizza.

- Sturdy nylon fabric.
- High-density insulation.
- Designed to protect food quality.
- Sewn-in carrying straps.
- Minimal storage space.





Made of Expanded Polypropylene (EPP), an eco-friendly, high performance insulation material, Cam GoBoxes are incredibly lightweight, making delivery easy.

- Hold safe temperatures over four hours.
- Great for holding for pick-up.
- Good for multiple stops or large events.
- Stackable.
- Most economical option.





0

# CAMBRO® GOBOX® Multi-Functional Box

## DNE SYSTEM Endless Possibilities

Cambro Exclusive

4+ HOURS of Temperature Retention



Take your business to new heights with 10 cm or 20 cm extenders.

> Flip over lid and extender for easy loading with larger or heavier items like wedding cakes.

FLIP OVER





## CAMBRO® GOBOX® MULTI-FUNCTIONAL BOX



## One System, Endless Possibilities!





EPPMFB	
LID	1 EA
BASE	1 EA
EXTENDER 10 cm	_
EXTENDER 20 cm	



1 EA
1 EA
1 EA



EPPMFBE2	
LID	1 EA
BASE	1 EA
EXTENDER 10 cm	
EXTENDER 20 cm	1 EA

(NSF.)



EPPMFBE12 LID 1 EA BASE 1 EA EXTENDER 10 cm  $1 \, \text{EA}$ EXTENDER 20 cm 1 EA



EPPMFBE22	
LID	1 EA
BASE	1 EA
EXTENDER 10 cm	_
EXTENDER 20 cm	2 EA



EPPMFBE122	
LID	1 EA
BASE	1 EA
EXTENDER 10 cm	1 EA
EXTENDER 20 cm	2 EA

CODE	INT. DIMENSIONS W x L x H	EXT. DIMENSIONS W x L x H
EPP Multi-Functional Box		
EPPMFB	52 x 52 x 12,5 cm	64,1 x 64,1 x 25,4 cm
EPPMFBE1	52 x 52 x 25,2 cm	64,1 x 64,1 x 35,4 cm
EPPMFBE2	52 x 52 x 35,2 cm	64,1 x 64,1 x 45,4 cm
EPPMFBE12	52 x 52 x 45,2 cm	64,1 x 64,1 x 55,4 cm
EPPMFBE22	52 x 52 x 65,2 cm	64,1 x 64,1 x 65,4 cm
EPPMFBE122	52 x 52 x 75,2 cm	64,1 x 64,1 x 75,4 cm
Accessories		
EPPMFE1	10 cm Extender	64,1 x 64,1 x 10 cm
EPPMFE2	20 cm Extender	64,1 x 64,1 x 20 cm
EPPID5	Plastic ID Labels	
CP2632	1/2 size Camchiller®	26,5 x 32,5 x 3 cm
HP2632	1/2 size Camwarmer®	26,5 x 32,5 x 3 cm
FR258	Full Flatware Rack	Inside height: 6,7 cm Outside height: 10,1 cm
EPP Adapter Only		
ЕРРМҒВА	_	69,80 x 62,21 x 7,04 cm

CD4060 Dolly + EPP Adapter EPPMFBAPKG 
 Multi-Functional Box Case Pack:
 1
 EPPMFBAPKG Dolly + Adapter Case Pack:
 Ships in 2 boxes
 Lid and Base Color:
 Black (110).

 Extender Color:
 Gray (107).
 Camchiller Color:
 Glacier Blue (443).
 Camwarmer Color:
 First Red (444).
 Flatware Rack Color:
 Soft Gray (151).





## CAM GOBOX<sup>®</sup> PROFESSIONAL GRADE INSULATED CARRIERS

## **GN Top Loaders**

#### A BUILT-IN LABEL AREA

Keeps optional plastic menu tags in place for easy content identification or routing. StoreSafe® Labels can also be used with Cam GoBoxes.



**CAM GOBOXES** Inter-stack and also stack with major competitive brands.

> LINE YOUR CAM GOBOX With a Cambro GN Food Pan and Seal Cover for the ultimate food safety solution. Cambro GN pans protect food and carrier to support HACCP compliance.

## **GN** Top Loader – Large Handles

#### OPTIONAL INSERT KIT

For an additional cold boost, use with optional Camchiller® Insert Kit EPPCTLPKG. Built-in cut-outs support cold transfer while protecting food from condensation.



ERGONOMIC HANDLES Comfortable handles allow easy and safe lifting of the EPP180LH GoBox.

#### EASY LOADING AND UNLOADING

Interior wall recesses make loading and unloading easy for both GN 1/1 as well as GN 1/2 Food Pans. Straight interior walls allow room for stacking pans inside carrier.



#### **CAM GOHEAT™** Warms to 75°C in just 10 minutes after plugging in. Place in the bottom of your insulated carrier or use to hold or display hot foods on a table top, counter or buffet.

temperature retention 4+ hours



## CAM GOBOX<sup>®</sup> PROFESSIONAL GRADE INSULATED CARRIERS- GN TOP LOADERS

For Half-Size (GN 1/2) Food Pans

STOCK PRODUCTS & COLORS AVAILABLE IN OUR EUROPEAN WAREHOUSE ALL CAM GOBOXES



#### EPP260

Holds 1 each 15 cm deep food pan\* EXTERIOR: L 39 x W 33 x H 25,7 cm INTERIOR: L 33 x W 27 x H 19,3 cm UNIT WEIGHT: 0,62 kg VOLUME: 16,9 L Case Pack: 1 Color: Black (110).



EPP280 without Strap Holds 1 each 20 cm deep food pan\* EXTERIOR: L 39 x W 33 x H 31,6 cm INTERIOR: L 33 x W 27 x H 25,3 cm UNIT WEIGHT: 0,7 kg / 0,8 kg with strap VOLUME: 22,3 L Case Pack: 1 Color: Black (110).



EPP280BKST with Black Strap EPP280RDST with Red Strap
Holds 1 each 20 cm deep food pan*
EXTERIOR: L 39 x W 33 x H 31,6 cm
INTERIOR: L 33 x W 27 x H 25,3 cm
UNIT WEIGHT: 0,7 kg / 0,8 kg with strap
VOLUME: 22,3 L
Case Pack: 1 Color: Black (110).

## For Full-Size (GN 1/1) or Half-Size (GN 1/2) Food Pans



EPP140 Holds 1 each 10 cm deep food pan\* EXTERIOR: L 60 x W 40 x H 20,7 cm INTERIOR: L 53,8 x W 33,8 x H 14,5 cm UNIT WEIGHT: 0,91 kg VOLUME: 26 L Case Pack: 1 Color: Black (110).



EPP160 / EPP160CL with Color Lid Holds 1 each 15 cm deep food pan\* EXTERIOR: L 60 x W 40 x H 25,7 cm INTERIOR: L 53,8 x W 33,8 x H 19,5 cm UNIT WEIGHT: 1,07 kg

**VOLUME:** 35,5 L

ULUME: 33,3 L

 Case Pack:
 1
 EPP160 Lid Color: Black (110).

 EPP160CL Lid Colors:
 Red (365), 0range (363),

 Yellow (361), Green (360), Blue (362).

#### EPP180 / EPP180CL with Color Lid

Holds 1 each 20 cm deep food pan\*

**EXTERIOR: L** 60 x **W** 40 x **H** 31,6 cm

INTERIOR: L 53,8 x W 33,8 x H 25,4 cm

UNIT WEIGHT: 1,2 kg

#### VOLUME: 46 L

Case Pack: 1 EPP180 Lid Color: Black (110). EPP180CL Lid Colors: Red (365), Orange (363), Yellow (361), Green (360), Blue (362).



EPP180S Holds 1 each 20 cm deep food pan\* EXTERIOR: L 60 x W 40 x H 31,6 cm INTERIOR: L 53,8 x W 33,8 x H 25,4 cm UNIT WEIGHT: 1,13 kg VOLUME: 43 L Case Pack: 1 Color: Black (110).



EPP180XLT
Holds 1 each 20 cm deep food pan*
<b>EXTERIOR: L</b> 61 x <b>W</b> 43,1 x <b>H</b> 39,1 cm
INTERIOR: L 54,8 x W 36,8 x H 32 cm
UNIT WEIGHT: 1,45 kg
VOLUME: 64,5 L
Case Pack: 1 Color: Black (110).



EPP180LH
Holds 1 each 20 cm deep food pan*
<b>EXTERIOR: L</b> 68 x <b>W</b> 40 x <b>H</b> 32,1 cm
INTERIOR: L 53,8 x W 35,5 x H 25,5 cm
UNIT WEIGHT: 1,2 kg
VOLUME: 46 L
Case Pack: 1 Color: Black (110).

\*Or equivalent

CAMBRO ENG MET MS-INSULATED TRANSPORT

## CAM GOBOX® PROFESSIONAL GRADE INSULATED CARRIERS- GN FRONT LOADERS



DRIP-RESISTANT Built-in condensation barrier helps front loaders to remain drip-resistant.



#### **4-SIDED HANDLING**

Thoughtfully designed built-in handles along the top of front loading models allow them to be easily carried from all four sides.

#### A BUILT-IN LABEL AREA Keeps plastic menu tags (included with EPP300 and EPP400) in place for easy content identification or routing. StoreSafe® labels can also be used with Cam GoBoxes.

#### **GENTLE OPEN AND CLOSE**

Beveled door edges ensure door can be easily closed and latched. Durable latches for long term use.



FULL 270° ACCESS Durable hinges and latches allow the door to open 270° and remain open securely to the side of the front loader for easy access to products. Latches keep door securely closed during transport.

**TEMPERATURE RETENTION** 4+ hours



Note: Best results will be achieved by loading food pans between 82° to 88°C. Loading metal food pans over 120°C will result in damage to the carrier.

**TEMPERATURE MAINTENANCE TOOLS** Cam GoBox front loading carriers are

STACKABILITY Cam GoBoxes inter-stack.

designed with enough room to hold GN 1/1 Food Pans along with a Camwarmer<sup>®</sup> or Camchiller<sup>®</sup>, if desired.

## CAM GOBOX<sup>®</sup> PROFESSIONAL GRADE INSULATED CARRIERS

### **GN FRONT LOADERS**

#### For Full-Size (GN 1/1) Food Pans



#### EPP300 Holds 3 each 10 cm deep food pan\* EXTERIOR: L 64 x W 44 x H 47,5 cm INTERIOR: L 53,5 x W 33 x H 37 cm UNIT WEIGHT: 3,2 kg VOLUME: 60 L Case Pack: 1 Color: Black (110).



#### EPP400

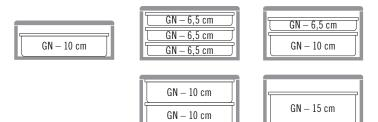
Holds 4 each 10 cm deep food pan\* EXTERIOR: L 64 x W 44 x H 62,5 cm INTERIOR: L 53,5 x W 33 x H 52,5 cm UNIT WEIGHT: 3,9 kg VOLUME: 86 L Case Pack: 1 Color: Black (110).



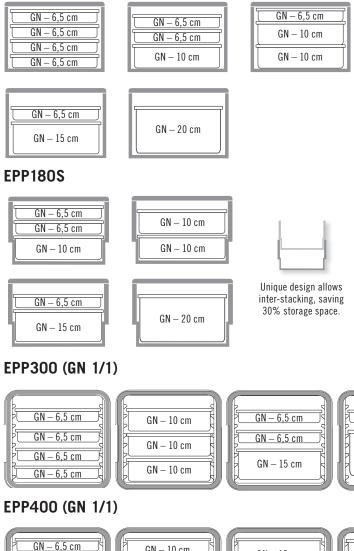
STOCK PRODUCTS & COLORS AVAILABLE IN OUR EUROPEAN WAREHOUSE ALL CAM GOBOXES

## **CAM GOBOX® CAPACITY GUIDE**

## EPP140 (GN 1/1) EPP160 (GN 1/1) & EPP260 (GN 1/2)



## EPP180 (GN 1/1) & EPP280 (GN 1/2)



GN – 6,5 cm

GN – 6,5 cm

GN – 6,5 cm

GN - 6,5 cm

GN - 6,5 cm

GN - 10 cm GN - 10 cm GN - 10 cm GN - 10 cm GN - 10 cm GN - 10 cm GN - 15 cm GN - 20 cm GN - 20 cm GN - 20 cm GN - 20 cm

GN - 6,5 cm

GN - 20 cm

## CAM GOBOX<sup>®</sup> GN ACCESSORIES

#### **STOCK PRODUCTS & COLORS AVAILABLE** IN OUR EUROPEAN WAREHOUSE ALL CAM GOBOX GN ACCESSORIES

## **Camchillers**<sup>®</sup>

Camchillers (Cold plates) are designed to extend the cold holding time of your food. Simply freeze flat overnight and place at the top of your carrier.

## **Camwarmers**<sup>®</sup>

Camwarmers (Hot plates) are designed to extend the hot holding time of your food. Place in a hot water bath for 40 minutes and place at the bottom of your carrier.



CP3253	
Camchiller GN 1/1 for EPP140, EPP160, EPP160CL, EPP180, EPP180CL, EPP180LH, EPP300, EPP400	
L 53 x W 32,5 x H 3 cm	
UNIT WEIGHT: 3,9 kg	
Case Pack: 1 Color: Glacier Blue (443).	



CP2632 Camchiller GN 1/2 for EPP260, EPP280, EPP280BKST, EPP280RDST L 32,5 x W 26,5 x H 3 cm **UNIT WEIGHT:** 1,75 kg Case Pack: 1 Color: Glacier Blue (443).



#### HP3253

Camwarmer GN 1/1 for EPP140, EPP160, EPP160CL, EPP180, EPP180CL, EPP180LH, EPP300, EPP400 L 53 x W 32,5 x H 3 cm UNIT WEIGHT: 3,9 kg Case Pack: 1 Color: Fire Red (444).



#### HP2632 Camwarmer GN 1/2 for EPP260 EPP280, EPP280BKST, EPP280RDST L 32,5 x W 26,5 x H 3 cm **UNIT WEIGHT:** 1,75 kg Case Pack: 1 Color: Fire Red (444).

## **Camchiller Inserts**

Built-in cut-outs support cold transfer while protecting food from condensation.

## Cam GoHeat™

Warms to 75°C in just 10 minutes after plugging in. Place in the bottom of your insulated carrier or use to hold or display hot foods on a table top, counter or buffet.



#### **EPPCTS** Camchiller Insert for Standard EPP140, EPP160, EPP160CL, EPP180, EPP180CL, EPP180LH, EPP300, EPP400 EXTERIOR: L 60 x W 40 x H 8,7 cm **INTERIOR:** L 53,7 x W 33,7 x H 3,4 cm **UNIT WEIGHT:** 0,37 kg

Case Pack: 1 Color: Black (110).



EPPCTL Camchiller Insert for EPP180LH **EXTERIOR:** L 68 x W 40 x H 8,7 cm INTERIOR: L 53,7 x W 33,7 x H 3,4 cm **UNIT WEIGHT: 0,37 kg** Case Pack: 1 Color: Black (110).

CGH100WUK 100W, 230V\* UK CGH200WUK 200W, 230V\* UK CGH100WEU 100W, 230V\* EU CGH200WEU 200W, 230V\* EU CGH1W12VCAR 100W, 12V - 14,2V Auto **L** 49,5 x **W** 28,5 x **H** 1,2 cm **UNIT WEIGHT:** 1,1 kg Case Pack: 1 Color: Silver (486).

\*220-240 volt alternating current.

## **Camchiller Insert Kits**



EPP180LH.

#### EPPCTSPKG110

Standard top loader Camchiller and Insert all in one package, available for EPP180 and EPP160.

EPPCTLPKG110 Large handle Camchiller and Insert all in one package, available for

**ThermoBarrier**<sup>®</sup>

Designed to keep hot or cold air concentrated within your front-loading carrier. As food pans are being removed, use the Thermobarrier to close up any open space created.

EPP3253DIV ThermoBarrier fits EPP300 and EPP400 L 53 x W 32,7 x H 3,7 cm UNIT WEIGHT: 0,37 kg Case Pack: 1 Color: Black (110).



## CAM GOBOX<sup>®</sup> GN ACCESSORIES

## **Cam GoBox Rail Board and Divider**





EPP180RB
Rail Board for EPP180
L 53,8 x W 25,4 x H 32,8 cm
UNIT WEIGHT: 3,9 kg
Case Pack: 1 Color: Black (110).

EPP180RBD Divider for EPP180 L 30,6 x W 26,5 x H 1,9 cm UNIT WEIGHT: 1,75 kg Case Pack: 1 Color: Black (110).

## **Color Lids**

Use lids to color code for quick content identification or routing.



#### EPP3253LID

Color lid for EPP140, EPP160, EPP160CL, EPP180, EPP180CL, EPP180S

L 60 x W 40 x H 3,4 cm

#### UNIT WEIGHT: 0,28 kg

**Case Pack:** 1 **Colors:** Cambro Red (365), Orange (363), Yellow (361), Green (360), Cold Blue (362), Black (110).

#### Cam GoBox GN Extender



EPPEXT

10 cm extender fits all GN 1/1 Top Loaders EXTERIOR: L 59,4 x W 39,9 x H 9,9 cm INTERIOR: L 53,8 x W 33,8 cm UNIT WEIGHT: 0,24 kg Case Pack: 1 Color: Black (110).



Add 10 cm to your top loader GoBox to fit oversized items.

## **Camdolly**®



#### CD3253EPP

Camdolly fits GN 1/1 Cam GoBoxes 4 swivel casters, 2 with brake

EXTERIOR: L 69,2 x W 42,6 x H 16,7 cm

INTERIOR: L 61,8 x W 41 cm

UNIT WEIGHT: 4,5 kg

LOAD CAPACITY: 250 kg

**OPTIONAL TRANSPORTING STRAP:** 400STP, 381 cm long strap

Case Pack: 1 Camdolly Color: Hot Red (158). 400STP Color: Beige (000).

## Flip Lid

The Flip Lid offers easy access while reducing points of cross-contamination.

#### EPPFLID

Flip Lid fits EPP140, EPP160/160CL, EPP180/180CL/180LH/180S EXTERIOR: L 60 x W 40 x H 31,6 cm INTERIOR: L 53,8 x W 33,8 x H 25,4 cm UNIT WEIGHT: 1,2 kg Case Pack: 1 Color: Black (110).



#### **Plastic ID Labels**

EPPID5



Plastic ID labels fits all Cam GoBoxes Case Pack: 1 Color: (000).

STOCK PRODUCTS & COLORS AVAILABLE IN OUR EUROPEAN WAREHOUSE ALL CAM GOBOX ACCESSORIES

## **CAM GOBOX® 4060 PROFESSIONAL GRADE INSULATED CARRIERS**-MULTI-PURPOSE FRONT LOADER – 60 X 40 CM

#### STACKABILITY

Cam GoBoxes inter-stack and also stack with major competitive brands.

#### EASY IDENTIFICATION

A built-in label area keeps plastic menu tags in place for easy content identification or routing. Dissolvable StoreSafe® Labels can also be used with Cam GoBoxes.

#### FULL 270° ACCESS

Durable hinges and latches allow the door to open 270° and remain open securely to the side of the front loader for easy access to products. Latches keep door securely closed during transport.



**DRIP-RESISTANT** Built-in condensation barrier helps front loaders to remain drip-resistant.

#### **4-SIDED HANDLING**

Thoughtfully designed, built-in handles along the top of the front loader units allow them to be easily carried from all four sides.

#### UNIQUE DESIGN

Compartment for cold chiller plate or hot plate is located on the inner back wall to prevent overhead condensation drips and to evenly distribute temperature throughout the carrier.

**GENTLE OPEN AND CLOSE** Beveled door edges ensure door can be easily closed and latched. Durable latches for long term use.



### Front Loaders With Built-In Rails

Front-loading carriers with built-in rails are designed to hold 60 x 40 cm pans, sheet pans and trays securely in place during transport.



### EPP4060F6R Carrier with 6 Built-in Rails EXTERIOR: L 77 x W 54 x H 68,7 cm

INTERIOR: L 61,5 x W 41 x H 58,5 cm RAIL SPACING: 6 cm UNIT WEIGHT: 6,34 kg VOLUME: 126 L Case Pack: 1 Color: Black (110).



STOCK PRODUCTS & COLORS AVAILABLE IN OUR EUROPEAN WAREHOUSE ALL CAM GOBOXES

EPP4060F9R	
Carrier with 9 Built-in Rails	
EXTERIOR: L 77 x W 54 x H 68,7 cm	
INTERIOR: L 61,5 x W 41 x H 58,5 cm	1
RAIL SPACING: 3,5 cm	
UNIT WEIGHT: 6,6 kg	
VOLUME: 126 L	
Case Pack: 1 Color: Black (110).	

\_\_\_\_

# 4+ hours



## CAM GOBOX<sup>®</sup> PROFESSIONAL GRADE INSULATED CARRIERS-

## FRONT LOADER – 60 X 40 CM Front Loader without Rails

Multi-purpose carrier with no molded-in rails is designed for transporting 60 x 40 cm crates filled with wrapped, prepackaged foods. This carrier can also be modified for versatility to include optional, stainless steel adjustable rails, EPP4060FPR1\*, for transporting a combination of 60 x 40 cm crates, baking pans and trays all in the same carrier.

## Front Loader with Adjustable Rails

The multi-purpose carrier with adjustable rails is designed with 2 sets of stainless steel adjustable rails.\* This exclusive design provides the operator with maximum flexibility to transport a combination of 60 x 40 cm crates, baking pans and trays all in the same carrier.



EPP4060FNR Exterior: L 77 x W 54 x H 68,7 cm Interior: L 61,5 x W 41 x H 58,5 cm UNIT WEIGHT: 6,1 kg VOLUME: 155 L

**Case Pack:** 1 **Color:** Black (110). \*Additional rails can be purchased separately. See accessories page.



<u>EPP4060FADJR</u> Exterior: L 77 x W 54 x H 68,7 cm

INTERIOR: L 61,5 x W 41 x H 58,5 cm UNIT WEIGHT: 8,17 kg

**VOLUME:** 155 L

**Case Pack:** 1 **Color:** Black (110). \*Additional rails can be purchased separately. See accessories page.

STOCK PRODUCTS & COLORS AVAILABLE IN OUR EUROPEAN WAREHOUSE ALL CAM GOBOXES



## **CAM GOBOX® 4060 PROFESSIONAL GRADE INSULATED CARRIERS**-<u>TOP LOADE</u>RS FOR 60 X 40 CM CRATES

Top loading 60 x 40 cm carriers are lightweight and designed to keep hot or cold food out of the danger zone for 4+ hours. Designed to transport bakery crates and more, 60 x 40 GoBoxes even have room for a cold plate Camchiller<sup>®</sup> or hot plate Camwarmer<sup>®</sup> to enhance temperature retention. Ergonomic, recessed handles for convenient carrying and transporting.



A built-in label area keeps optional plastic menu tags in place for easy content identification or routing. StoreSafe® Labels can also be used with Cam GoBoxes. Cam GoBoxes inter-stack and also stack with major competitive brands.



EPP4060T200 20 cm Deep Top Loader EXTERIOR: L 69 x W 49 x H 27 cm INTERIOR: L 62,5 x W 42,5 x H 20,5 cm UNIT WEIGHT: 1,4 kg VOLUME: 53 L Case Pack: 1 Color: Black (110).

temperature retention 4+ hours

 $\bigcirc \oslash \oslash \oslash ( \mathfrak{P} )$ 



#### EPP4060T300 30 cm Deep Top Loader EXTERIOR: L 69 x W 49 x H 37 cm INTERIOR: L 62,5 x W 42,5 x H 30,5 cm UNIT WEIGHT: 1,7 kg VOLUME: 80 L Case Pack: 1 Color: Black (110).

STOCK PRODUCTS & COLORS AVAILABLE IN OUR EUROPEAN WAREHOUSE

ALL CAM GOBOXES

ذى



## CAM GOBOX<sup>®</sup> 4060 ACCESSORIES

### **Camchiller**®

Camchiller (Cold plate) is designed to extend the cold holding time of your food. Simply freeze flat overnight and place at the top of your top-loading carrier or at the back of your front-loading carrier.

#### CP3253

Camchiller GN 1/1 fits all Cam GoBoxes 4060 L 53 x W 32,5 x H 3 cm UNIT WEIGHT: 3,9 kg Case Pack: 1 Color: Glacier Blue (443).



## Cam GoBox 60x40 Extender

Add 10 cm to your top loader GoBox to fit oversize items.

**L** 68,7 x **W** 48,7 x **H** 10,1 cm

Case Pack: 1 Color: Black (110).

UNIT WEIGHT: 0,30 kg



## Kit of Rails for EPP4060FPR1

Kit of 2 adjustable stainless steel rails can be purchased separately to transport more items within the same carrier.

#### EPP4060FAR

EPP4060EXT 10 cm Extender fits EPP4060T200, EPP4060T300

Kit of 2 adjustable stainless steel rails L 60 x W 3 x H 3 cm UNIT WEIGHT: 0,42 kg Case Pack: 1 Color: Silver (000).



## Camdolly® for Cam GoBoxes 4060

#### CD4060EPP

Camdolly fits Cam GoBoxes 4060 4 swivel casters, 2 with brake EXTERIOR: L 71 x W 51 x H 16,7 cm INTERIOR: L 70 x W 50 cm UNIT WEIGHT: 5,27 kg LOAD CAPACITY: 250 kg Case Pack: 1 Color: Hot Red (158).



### **Camwarmer**®

Camwarmer (Hot plate) is designed to extend the hot holding time of your food. Place in a hot water bath for 40 minutes and place at the bottom of your top-loading carrier or at the back of your front-loading carrier.

#### HP3253

Camwarmer GN 1/1 fits all Cam GoBoxes 4060 L 53 x W 32,5 x H 3 cm UNIT WEIGHT: 3,25 kg Case Pack: 1 Color: Fire Red (444).



## Cam GoHeat™

Warms to 75°C in just 10 minutes after plugging in. Place in the bottom of your insulated carrier or use to hold or display hot foods on a table top, counter or buffet.

CGH100WUK 100W, 230V\* UK CGH200WUK 200W, 230V\* UK CGH100WEU 100W, 230V\* EU CGH200WEU 200W, 230V\* EU CGH1W12VCAR 100W, 12V - 14,2V Auto

L 49,5 x W 28,5 x H 1,2 cm

UNIT WEIGHT: 1,1 kg Case Pack: 1 Color: Silver (486) \*220-240 volt alternating current.

## Adjustable Rail Kit for EPP4060FNR

Stainless Steel frames and 2 sets of rails are designed to offer the operator the flexibility to adjust and create custom spaces as needed in-between the rails.

EPP4060FPR1
Stainless Steel frames and 2 sets of rails
<b>L</b> 60 x <b>W</b> 1 x <b>H</b> 58 cm
UNIT WEIGHT: 2,07 kg
Case Pack: 1 Color: Silver (000).



## **Plastic ID Labels**

EPPID5 Plastic ID labels fits all Cam GoBoxes Case Pack: 1 Color: (000).

STOCK PRODUCTS & COLORS AVAILABLE IN OUR EUROPEAN

WAREHOUSE All CAM GOBOX ACCESSORIES



## CAM GOBOX<sup>®</sup> PROFESSIONAL GRADE INSULATED CARRIERS-TOP-LOADING PIZZA CARRIER



Available in four different heights that hold from two to eight pizzas.

Cam GoBox Pizza Top Loading Carrier 10 cm Tall

EPPZ35100 without Strap

UNIT WEIGHT: 0,68 kg CAPACITY\*: 2 pizzas

EXTERIOR: L 41 x W 41 x H 17,4 cm INTERIOR: L 35 x W 35 x H 10 cm

Case Pack: 1 Color: Black (110).





EPPZ35175 without Strap EPPZ35175BST with Black Strap EPPZ35175RST with Red Strap Cam GoBox Pizza Top Loading Carrier 17,5 cm Tall EXTERIOR: L 41 x W 41 x H 24,9 cm INTERIOR: L 35 x W 35 x H 17,5 cm UNIT WEIGHT: 0,82 kg / 0,89 kg with Strap CAPACITY\*: 4 pizzas Case Pack: 1 Carrier Color: Black (110).



EPPZ35265 without Strap EPPZ35265BST with Black Strap EPPZ35265BST with Red Strap Cam GoBox Pizza Top Loading Carrier 26,5 cm Tall EXTERIOR: L 41 x W 41 x H 33,9 cm INTERIOR: L 35 x W 35 x H 26,5 cm UNIT WEIGHT: 1 kg / 1,07 kg with Strap CAPACITY\*: 6 pizzas Case Pack: 1 Carrier Color: Black (110).



EPPZ35330 without Strap EPPZ35330BST with Black Strap EPPZ35330RST with Red Strap Cam GoBox Pizza Top Loading Carrier 33 cm Tall EXTERIOR: L 41 x W 41 x H 40,4 cm INTERIOR: L 35 x W 35 x H 33 cm UNIT WEIGHT: 1,23 kg / 1,3 kg with Strap CAPACITY\*: 8 pizzas Case Pack: 1 Carrier Color: Black (110).

# 4+ hours



\*With 33 x 33 x 4 cm Pizza Box.

STOCK PRODUCTS & COLORS AVAILABLE IN OUR EUROPEAN WAREHOUSE All CAM GOBOXES

## **CAM GOBOX® PROFESSIONAL GRADE INSULATED CARRIERS**-<u>BEVERAGE</u> CARRIER, CUP HOLDER AND EPP280 WITH STRAP



## **Beverage Carrier**



EPPBEVBKST with Black Strap EPPBEVRDST with Red Strap				
<b>EXTERIOR: L</b> 42 x <b>W</b> 33,5 x <b>H</b> 42 cm				
INTERIOR: L 35,8 x W 27,3 x H 36,7 cm				
UNIT WEIGHT: 1,02 kg				
CAPACITY: 35 L				
Case Pack: 1 Carrier Color: Black (110).				

## **EPP280** with Strap



EPP280BKST with Black Strap EPP280RDST with Red Strap
<b>EXTERIOR: L</b> 39 x <b>W</b> 33 x <b>H</b> 31,6 cm
INTERIOR: L 33 x W 27 x H 25,3 cm
UNIT WEIGHT: 0,8 kg
CAPACITY: 22,3 L
Case Pack: 1 Carrier Color: Black (110).

\_\_\_\_

## **Beverage Cup Holder**

Modular beverage holder for transporting hot or cold drinks with ease. Interlocking units connect to hold up to 15 drinks in an EPP180. Holds 350 to 750 mL hot or cold cups.



CODE	DESCRIPTION	CAPACITY
EPPBEVH1	single holder	3
EPPBEVH2	set of 2 holders	6
EPPBEVH5	set of 5 holders	15

NUMBER OF DRINKS NUMBER Of Holders GOBOX CODE 15 (single layer\*) EPP180 5 (single) 30 (double layer\*\*) 10 (double) EPP160 15 5 EPP140 15 5 EPP280 6 2 EPP260 6 2

\*Single layer only recommended for hot cups. Use with Beverage Plugs to prevent spilling during transport. \*\*Double layer possible only with 350 mL or smaller cups.

STOCK PRODUCTS & COLORS AVAILABLE

ALL CAM GOBOXES





## CAM GOBOX<sup>®</sup> PROFESSIONAL GRADE INSULATED CARRIERS-MULTIPURPOSE TOP LOADER



Designed to hold disposable dishware or 5 liter Gelato pans. EASY LO Interior w and unlo as well as Straight for stack

**EASY LOADING AND UNLOADING** Interior wall recesses make loading and unloading easy for both GN 1/1 as well as GN 1/2 Food Pans. Straight interior walls allow room for stacking pans inside carrier.

Cam GoBoxes inter-stack and also stack with major competitive brands.

Recessed handles ease carrying and storage.

A built-in label area keeps optional plastic menu tags in place for easy content identification or routing. StoreSafe® Labels can also be used with Cam GoBoxes.



EPP180X For Disposable Sealed Dishes and Gelato Pans 20,5 cm deep EXTERIOR: L 61 x W 43 x H 27 cm INTERIOR: L 54,8 x W 36,8 x H 20 cm UNIT WEIGHT: 1,18 kg VOLUME: 41 L Case Pack: 1 Color: Black (110).



EPP180XL For Disposable Sealed Dishes and Gelato Pans 25 cm deep EXTERIOR: L 61 x W 43 x H 32 cm INTERIOR: L 54,8 x W 36,8 x H 25 cm UNIT WEIGHT: 1,33 kg VOLUME: 50,5 L Case Pack: 1 Color: Black (110).



#### EPP180XLT

Sealed Dishes and Gelato Pans
x <b>W</b> 43 x <b>H</b> 39 cm
,8 x <b>W</b> 36,8 x <b>H</b> 32 cm
,45 kg
-
Color: Black (110).

#### STOCK PRODUCTS & COLORS AVAILABLE IN OUR EUROPEAN WAREHOUSE

ALL CAM GOBOXES



Gelato holds for 1 hour.

(\*\*

\*

## Disposable Dishes Holding Capacity



CAM GOBOXES	18 x 18 x 3 CM	19 x 20 x 6 CM	GN 1/1 FOOD PAN 10 CM DEEP
EPP180X	24	24	2
EPP180XL	30	42	3
EPP180XLT	42	48	4

## CAM GOBOX<sup>®</sup> PROFESSIONAL GRADE INSULATED CARRIERS

## **Four-Compartment Meal Delivery Box**

Designed to accommodate two complete meals (including hot item, cold item, bread or fruit, drink and cutlery), the 4-Compartment Cam GoBox is ideal for senior feeding, schools, hospitals and catering.

## **Two-Compartment Meal Delivery Box**

This 2-compartment box is ideal for delivering a single meal. Each compartment has its own lid to protect temperatures, whether hot or cold.



## **CAM GOBOX® PROFESSIONAL GRADE INSULATED CARRIERS**-THE TABLOTHERM CAM GOBOX MEAL DELIVERY SYSTEM



## CAM GOBOX® PROFESSIONAL GRADE INSULATED CARRIERS-

## THE TABLOTHERM CAM GOBOX MEAL DELIVERY SYSTEM

**Tablotherm Cam GoBox Only** 



ITENEPP EXTERIOR: L 37 x W 53 x H 11,8 cm Case Pack: 1 Color: Grey (107).



STOCK PRODUCTS & COLORS AVAILABLE IN OUR EUROPEAN WAREHOUSE All TABLOTHERM CAM GOBOX

## Tablotherm Cam GoBox with Accessories



ITENEPP1118 INCLUDED: 2 rectangular plates with covers, 2 round bowls with covers EXTERIOR: L 37 x W 53 x H 11,8 cm Case Pack: 1 Color: Grey (107).



ITENEPP21 INCLUDED: 1 round plate with cover, 2 round bowls with covers EXTERIOR: L 37 x W 53 x H 11,8 cm Case Pack: 1 Color: Grey (107).



#### ITENEPP23

INCLUDED: 1 two compartment plate with cover, 2 round bowls with covers EXTERIOR: L 37 x W 53 x H 11,8 cm Case Pack: 1 Color: Grey (107).



ITENEPP1118H INCLUDED: 2 rectangular plates with covers, 2 round insulated bowls with covers

EXTERIOR: L 37 x W 53 x H 11,8 cm Case Pack: 1 Color: Grey (107).



ITENEPP21H INCLUDED: 1 round plate with cover, 2 round insulated bowls with covers

EXTERIOR: L 37 x W 53 x H 11,8 cm Case Pack: 1 Color: Grey (107).



#### ITENEPP23H

**INCLUDED:** 1 two-compartment round plate with cover, 2 round insulated bowls with covers

EXTERIOR: L 37 x W 53 x H 11,8 cm Case Pack: 1 Color: Grey (107).



From the time the food is prepped to the moment it reaches the customer's doorstep, every second counts. Speed is important, but keeping the food fresh and out of the danger zone is imperative to every successful delivery, take-out and curbside pick-up operation. Cambro GoBags' high-density insulation keeps temperature in the safe zone during both holding and transport to the customer, whether it's picked up curbside or delivered to their door.

## CAMBRO® PIZZA <u>Delivery</u> gobags®

Guarantee a hot, crispy pizza delivery with a Pizza GoBag, protected by dense, high-quality insulation. With a Cambro Pizza Bag you can change your delivery game, with bag personal-ization available to maximize the value.

Standard Pizza GoBags are constructed with 600-denier polyester fabric
Premium Pizza GoBags are constructed with 900-denier nylon fabric, Made in USA





## **CAMBRO<sup>®</sup> GOBAGS<sup>®</sup>**— standard pizza bags





**GBP216** Carries two 40,6 cm or three 35,5 cm pizza boxes L 44,5 x W 44,5 x H 16,5 cm

**Case Pack:** 4 **Colors:** Black (110), Red (521).



Click here





GBP318

Carries three 45,7 cm or four 40,6 cm pizza boxes L 51 x W 51 x H 23 cm

Case Pack: 4 Colors: Black (110), Red (521).



 GBP518

 Carries five 45,7 cm or six or more 40,6 cm pizza boxes

 L 49,5 x W 49,5 x H 32 cm

 Case Pack: 4
 Color: Black (110).



#### GBP220

Carries two 51 cm or three 45,7 cm pizza boxes

L 55 x W 55 x H 16,5 cm Case Pack: 4 Colors: Black (110), Red (521).

STOCK PRODUCTS & COLORS AVAILABLE IN OUR EUROPEAN WAREHOUSE

GBP216, GBP318, GBP220: (110), (521) GBP518: (110)

## CAMBRO® CATERING AND DELIVERY BAGS

GoBags for delivery help protect the signature items your customers crave. Your recipes, your quality, and your brand are delivered to your customers safe and sound. Add a heat transfer design to your bag to promote your brand image to the customer.





## CAMBRO® GOBAGS® PROFESSIONAL GRADE INSULATED CARRIERS— TOP LOADING CATERING AND DELIVERY BAGS



- Thick, sturdy nylon fabric.
- Vinyl interior is easy to clean.
- High-density insulation keeps food hot or cold.
- Heavy-duty, sewn-in straps and ticket pouch.

## Find the best fit for your to-go containers.



 GBD101011

 Small folding delivery bag

 L 25,5 x W 25,5 x H 28 cm

 Case Pack: 4
 Color: Black (110).





GBD13913 Small delivery bag L 33 x W 23 x H 33 cm Case Pack: 4 Color: Black (110).



GBD151212 Medium delivery bag L 38 x W 30,5 x H 30,5 cm Case Pack: 4 Color: Black (110).







GBD211417 Large folding delivery bag holds GN 1/1 food pans L 53,5 x W 35,5 x H 43 cm Case Pack: 4 Color: Black (110).

STOCK PRODUCTS & COLORS AVAILABLE IN OUR EUROPEAN WAREHOUSE GBD101011, GBD121515, GBD211417: (110)



**GBD211414** Large delivery bag holds GN 1/1 food pans

L 53,5 x W 35,5 x H 35,5 cm Case Pack: 4 Color: Black (110).

Comes with structured bottom and divider panel.

## CAMBRO<sup>®</sup> GOBAGS<sup>®</sup> – BACKPACKS



## STAYSAFE® TAMPER EVIDENT LABELS

- Takes the worry out of delivery and offers peace of mind.
- Perforated labels break to indicate if tampering has occurred.
- Labels adhere to various takeout containers and leave no sticky residue.





26SSTELB6250

3,8 x 15,24 cm Case Pack: 6 rolls, 250 labels per roll. Label Color: White.



## INSULATED TOP LOADING CAMCARRIERS® TO TRANSPORT GASTRONORM FOOD PANS

- Top-loading food pan carriers hold, transport and serve a single fullsize pan of hot or cold food.
- Sturdy and durable, seamless polyethylene or polypropylene with thick foam insulation.
- · Molded-in handles on all four sides for easy carrying and handling.
- Use with divider bars to hold multiple fractional pans.
- · Pans are easy to remove using finger notches.
- · Carriers interlock and stack for transporting and storing.

UPCS Colors: Dark Brown (131), Coffee Beige (157), Speckled Grey (480), Black (110). 

MPC and MPCHL Colors: Navy Blue (186), Slate Blue (401), Coffee Beige (157), Dark Brown (131), Brick Red (402), Green (519), Black (110), Hot Red (158).

UPC Colors: Slate Blue (401), Dark Brown (131), Black (110), Granite Grey (191), Granite Green (192).

Camdolly<sup>®</sup> Colors: Coffee Beige (157), Dark Brown (131), Black (110), Slate Blue (401), Grey (180).

Divider Bar Colors: White (148), Clear (135).

See Food Pan Section for pricing and ordering information. . . . . . . . . . . . . . .

Note: Place food pans on rails. Pans should not be placed on the floor of a Camcarrier<sup>®</sup> cavity.

Note: Best results will be achieved by loading food pans between 82° to 88°C. Loading metal food pans over 121°C may result in damage to the carrier.





## Hot

UPC160	87°C	85°C	83°C	81°C	79°C
UPCS160	87°C	85°C	83°C	81°C	79°C
UPCSS160	87°C	85°C	83°C	81°C	79°C
	Starting Temperature	1 hr.	2 hrs.	3 hrs.	4 hrs.

0-	
I CO	
00	

Cold					
UPC160	0°C	1°C	2°C	2°C	2,5°C
UPCS160	0°C	1°C	2°C	2°C	2,5°C
UPCSS160	0°C	1°C	2°C	2°C	2,5°C
	Starting Temperature	1 hr.	2 hrs.	3 hrs.	4 hrs.

## **Camcarrier**<sup>®</sup>

C C E)

One-piece, seamless polyethylene construction, airtight removable gasket and sturdy plastic latches.



ODE	240MPC	
OMPARTMENT CAPACITY	$1~{ m GN}~1/2-10~{ m cm}$ deep pan	
XTERIOR DIMENSIONS W x D x H	42 x 35 x 19 cm	
ase Pack, 1 2/0MPC No Divider Bar		

Case Pack: 1 240MPC No Divider Bar.



Shown with dividers and fractional sized food pans.



## **S-Series**

Durable polypropylene construction, built in seal and wide, nylon latches. Contemporary appearance and superior holding performance at an economical price.

STOCK PRODUCTS & COLORS AVAILABLE IN OUR EUROPEAN WAREHOUSE UPCS180: (480)			4-11-1-1-1
CODE	UPCS140	UPCS160*	UPCS180
COMPARTMENT CAPACITY	$1~{ m GN}~1/1-10~{ m cm}$ deep pan	$1~{ m GN}~1/1-15~{ m cm}$ deep pan	$1~{ m GN}~1/1-20~{ m cm}$ deep pan
EXTERIOR DIM. W x D x H	64 x 43,5 x 22 cm	64 x 43,5 x 26 cm	64 x 43,5 x 30,5 cm
FITS CAMDOLLY®	CD160	CD160	CD160
Case Dock 1 *IIDCS160 Connet b	a wood with Comphiller		

**Case Pack:** 1 \*UPCS160 Cannot be used with Camchiller.

## Ultra Pan

One-piece, seamless polyethylene construction, airtight removable gasket and wide, nylon latches.

		JIII .	TIT
CODE	UPC140	UPC160	UPC180
COMPARTMENT CAPACITY	$1~{ m GN}~1/1-10~{ m cm}$ deep pan	1 GN 1/1 – 15 cm deep pan	$1~{ m GN}~1/1-20~{ m cm}$ deep pan
EXTERIOR DIM. W x D x H	63 x 44 x 21 cm	63 x 44 x 26 cm	63 x 44 x 30,5 cm
FITS CAMDOLLY	CD100H, CD1826HB, CD160	CD100H, CD1826HB, CD160	CD100H, CD1826HB, CD160
Case Pack: 1			

## **100 Series**

Store and stack food pans or place food directly in compartment. The 100MPCHL model has a hinged serving lid.







CODE	100MPC	100MPCHL	UPC100
COMPARTMENT CAPACITY	3 GN 1/1 – 6,5 cm deep pan or 2 GN 1/1 – 10 cm deep pans or 1 GN 1/1 – 15 or 20 cm deep pan	1 GN 1/1 — 20 cm deep pan	3 GN 1/1 – 6,5 cm deep pans or 2 GN 1/1 – 10 cm deep pans or 1 GN 1/1 – 15 cm or 20 cm deep pan
EXTERIOR DIM. INTERIOR DIM. W x D x H	68 x 45 x 38 cm 55 x 35 x 20,5 cm	68 x 45 x 39,5 cm 55 x 35 x 20,5 cm	68 x 46 x 40 cm 56,5 x 33 x 20,5 cm
BULK CAPACITY*	38 L	38 L	38 L
FITS CAMDOLLY	CD100H, CD1826MTC, CD100HB, CD1826MTCHB, CD100, CD2028	CD100, CD100H, CD100HB	CD100H, CD1826MTC, CD100HB, CD1826MTCHB, CD100, CD2028

**Case Pack:** 1 \*Without using food pans. 100MPC, 100MPCHL and UPC100 No Divider Bar.

## Accessories

CODE	DIMENSIONS	CASE Pack
Divider Bars	for Food Pans	
DIV12	32,38 cm length	3
DIV20	53,02	3
*N . I. C	100001000	







## CAMCHILLER®, THERMOBARRIER® AND CAMWARMER®



Camchiller	NSE 🞸 🗔 🕅 🚍	0,72°C	0,83°C	0,79°C	0,86°C	0,96°C
<ul> <li>An easy-to-use, cold food holding temperature tool.</li> </ul>		Starting	1 hr.	2 hrs.	3 hrs.	4 hrs.
• Extend cold holding time or enhance safe holding below 5°C when frequent access is required.		Temperature				
• Freeze first then use to pre-chill cabinet before loading.			3.5		J.	1
CODE	CP1220 (GN FULL SIZE)	<b>CP1210</b> (	GN HALF SIZE)		<b>CP814</b> (20 x 3	6 CAMCHILLER)
FITS INTO	UPCSS160, UPC300, 300MPC, 1318CC, 1318MTC, UPC400, UPC400SP, UPCS400, UPC600, UPC800, UPC800SP, UPC1200, UPC1600, CVC72, CVC724, all Combo Cart® Plus and CamKiosk®*	1318MT0 UPC400S UPC800S	300MPC, 13 C, UPC400, U SP, UPC600, L SP, UPCS140, ), CVC724*, ( (iosks*	PCS400, JPC800, UPCS160,	12189P, CVC CVC55, and	2186P, 12189CW, 724, CVC72, all CamKiosks*
DIMENSIONS L x W x H	53 x 33 x 3,8 cm	32,4 x 26	6,4 x 3,8 cm		35,56 x 20,3	2 x 3,8 cm
QUANTITY PER CAVITY	1 (*2 per cavity)	1 (*2 pei	r top wells)		1	
Case Pack: 1 Color: Cold Blue (159).						
<ul><li>ThermoBarrier</li><li>Use to minimize empty space and</li></ul>					STOCK PRODUCTS Available in our Warehouse	
food temperature loss within a partially loaded compartment.					<b>400DIV:</b> (180)	

CODE	UPC300DIV	300DIV	400DIV	1200DIV	1600DIV
FITS INTO	UPC300, 1318CC	300MPC, 1318MTC, UPC600	UPC400, UPC800, UPC400SP, UPCS400, UPC800SP	UPC1200, CVC72, CVC724	UPC1600, CamKiosk UPC1600SP
DIMENSIONS L x W x H	53 x 33 x 2,5 cm	53 x 33 x 2,5 cm	54 x 33 x 3,8 cm	53 x 33,5 x 3,5 cm	53 x 33,5 x 3,8 cm
COLOR	Charcoal Gray (615)	Coffee Beige (157)	Grey (180)	Dark Brown (131)	Slate Blue (401)
CASE PACK	1	1	1	2	2

#### Camwarmer

- Use for added insurance to keep hot foods hot during holding and transporting.
- Keep in cabinet with hot foods to extend holding time or enhance safe holding above 65°C when frequent access is required.





		U
1210PW	HP2632	Tv
UPC300, 300MPC, 1318CC, 1318MTC,UPC400, UPCS400, UPC600, UPC800	UPC300, 300MPC, 1318CC, 1318MTC, UPC400, UPCS400, UPC400SP, UPC600, UPC800, UPC800SP, UPCS140, UPCS160, UPCS180, CVC724, CVC72 and all CamKiosks	pe
34 x 27,5 x 4 cm	32,5 x 26,5 x 3 cm	A
Granite Grey (191)	Fire Red (444)	- v
		Н
	UPC300, 300MPC, 1318CC, 1318MTC,UPC400, UPCS400, UPC600, UPC800 34 x 27,5 x 4 cm	UPC300, 300MPC, 1318CC, 1318MTC, UPC400, UPCS400, UPC600, UPC800         UPC300, 300MPC, 1318CC, 1318MTC, UPC400, UPCS400, UPC400SP, UPC600, UPCS00, UPC800SP, UPCS140, UPCS160, UPCS180, CVC724, CVC72 and all CamKiosks           34 x 27,5 x 4 cm         32,5 x 26,5 x 3 cm



C400 with Camwarmer. vo Camwarmers recommended r cavity.

TOCK PRODUCTS & COLORS VAILABLE IN OUR EUROPEAN /AREHOUSE P2632: (444)

### **TEMPERATURE MAINTENANCE** – OPTIMIZE FOOD HOLDING PERFORMANCE

#### Camchiller<sup>®</sup> – GN 1/1 Size and GN 1/2 Size

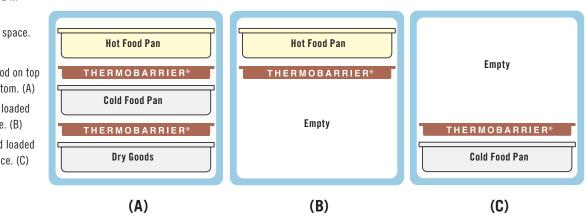
- Use to:
  - Pre-chill cabinet cavity.
  - Hold package food in food pan wells. (Half Size Only)
  - Maximize cold food holding.
  - Minimize open cavity space.
- Easy to use:
  - 1. Freeze 8 hours.
  - 2. Slide one or two on top rails and pre-chill cavity 15-20 minutes.
  - 3. Load in pans of pre-chilled food below Camchiller. (A)
  - 4. Move pans and Camchiller down as food is removed. (B)

#### ThermoBarrier® - GN 1/1 Size

- Use to:
  - Hold hot and cold food in same cabinet cavity.
  - Minimize open cavity space.
- Easy to use:
  - 1. Slide between hot food on top and cold food on bottom. (A)
  - 2. Slide under hot food loaded in upper cavity space. (B)
  - 3. Slide above cold food loaded into lower cavity space. (C)

## **COLD HOLDING**

CAMCHILLER®	Empty
Cold Food Pan	CAMCHILLER®
Cold Food Pan	Cold Food Pan
Cold Food Pan	Cold Food Pan
(A)	(B)



#### Camwarmer® – GN 1/2 Size

- Use to:
  - Pre-heat cabinet cavity.
  - Maximize hot food holding.
  - Minimize open cavity space.
- Easy to use:
  - 1. Heat in 180°C oven for 45 minutes.
  - 2. Slide two Camwarmers on bottom rails and pre-heat cavity 15-20 minutes. (or place on high heat food pan lid or sheet pan)
  - 3. Load in pans of pre-heated food above Camwarmers. (A)
  - 4. Move pans and Camwarmers up as food is removed. (B)

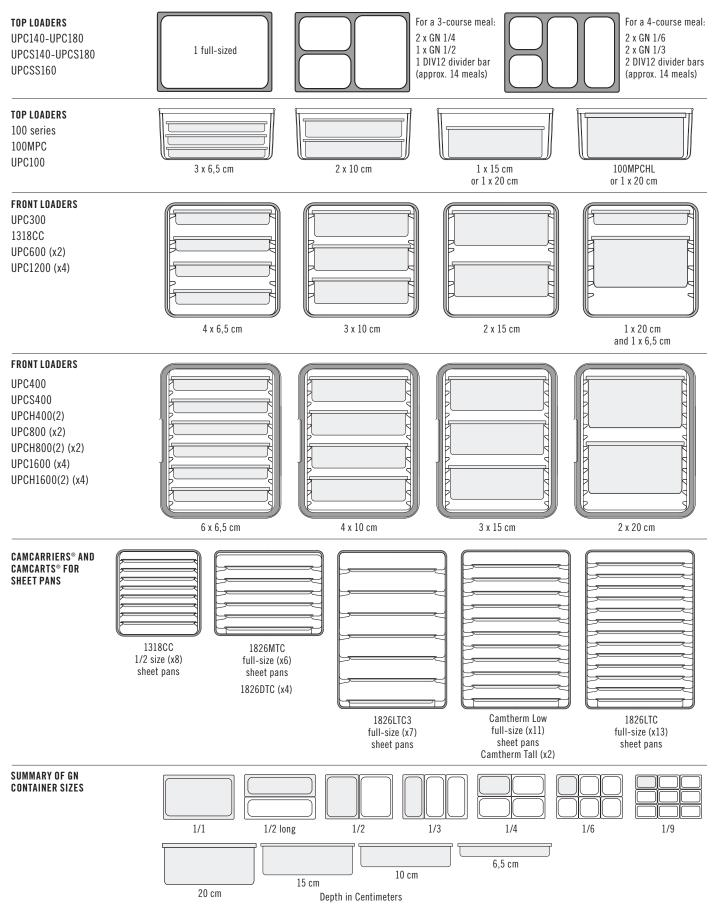
## **HOT HOLDING**

Hot Food Pan	Hot Food Pan
Hot Food Pan	Hot Food Pan
Hot Food Pan	CAMWARMER®
	Empty
(A)	(B)

## HOT AND COLD HOLDING

## **TRANSPORTER CAPACITY GUIDE**

#### Loading Examples for Cambro® Insulated Transporters



## **INSULATED FRONT LOADING UPC300 TO TRANSPORT GASTRONORM FOOD PANS**

- Holds GN 1/1, GN 1/2 and GN 1/3 pans.
- One-piece seamless construction for great durability.
- Thick polyurethane insulation safely keeps cold food below 4°C, hot food above  $64^{\circ}C$  for 4 + hours.
- Fully removable, door.
- Labeling area on door for adhering ID or routing labels.
- Light weight.

Colors: Black (110), Dark Brown (131), Hot Red (158), Navy Blue (186), Slate Blue (401), Charcoal Gray (615). UPC300 is covered by US Patent D786,607 S.

¢ ⊉∎ (NSE.) 100



#### **STOCK PRODUCTS & COLORS AVAILABLE IN OUR EUROPEAN** WAREHOUSE

UPC300: (401), (110) CP3253: (443), HP3253: (444) CD300: (401)





CODE	UPC300
EXTERIOR DIM. W x D x H	43,2 x 65,4 x 56,8 cm
INTERIOR DIM. W* x D x H	33,7 x 53,3 x 35,5 cm
UNIT WEIGHT	10,5 kg
Case Deek 1 *Deil to Deil	

Case Pack: 1 \*Rail to Rail.

Hot	87,8°C	85,6°C	84,5°C	82,8°C	81,7°C
	Starting Temp.	1 hr.	2 hrs.	3 hrs.	4 hrs.
Cold	1,05°C	1,2°C	1,5°C	1,8°C	2,1°C

## Optional

Recommended labeling with: 23SLINB250 5 x 7,6 cm StoreSafe® Labels.

Accessories	$\bigcirc$				
CODE	1210PW	HP3253	UPC300DIV	CP3253	CD300*
DESCRIPTION	Camwarmer®	Camwarmer	ThermoBarrier®	Camchiller®	Camdolly®
EXTERIOR DIM. (CM)	34,9 x 27,6 x 4	53 x 32,5 x 3	53 x 33 x 2,5	53 x 32,5 x 3	49 x 65 x 26,5
INTERIOR DIM. (CM)	_		_	_	43 x 59
COLOR	Granite Grey (191)	Fire Red (444)	Charcoal Gray (615)	Glacier Blue (443)	
Cace Back, 1 *Also avail		See Comdelly contion	A Comdelly Colore, Slate Plue (A)	1) Coffoo Poigo (157) Dorl	(Prown (121) Pleak (110)

Case Pack: 1

\*Also available CD300H and CD300HB. See Camdolly section. 🗚 Camdolly Colors: Slate Blue (401), Coffee Beige (157), Dark Brown (131), Black (110).



### INSULATED FRONT LOADING UPC400 TO TRANSPORT GASTRONORM FOOD PANS

- Durable and dependable front-loading food pan carriers.
- Hold multiple pans of hot or cold food at safe temperatures for hours.
- Seamless polyethylene with thick foam insulation.
- Airtight removable gasket provides a secure seal.

**Colors:** Navy Blue (186), Slate Blue (401), Coffee Beige (157), Dark Brown (131), Black (110), Granite Grey (191), Granite Green (192), Granite Sand (194).

**Note:** Place food pans on rails. Pans should not be placed on the floor of a Camcarrier® cavity. Please use specified

food pan sizes. See Food Pan section for pricing and

ordering information.

**Note:** Best results will be achieved by loading food pans between 82° to 88°C. Loading metal food pans over 121°C may result in damage to the carrier or cart.

UPC400 is covered by US Patent D 392,158.

Venting plug is covered by US Patent D 553,717 S.





Number of

#### HOLDING CAPACITY:

Pan Depth	GN 1/1 pans
6,5 cm	6
10	4
15	3
20	2

Also holds GN 1/2 and 1/3 size pans.

STOCK PRODUCTS & COLORS AVAILABLE IN OUR EUROPEAN WAREHOUSE

UPC400, CD400: (401), (110) 400DIV: (180) CP3253: (443) HP3253: (444)



Unbreakable, ergonomic, molded-in handles

ERGONOMIC DESIGN

**PRESSURE AND HUMIDITY CONTROL** Pop-up vent.

**REMOVABLE GASKET** Provides an airtight seal.





**TEMPERATURE RETENTION** Polyurethane insulation keeps hot food hot and cold food cold.



QUICK ACCESS Single, 23 cm nylon latch for quick and secure opening and closing.

Hot	87.8°C	85.6°C	84.5°C	82.8°C	81.7°C	CODE	UPC400 (UPC400SP**)
			01,00	02,0 0		EXTERIOR DIM. W x D x H	42,5 x 62 x 62 cm
	Starting Temp.	1 hr.	2 hrs.	3 hrs.	4 hrs.	INTERIOR DIM. W* x D x H	34 x 53,5 x 49 cm
						UNIT WEIGHT	14,3 kg (16,33 kg)
Cold	1,05°C	1,2°C	1,5°C	1,8°C	2,1°C	Case Pack: 1 *Rail to Rail. **Security Package (SP) M	odel.

#### **Optional Accessories**

						the second
CODE	1210PW	HP3253	400DIV	CP3253	CD400	400STP
DESCRIPTION	Camwarmer®	Camwarmer	ThermoBarrier®	Camchiller®	Camdolly®	Strap
EXTERIOR DIM. (CM)	34,9 x 27,6 x 4	53 x 32,5 x 3	54 x 33 x 3,8	53 x 32,5 x 3	71 x 53 x 23	381 cm long
INTERIOR DIM. (CM)	_	_	_	_	63,5 x 46	_
COLOR	Granite Grey (191)	Fire Red (444)	Grey (180)	Glacier Blue (443)	<b>A</b>	Beige (000)

Case Pack: 1 ACD400 Colors: Coffee Beige (157), Dark Brown (131), Black (110), Slate Blue (401).

## UPCS400 ULTRA PAN CARRIER<sup>®</sup> S-SERIES TO <u>TRANSP</u>ORT GASTRONORM FOOD PANS

- Ultra dependable, ultra durable front-loading pan carrier.
- Holds multiple pans of hot or cold food for hours.
- Durable polyethylene shell and thick, polyurethane foam insulation.

Colors: Slate Blue (401), Speckled Grey (480), Dark Brown (131). Note: Best results will be achieved by loading food pans between 82° to 88°C. Loading metal food pans over 121°C may result in damage to the carrier or cart.

#### HOLDING CAPACITY:

Pan Depth	Number of GN 1/1 pans			
6,5 cm	6			
10	4			
15	3			
20	2			

Also holds GN 1/2 and 1/3 size pans.



Stacks with both UPCS400. Fits on CD400 Camdolly, or optional casters may be added for smooth ground transport.

**STOCK PRODUCTS & COLORS** 

#### **AVAILABLE IN OUR EUROPEAN** EASY CONTENT AND ROUTING LABELING WAREHOUSE Menu clip reduces need to open door. UPCS400: (480), (401), CD400: (401), (110) 400DIV: (180), CP3253: (443), HP3253: (444) ERGONOMIC DESIGN Unbreakable, ergonomic, molded-in handles for comfortable two-person carrying. **idding** CONVENIENT Steamed Rice Integrated pan-staging area eases service (not for use during transport). 11/28 QUICK ACCESS Single, 23 cm nylon latch for quick and EASY TO CLEAN secure opening and closing. Door removes for easy cleaning. TEMPERATURE RETENTION Polyurethane insulation keeps hot food hot and cold food cold. **PRESSURE CONTROL BUILT-IN SEAL** Built-in vent equalizes pressure and Built-in seal eliminates need for removable gasket. releases steam.

Hot	87.8°C	85.6°C	84.5°C	82.8°C	81.7°C	CODE	UPCS400
						EXTERIOR DIM. W x D x H	63,5 x 46 x 63 cm
	Starting Temp.	1 hr.	2 hrs.	3 hrs.	4 hrs.	INTERIOR DIM. W x D x H	53,5 x 33,5 x 48,6 cm
						UNIT WEIGHT	21,1 kg
Cold	1,05°C	1,2°C	1,5°C	1,8°C	2,1°C	Case Pack: 1	

#### **Optional Accessories**

	0					- A		20-1
CODE	UPCS400CK	1210PW	HP3253	400DIV	CP1220	CP3253	CD400	400STP
DESCRIPTION	Caster Kit*	Camwarmer®	Camwarmer	ThermoBarrier®	Camchiller®	Camchiller	Camdolly®	Strap
EXTERIOR DIM. (CM)	ø 12,7	34,9 x 27,6 x 4	53 x 32,5 x 3	54 x 33 x 3,8	53 x 33 x 3,8	53 x 32,5 x 3	71 x 53 x 23	381 cm long
INTERIOR DIM. (CM)	_	_			_		63,5 x 46	
COLOR	_	Granite Grey (191)	Fire Red (444)	Grey (180)	Cold Blue (159)	Glacier Blue (443)		Beige (000)

Case Pack: 1 \* Optional Caster Kit for UPCS400: 2 fixed, 2 swivel, 1 w/ brake. ACD400 Colors: Coffee Beige (157), Dark Brown (131), Black (110), Slate Blue (401).

## ULTRA CAMCARTS° TO TRANSPORT GASTRONORM FOOD PANS

- Double-compartment, high-capacity carts hold and transport hot or cold food.
- Tough, polyethylene shell and thick foam insulation throughout cabinet and between compartments.
- Airtight removable gaskets maintain safe food temperatures for hours.
- Easy to maintain and won't dent, crack, rust, chip or break.
- Durable nylon door latches open easily and close securely.
- Full-swing doors open to the side of the cart for easy loading and unloading.
- Molded-in handles ensure easy maneuvering.
- Molded-in bumpers minimize damage to walls, furniture and other equipment.


**Colors:** Navy Blue (186), Slate Blue (401), Coffee Beige (157), Dark Brown (131), Brick Red (402), Green (519), Black (110), Hot Red (158), Granite Grey (191), Granite Green (192), Granite Sand (194).

**Note:** Place food pans on rails. Pans should not be placed on the floor of a Camcart cavity. Please use specified food pan sizes.

**Note:** Best results will be achieved by loading food pans between 82° to 88°C. Loading metal food pans over 121°C may result in damage to the carrier or cart.

Venting plug is covered by US Patent D 553,717 S.





Polyurethane insulation keeps hot food hot and cold food cold.





Shown with optional HD casters.

#### Security Package (SP)

Specially designed for operations where safety and security are a top priority.

- Tamper resistant fasteners.
- Non-removable doors.
- Lockable hasp on each door (padlocks not included).
- Heavy duty (HD) casters with chassis plates mounted with tamper resistant bolts.



1100000

UPC1600

0.6°C

Starting

Temperature

00 000

01 200

1,0°C

1 hr.

Marine rail is designed for use
during service, not transport.

TOTAL CART Holding Capacity	UPC600	UPC800	UPC1200	UPC1600
Full Size Food Pans				
6,5 cm deep	8 pans	12 pans	16 pans	24 pans
10 cm deep	6 pans	8 pans	12 pans	16 pans
15 cm deep	4 pans	6 pans	8 pans	12 pans
20 cm deep	2 pans + 2 each 10 cm pans	4 pans	4 pans	8 pans
Camtray®*				
3253	12 trays	24 trays	24 trays	48 trays
2632	24 trays	48 trays	_	_
2025	—	_	12 trays	24 trays

UPC600	86,8°C	84,3°C	82,5°C	80,8°C	79,3°C
UPC800	87,7°C	85,5°C	84,2°C	82,9°C	81,7°C
UPC1200	85,6°C	82,1°C	80,1°C	78,3°C	77,2°C
UPC1600	87,1°C	85,9°C	85,1°C	84,3°C	83,7°C
6	-				
	Starting Temperature	1 hr.	2 hrs.	3 hrs.	4 hrs.
Cold					
UPC600	0,6°C	1,1°C	1,4°C	1,8°C	2,1°C
UPC800	0,3°C	0,8°C	0,9°C	1,2°C	1,4°C
UPC1200	0,5°C	0,9°C	1,1°C	1,3°C	1,4°C

1,2°C

2 hrs.

00 500

00 000

1,5°C

3 hrs.

70 200

1,5°C

4 hrs.

See Food Pan and Camtray Section for ordering information.

\*Based on 3,8 cm spacing between trays.



### UPC600

CODE	UPC600
DESCRIPTION	Base model
EXTERIOR DIM. W x D x H	52 x 69 x 114,5 cm
COMPARTMENT DIM.	34 x 54 x 35,5 cm
Case Pack: 1 Casters: 12.7 cm. 2 fix	ed. 2 swivel, 1 with brake.



### UPC800

CODE	UPC800	UPC800SP
DESCRIPTION	Base model	Security package
EXTERIOR DIM. W x D x H	52 x 69 x 137 cm	52 x 69 x 137 cm
COMPARTMENT DIM.	33 x 54,5 x 48,5 cm	33 x 54,5 x 48,5 cm
Case Pack: 1 Casters: 15,	2 cm, 2 fixed, 2 swivel, 1 wit	h brake.

**Heavy Duty (HD) Casters:** 15,2 x 3,8 cm, 2 fixed, 2 swivel with brake casters.



#### UPC1200

CODE	UPC1200
DESCRIPTION	Base model
EXTERIOR DIM. W x D x H	72,5 x 82 x 116 cm
COMPARTMENT DIM.	54 x 66,5 x 34,5 cm
Case Pack: 1 Casters: 15,2 cm,	2 fixed, 2 swivel, 1 with brake.



 STOCK PRODUCTS & COLORS

 AVAILABLE IN OUR EUROPEAN WAREHOUSE

 UPC600: (401), (110), UPC800: (401), (192), (194), (110), UPC1200: (401)

 UPC1600: (401), (194), (110), 400DIV: (180), CP3253: (443), HP3253: (444)



#### UPC1600

CODE	UPC1600	UPC1600HD	UPC1600SP*	UPCGL1600SP*
DESCRIPTION	Base model	Base model with HD casters	Security package	Security package, gasketless
EXTERIOR DIM. W x D x H	71,5 x 82 x 135 cm	73 x 84,7 x 138,4 cm	71,5 x 82 x 135 cm	71,5 x 82 x 135 cm
COMPARTMENT DIM.	53,5 x 66,5 x 53,5 cm	53,5 x 66,5 x 53,5 cm	53,5 x 66,5 x 53,5 cm	53,5 x 66,5 x 53,5 cm

**Case Pack:** 1 **Casters:** 15,2 cm, 2 fixed, 2 swivel, 1 with brake. **Heavy Duty (HD) Casters:** 15,2 x 5,08 cm 2 fixed, 2 swivel with brake casters. \*Security Package (SP) have lock-in hinge pins and latches and wheels are attached with tamper resistant screws.

#### **Optional Accessories**

							$\bigcirc$
CODE	300DIV	400DIV	1200DIV	1600DIV	CP3253	HP3253	1210PW
DESCRIPTION	ThermoBarrier®	ThermoBarrier	ThermoBarrier	ThermoBarrier	Camchiller®	Camwarmer®	Camwarmer
DIMENSIONS (CM)	53 x 33 x 2,5	54 x 33 x 2,5	53 x 33,5 x 3,5	53 x 33,5 x 3,8	53 x 32,5 x 3	53 x 32,5 x 3	34 x 27,5 x 4
FITS	UPC600	UPC800, UPC800SP	UPC1200	UPC1600	UPC600, UPC800, UPC800SP, UPC1200, UPC1600, UPC1600SP	UPC600, UPC800 UPC800SP	UPC600, UPC800 UPC800SP
COLOR	Coffee Beige (157)	Grey (180)	Dark Brown (131)	Slate Blue (401)	Glacier Blue (443)	Fire Red (444)	Granite Grey (191)



# INSULATED FOOD SERVERS CANCARTS® Reimagined



For Trays and Sheet Pans

> **1826DTC** L 54,6 x W 84,5 x H 162 cm

1.1

12

> **1826DBC** L 54,6 x W 84,5 x H 162 cm

## IMPROVED ERGONOMICS with two molded-in vertical

handles for easy maneuvering

**ROBUST** Stainless Steel Hinges

MORE

## CAMCARRIERS® & CAMCARTS®



#### Camcarriers

- Holds 32,5 x 53 cm trays, sheet pans and GN food pans.
- One piece seamless construction with molded-in handles.

**Colors:** Black (110), Slate Blue (401), Coffee Beige (157), Dark Brown (131), Navy Blue (186), Charcoal Gray (615). 1318CC also available in Hot Red (158).

**Note:** Cool metal sheet pans to 121°C before placing onto tray supports.

Venting plug is covered by U.S. Patent D 553,717S.



#### **Combo Carrier**

#### 1318CC

Holds half-size sheet pans, trays and a variety of food pan sizes. Safely keeps cold food below 4°C, hot food above 63°C for 4+ hours. Interstacks with UPC300, 300MPC, 1318MTC

**EXTERNAL DIM.** W x D x H\*: 43,2 x 65,4 x 56,8 cm

INTERIOR DIM. W x D x H:

33,7 x 53,3 x 35,5 cm

FITS CAMDOLLY: CD300, CD300H, CD300HB

Case Pack: 1 \*With Handle.





#### Camcarrier

1826MTC Holds up to 6 each 46 x 66 cm sheet pans. Six tray supports on 5,4 cm centers

**EXTERNAL DIM.** W x D x H\*: 55 x 74,5 x 57 cm

INTERIOR DIM. W x D x H:

46,7 x 66,4 x 35,9 cm FITS CAMDOLLY:

CD1826MTC, CD1826MTCHB

Case Pack: 1 \*With Handle.





1826HAR Lifting harness DIMENSION: 360,68 cm long Color: Beige (000).

#### Camcarts

- Holds 46 x 66 cm trays, sheet pans and food boxes.
- Includes removable cutting board on top.
- Security Package (SP)\* features tamper-resistant hardware to protect both cart and contents. Includes chassis plates with 15,2 x 3,8 cm HD Casters.

**Colors:** Slate Blue (401), Coffee Beige (157), Dark Brown (131), Navy Blue (186), Charcoal Gray (615).

Standard Casters: 15,2 x 3,2 cm, 2 fixed, 2 swivel, 1 with brake. Heavy Duty (HD) Casters: 15,2 x 5 cm, 2 fixed, 2 swivel, no brake.

**Note:** Cool metal sheet pans to 121°C before placing onto tray supports.

Venting plug is covered by U.S. Patent D 553,717S.



#### Camcart for Food Storage Boxes

#### 1826LBC / 1826LBCSP\*

Holds 46 x 66 cm Food Storage Boxes. Capacity: 13 supports on 4,45 cm centers

**EXTERNAL DIM.** W x D x H: 55 x 81,5 x 95,5 cm

**INTERIOR DIM.** W x D x H: 46 x 66,4 x 65,7 cm

**Case Pack:** 1





#### Camcart for Trays and Sheet Pans

#### <u>1826LTC / 1826LTCSP\*</u>

Holds up to 13 each 46 x 66 cm trays or sheet pans. Thirteen tray supports on 4,45 cm centers

**EXTERNAL DIM.** W x D x H: 55 x 81,5 x 95,5 cm

**INTERIOR DIM.** W x D x H: 46 x 66,4 x 65,7 cm

Case Pack: 1





## Camcart for Trays and Sheet Pans

#### 1826LTC3

Holds up to 7 each 46 x 66 cm trays or sheet pans. Seven tray supports on 9,5 cm centers for 7,62 cm clearance between trays

**EXTERNAL DIM.** W x D x H: 55 x 81,5 x 95,5 cm

**INTERIOR DIM.** W x D x H: 46 x 66,4 x 65,7 cm

Case Pack: 1



## ULTRA PAN CARRIER® AND ULTRA CAMCART® H-SERIES

- Designed for both electric hot holding and non-electric transport.
- Gentle, 65° to 74°C non-radiant heat will not cook food and maintains food moisture.
- Holds a wide variety of foods such as pasta, bone-in fried chicken, and double-crusted pies.
- One hour preheat time from room temperature and three minute recovery.
- Energy consumption is substantially less than comparable metal cabinets.
- Will not rust or dent like metal cabinets, is more economical, and is easy to maneuver.
- All UPCH models have been tested to maintain safe, hot food temperatures, for up to 4 hours when unplugged.
- Models with only the top heated door offer unique versatility with an electric hot holding cabinet on top and passive hot or cold food holding on the bottom.
- Heated door kits also sold separately to retrofit UPC400, UPC800 and UPC1600.

**Colors:** Granite Gray (191), Black (110), Granite Green (192), Slate Blue (401), Dark Brown (131).

**Casters:** 15,2 cm 2 fixed, 2 swivel, 1 with brake.







#### Power On and Heat On Indicators

Communicate the Power and Heating status of the UPCH1600 unit. Know instantly when the compartment has reached target temperature.




#### Vents

Consistent heating throughout the compartment is generated by vents that constantly circulate heat from front to back.



#### **Tough Exterior**

All UPCH units are made of tough, polyethylene with polyurethane foam insulation to keep heat in while keeping the exterior cool to the touch. Will not crack, dent, chip, rust or break.



#### Insulation

Foamed-in place polyurethane foam insulation will hold temperature above 64°C for up to 4 hours when used unplugged.

### ULTRA PAN CARRIER<sup>®</sup> AND <u>ULTRA C</u>AMCART<sup>®</sup> H-SERIES

#### Marine rail is designed for use during service, not transport.



MODEL	UPCH4002	UPCH8002	UPCH16002	
Electrical Specifications				
REQUIRED VOLTAGE	200-230 VAC	200 - 230  VAC	200 - 230  VAC	
MAXIMUM AMP.	1,2a	1,2a	2,3a	
WATTS	265w	265w	506w	
HERTZ	50/60	50/60	50/60	
PLUG TYPE	Euro plug, CEE7	Euro plug, CEE7	CEE7/7 to C15RA	
POWER CORD LENGTH	2,7 m	2,7 m	2,7 m	

Hot Holding When Unplugged									
	85°C	82,8°C	81,7°C	3°08	78,9°C				
•	-								
	Starting Temperature	1 hr.	2 hrs.	3 hrs.	4 hrs.				

HOT HOLDING	65°-74°C
WARM UP TIME (from ambient to temperature)	1 hour
RECOVERY TIME* (time to recover to temperature after door is held open for 30 seconds)	3 minutes
TRANSPORT TIME* (after reaching temperature, amount of time unit can be held passively/ unplugged until contents reach 65°C.)	4 hours+
*Based on test with 6 each, 15,24 cm deep H-pans with GripLids® filled w	vith

approx 14,2 L of 87,7°C water. (Temperatures are of the water not the air in the cart).

#### **Capacity Guide**

UPCH4002 UPCH8002 (x2) UPCH16002 (x4)

	6 x 6,5 cm	4 x 10 cm	J x 15 cm	2 x 20 cm
lide				

#### **Food Pan Portion Guide**

GN 1/1 Food Pan	1/1 Food Pan			
DEPTH	20 cm	15 cm	10 cm	6,5 cm
SERVING PORTIONS PER PAN (1 CUP)	80	60	40	30

## ULTRA PAN CARRIER® AND ULTRA CAMCARTS® H-SERIES

- Enables HACCP compliance by maintaining safe, hot food temperatures.
- UPCH400(2) models stack for storage or transporting on a Camdolly<sup>®</sup> with securing strap.

**Colors:** Granite Grey (191), Granite Green (192), Slate Blue (401), Black (110), Dark Brown (131).

**CD400 Colors:** Coffee Beige (157), Dark Brown (131), Black (110), Slate Blue (401), Grey (180). **Casters:** 15,2 cm 2 fixed, 2 swivel, 1 with brake. Note: If using metal food pans, cool to 120°C before placing onto rails. Note: Place food pans on rails. Pans should not be placed on the floor of a Camcart cavity. Please use specified

food pan sizes. Vent Cap Patent Pending.



#### Security Package (SP)

Specially designed for operations where safety and security are a top priority.

- Tamper-resistant fasteners.
- Non-removable doors.
- Lockable hasp on each door (padlocks not included).
- Heavy duty (HD) casters with chassis plates mounted with tamper-resistant bolts.

CODE	DESCRIPTION	EXTERIOR DIMENSIONS W x D x H	COMPARTMENT DIMENSIONS W x D x H
UPCH1600SP	110V, Both doors heated	73 x 84,7 x 138,4 cm	53,5 x 66,5 x 53,5 cm
UPCH16002SP	220V, Both doors heated	73 x 84,7 x 138,4	53,5 x 66,5 x 53,5

#### STOCK PRODUCTS & COLORS AVAILABLE IN OUR EUROPEAN WAREHOUSE

UPCH4002, UPCH4002UK, UPCH8002, UPCH8002UK, UPCH78002, UPCH16002, UPCH16002UK, CD400: (401), (110)

CODE	DESCRIPTION	EXTERIOR DIMENSIONS W x D x H	COMPARTMENT DIMENSIONS W x D x H
1-Compartment Ultra Pan Carriers 110V			
UPCH400	No casters	46 x 67 x 63 cm	33,5 x 53,3 x 48,6 cm
UPCHW400	With casters	46 x 67 x 79,4	33,5 x 53,3 x 48,6
220V			
UPCH4002	No casters	46 x 67 x 63	33,5 x 53,3 x 48,6
UPCH4002UK	UK plug, no casters	46 x 67 x 63	33,5 x 53,3 x 48,6
UPCHW4002	With casters	46 x 67 x 79,4	33,5 x 53,3 x 48,6
2-Compartment Ultra Camcarts 110V			
UPCH800	Both doors heated	52 x 69 x 137,2	33 x 54,5 x 48,5
UPCHT800	Top door heated only	52 x 69 x 137,2	33 x 54,5 x 48,5
UPCH1600	Both doors heated	73 x 84,7 x 137,5	53,5 x 66,5 x 53,5
UPCH1600HD	Both doors heated, HD casters	73 x 84,7 x 138,4	53,5 x 66,5 x 53,5
UPCHT1600	Top door heated only	73 x 84,7 x 137,5	53,5 x 66,5 x 53,5
UPCHT1600HD	Top door heated only, HD casters	73 x 84,7 x 138,4	53,5 x 66,5 x 53,5
220V			
UPCH8002	Both doors heated	52 x 69 x 137,2	33 x 54,5 x 48,5
UPCH8002UK	UK plug, both doors heated	52 x 69 x 137,2	33 x 54,5 x 48,5
UPCHT8002	Top door heated only	52 x 69 x 137,2	33 x 54,5 x 48,5
UPCH16002	Both doors heated	73 x 84,7 x 137,5	53,5 x 66,5 x 53,5
UPCH16002UK	UK plug, both doors heated	73 x 84,7 x 137,5	53,5 x 66,5 x 53,5
UPCH16002HD	Both doors heated, HD casters	73 x 84,7 x 138,4	53,5 x 66,5 x 53,5
UPCHT16002	Top door heated only	73 x 84,7 x 137,5	53,5 x 66,5 x 53,5
UPCHT16002HD	Top door heated only, HD casters	73 x 84,7 x 138,4	53,5 x 66,5 x 53,5
Accessories			
CD400	Camdolly®	53 x 70 x 23	_
400STP	Strap, 4 m long		_

UPCH Case Pack: 1 Also Available: Top and Bottom Replacement/Retrofit Doors for 110V and 220V (non-interchangeable). Standard Casters: 15,2 x 3,2 cm - 2 fixed, 2 swivel, 1 with brake. Heavy Duty (HD) Casters: 15,2 x 5 cm - 2 fixed, 2 swivel with brake.



**Plug In to the Future of HOT and COLD** 

## THE PRO CART ULTRA® CARRIERS New!



## **Energy EFFICIENT**

Hot & Cold Food **IN A SINGLE CART** 

**Interchangeable MODULES** 





(NSF.

## The PRO CART ULTRA PAN CARRIERS

## TOTAL Capacity



## ELECTRIC HOT

PCU800

8, 10 cm deep GN Food Pans

Adjustable temperature from 21,1° to 85°C, heat up to 73,9°C in 15 min. Recovery Time: Average 20 sec.





Adjustable temperature from 0,3° to 21,1°C without a compressor. Recovery Time: PCU1000 / Average 23 sec. PCU2000 / Average 30 sec.

MORE INFC

(Recovery time based on ambient temp. of 23,33°C) Empty Compartments

#### **PCU1000** 10, 10 cm deep GN Food Pans

PCU2000 20, 10 cm deep GN Food Pans



## The PRO CART ULTRA® PAN CARRIERS



#### Г **GN FOOD PANS** 6,5 cm 10 cm 15 cm 20 cm 12 14 28 8 10 20 6 6 12 4 4 8 **GN 1/1** 24 28 16 20 12 12 8 8 **GN 1/2** 36 12 12 36 24 24 18 18 GN 1/3 PCU800 PCU1000 PCU2000

FOOD PAN DEPTHS

EXTERIOR DIMENSIONS PRODUCT WxDxH CODE DESCRIPTION WEIGHT PCU800 PCU800HH 2 active hot compartments 46,24 kg. 1 active hot compartment (top), PCU800HC 55,63 x 86,36 x 150,1 cm 50,21 1 active cold compartment (bottom) PCU800CC 54.18 2 active cold compartments PCU1000 PCU1000HH 65.1 2 active hot compartments 1 active hot compartment (top), PCU1000HC 55.88 x 86.36 x 170.18 cm 69.06 1 active cold compartment (bottom) PCU1000CC 2 active cold compartments 73,03 PCU2000 PCU2000HH 2 active hot compartments 86,16 1 active hot compartment (top), PCU2000HC 76,20 x 96,52 x 172,72cm 90,12 1 active cold compartment (bottom) PCU2000CC 94,1 2 active cold compartments Modules\* PCMCX Cold Module 9.42 РСМНХ Hot Module 5,44 Case Pack: 1 Color: Charcoal Gray (615). Other configurations and Security Package available. Tow Hitch Package Available for PCU2000 Only. (T) F \*220V Models - Add your country code to any part number: (NSF.) 3 CAN 7 SA 4 EU 8 JAPAN Excluding

#### Click here for **220V** models

**Holding Capacity** 

UK 9 CHINA 5 6 AU



## **PRO CART ULTRA®** – ELECTRIC & NON-ELECTRIC INSULATED HOLDING & TRANSPORT CABINETS

The Pro Cart Ultra is the ultimate food transport cart that can hold all your hot and cold menu items in the same cart, at the same time without a compressor!

- Hold and transport hot and cold foods in a single cart.
- Maintains food quality and moisture.
- Keep food safe while unplugged 4 hours.
- Change hot to cold or cold to hot with a simple hardware change.
- Universal rails fit food pans, sheet pans and more.

**Color:** Charcoal Gray (615). Multiple International Certifications available.





Hot, cold and passive modules are also sold separately to quickly outfit the cart to suit your menu.

#### **Temperature Retention of Passive and Unplugged Electric Models**

Hot — temperature loss averaging 1,5°C/hour.					<b>Cold</b> — temperature gain averaging 0,4°C/hour.		
87,8°C	85,6°C	84,5°C	82,8°C	81,7°C	0,33°C 0,78°C 0,94°C 1,2°C 1	,4°C	
Starting Temp	1 hr.	2 hrs.	3 hrs.	4 hrs.	Starting Temp. 1 hr. 2 hrs. 3 hrs.	4 hrs.	

#### **Capacity per Compartment**

TYPE OF Container	STANDARD Capacity	STANDARD CAPACITY Rail spacing	MAXIMUM Capacity	MAXIMUM CAPACITY Rail spacing
45,7 x 66 CM FULL SIZE SHEET PANS	8	7,62 cm	16*	3,81 cm
33 x 45,7 CM HALF SIZE SHEET PANS	16	7,62	32*	3,81
GN 1/1 HOTEL PANS (6,5 CM DEEP)	16	7,62	16	7,62
GN 1/1 HOTEL PANS (10 CM DEEP)	10*	11,43	10	11,43
60 x 40 CM EURO BAKING SHEETS	8	7,62	16*	3,81
54,6 x 33,6 x 6,35 CM BASKETS	16	7,62	16	7,62
40,6 x 40,6 x 5,1 CM PIZZA BOXES	8	7,62	8	7,62





Adjustable rails can be set in any position and easily changed when needed.



### **PRO CART ULTRA®** – FEATURES AND TOW HITCH KIT



**GASKET-FREE DOOR** For easy cleaning and fewer replacement parts. Door opens full 270°.

SOLAR DIGITAL THERMOMETER Monitor internal cabinet temperature at a glance.



**STAINLESS STEEL HINGE** For long term durability.

> POLYETHYLENE EXTERIOR Keeps food moist naturally and remains cool to the touch during operation, unlike metal cabinets.

#### **Pro Cart Ultra Tow Hitch Kit**

Tow your Pro Cart Ultra to your loading dock, serving location and back to your kitchen with the Cambro Tow Hitch Kit. The tow hitch is designed to securely connect your Pro Cart Ultra to any service vehicle with towing capability.

- Fits all Pro Cart Ultra models, low and tall.
- Kit available with standard or security hardware.
- Maximum tow capacity 907 kg.

CODE	DESCRIPTI	ON	UNIT Weight
PCUTOW	Pro Cart U	ltra Tow Hitch	15,87 kg
PCUTOWSP	Pro Cart U	Itra Tow Hitch Security Package	15,87
Case Pack: 1	Color: (000).	SP package includes tamper-resistant	screws.





**INSULATION** CFC-free, polyurethane insulation throughout the body and doors maximizes heat or cold retention for 4 hours or more with no electricity needed.

**10 CM NYLON LATCHES AND ADJUSTABLE HINGES** For easy opening and closing and to secure contents during transport. (Door is lockable).

**STANDARD 15 x 5 CM HEAVY DUTY CASTERS** Two non-marking, high-performance, all swivel casters with brakes in the front

all swivel casters with brakes in the front and two rigid casters in the back for smooth positioning and navigation.

## **PRO CART ULTRA®** – ELECTRIC



#### **Powerful Performance, Low Power Consumption**

- Energy efficient, active modules draw less than 5 amps each.
- Cold module uses environmentally friendly, thermoelectric technology.
- Plugs into a standard outlet.

## COLD

Digital controller allows cold to be set from  $0.3^{\circ}$  to  $4.4^{\circ}$ C.

#### Thermoelectric Cooling Down to 0,3°C

Cool without a compressor for the ultimate in cold mobility and food safety on the go. Note: Operate in 90°F or less ambient

temperature for best results.
Pre-chill time:

90 minutes to 4,4°C. (Tested at 23°C ambient.)

#### **Recovery time:**

10 minutes after door open for 30 seconds.



Interior with Cold module



Exterior back with Cold module

## HOT

Keeps food safely between 65,5° to 74°C with convenient, pre-set, gentle, non-radiant heat.

#### Energy-Saving Heater Less Than 5 Amps

Gentle, non-radiant heat circulates consistently from front to back of the cabinet.

Pre-heat time: 45 minutes.

**Recovery time:** 3 minutes after door open for 30 seconds.



Interior with Hot module



Exterior back with Hot module

#### Just 5 Minutes to Change Module

- Seasonal menus
- Menu changes
- Additional budget availability
- Different location or facility
- New trends

#### Electrical Specifications (Per Compartment)

	HOT 110V	HOT 220V	COLD
REQUIRED VOLTAGE	100-125 VAC	200-230 VAC	100-230 VAC
MAXIMUM AMP	4.6a	2.3a	3.26a, 1.42a
WATTS / HEATER OR COOLER	529w	506w	326.6w
HERTZ	50/60	50/60	50/60
PHASE	Single	Single	Single
ALTERNATE PLUG TYPES For international	US, Canada, M Australia, Sout	exico, Europe, UK, h Africa, China, Ja	lreland, apan
POWER CORD LENGTH	2,7 m	2,7 m	2,7 m



## **PRO CART ULTRA®** – MODEL SPECIFICATIONS



	CODE	DESCRIPTION	UNIT Weight
TALL PROFILE	Both compartment	ts non-electric / passive	
	PCUPP	Both compartments non-electric / passive	106,7 kg
	Both Compartmen	ts Hot	
	PCUHH	110V	121,3
	PCUHH*	220V	121,7
	Both Compartmen	ts Cold	
	PCUCC	110V	126,3
	PCUCC*	220V	128,7
	<b>Combination Hot &amp;</b>	a Cold	
	PCUHC	Top compartment hot, bottom cold. 110V	122,9
	PCUCH	Top compartment cold, bottom hot. 110V	122,9
	PCUHC*	Top compartment hot, bottom cold. 220V	123,1
	PCUCH*	Top compartment cold, bottom hot. 220V	123,1
	<b>Combination Passi</b>	ive & Hot or Cold	
	PCUPH	Top compartment passive, bottom hot. 110V	155,8
	PCUPC	Top compartment passive, bottom cold. 110V	188,3
	PCUPH*	Top compartment passive, bottom hot. 220V	116
	PCUPC*	Top compartment passive, bottom cold. 220V	119,5
LOW PROFILE	PCULP	Non-electric / passive	63,5
	PCULH	Hot Cart, 110V	68,5
	PCULC	Cold Cart, 110V	70,8
	PCULH*	Hot Cart, 220V	68,5
	PCULC*	Cold Cart, 220V	70,8

3	US/CAN/MEX
4	EU
5	UK
6	AU
7	SA
8	JAPAN
9	CHINA

\*Use number to select plug for your country's electrical requirement.

#### **STOCK PRODUCTS & COLORS AVAILABLE IN OUR EUROPEAN** WAREHOUSE

PCUCC4, PCUCC5, PCMH4 PCMH5: (615)

Case Pack: 1 Color: Charcoal Gray (615). Standard Railing Includes: 5 pairs of stainless steel Universal rails/compartment. Includes Standard Casters: 15 x 5 cm heavy duty swivel with brake in front, rigid in back.

#### **Unit Dimensions**

UNIT	EXTERIOR DIM. W x D x H	COMPARTMENT DIM. W x D x H
Tall Profile		
COLD	71,1 x 92,7 x 167,6 cm	53,7 x 66,7 x 64,8 cm
HOT / PASSIVE	71,1 x 90,8 x 167,6	53,7 x 68,6 x 64,8
Low Profile		
COLD	71,1 x 92,7 x 101,6	53,7 x 68,6 x 64,8
HOT / PASSIVE	71,1 x 90,8 x 101,6	53,7 x 68,6 x 64,8

#### **Optional Accessories**

CODE	DESCRIPTION
PCMH*	Hot module unit 110V / 220V
PCMC*	Cold module unit 110V / 220V
SSR1	1 Pair of Rails
SSR5	5 Pairs of Rails
Case Beek 1	Medule Unit Color, Chargeal Cray (C1E)

se Pack: 1 Module Unit Color: Charcoal Gray (615).

#### Security Package (SP)


Specially designed for operations where safety and security are a top priority. To order add SP after the product code or visit cambro.com for a listing of codes.

- Tamper resistant fasteners secure side column panels to the cart.
- · Cross locking rods behind column panels lock 5 rails in place.
- Each compartment holds ten 10 cm deep hotel pans.
- Passive and electrical modules and cord strap keepers are secured in place with tamper resistant fasteners.
- Non removable doors. Lockable hasp secures both doors at once. (Lock not included).
- Heavy duty casters mounted with tamper resistant fasteners.



## **INSULATED BEVERAGE CONTAINERS**

- Use to hold, transport and serve hot or cold beverages.
- One piece, seamless double-wall polyethylene with thick foam insulation.
- Sturdy latches secure lids tightly and will never rust.
- Drip-proof recessed spigot for easy self-serve access.
- Stack units on riser to fill large cups or coffee pots.
- Sta-stack interlocking ensures stable stacking during transport and storage.



**Camtainer Cover** 

Durable and attractive covers extend the life of

your Camtainers and fit in any serving environment. Personalization available. Contact your Cambro representative for details.





**Vent Cap** Equalizes pressure. Makes the opening of the container much easier.

**E-Z Grip Molded-in Handles** For comfortable, safe transporting.



#### Recessed Faucet

Accommodates larger cups. Allows even dispensing and eliminates drips. Two positions: One for continuous pouring and one for individual dispensing.





UC250



Molded-in Metal Backing Plates Prevents latches from breaking away from the container.



**Ultra Camtainers®** Feature wide nylon latches which are easy to open and close with one hand.



**Camtainers®** Feature sturdy plastic latches that secure lids tightly and will never rust.



Stack beverage servers during storage and transporting to save space.

Stacking options:

- 100LCD with 100LCD
- All 250, 350 and 500 units
- UC1000 and 1000LCD

#### Hot 250LCD

250LCD	87°C	84,5°C	82°C	79°C	77°C
UC250	88°C	85,5°C	84°C	82°C	80°C
	Starting Temperature	1 hr.	2 hrs.	3 hrs.	4 hrs.

#### Cold 2°C 3°C 250LCD 1°C 1.5°C 4°C 0,5°C 1°C 1°C 1,5℃ 2°C UC250 Starting 1 hr. 2 hrs. 3 hrs. 4 hrs. Temperature

#### **Ultra Camtainers®**

Choose from three sizes for beverage service. A contemporary line, featuring two wide nylon latches per unit that are easy to open and close.

STOCK PRODUCTS & COLORS AVAILABLE IN OUR EUROPEAN WAREHOUSE UC250, UC500: (401), (191), (110) UC1000: (401), (110)			
CODE	UC250	UC500	UC1000
CAPACITY	10,4 L	19,9 L	39,7 L
210 ML. CUPS	50	96	192
EXTERIOR DIMENSIONS D x W x H	42,5 x 30 x 50 cm	42,5 x 30 x 68 cm	52 x 41,5 x 65,5 cm
FITS CAMDOLLY	CD100H, CD1826H, CD300H, CD100HB, CD300HB, CD100	CD100H, CD1826H, CD300H, CD100HB, CD300HB, CD100	CD300H, CD1826H, CD2020H, CD100HB, CD300HB, CD1826MTCHB, CD300, CD2020
CAMTAINER COVER	UC250CVR	UC500CVR	UC1000CVR

Case Pack: 1 Colors: Navy Blue (186), Slate Blue (401), Coffee Beige (157), Dark Brown (131), Brick Red (402), Green (519), Black (110), Granite Grey (191), Granite Green (192), Granite Sand (194). Cover Color: Black (110). Venting plug is covered by US Patent D 553,717 S.

#### **Camtainers**®

The standard for many caterers, choose from four sizes for beverage service and one model without a spigot for soup service. Four sturdy plastic latches on each unit open and close easily and will never rust.

STOCK PRODUCTS & COLORS AVAILABLE IN OUR EUROPEAN WAREHOUSE 250LCD, 350LCD, 500LCD: (157), (401) 100LCD: (401)					
CODE	100LCD	250LCD	500LCD	1000LCD	350LCD (SOUP)
CAPACITY	5,7 L	9,5 L	17,9 L	44,5 L	12,7 L
210 ML. CUPS	27	45	85	214	60
SPIGOT	YES	YES	YES	YES	_
EXTERIOR DIMENSIONS D x W x H	29 x 26,5 x 44 cm	42 x 23 x 46,7 cm	42 x 23 x 62 cm	53 x 41,5 x 63 cm	42 x 23 x 46,7 cm
FITS CAMDOLLY	CD1420	CD100H, CD1826H, CD300H, CD2020H, CD100HB, CD300HB, CD1826HB, CD2020HB, CD100, CD2020	CD100H, CD1826H, CD300H, CD2020H, CD100HB, CD300HB, CD1826HB, CD2020HB, CD100, CD2020	CD300H, CD1826H, CD2020H, CD100HB, CD300HB, CD1826MTCHB, CD300, CD2020	CD100H, CD1826H, CD300H, CD2020H, CD100HB, CD300HB, CD1826HB, CD2020HB, CD100, CD2020

**Cover Color:** Black (110). Venting plug is covered by US Patent D 553,717 S.

#### Camserver®- Holds The Heat for Hours.

- A front-of-house beverage server for hot or cold beverages that does not require canned heating.
- Double-wall polyethylene shell with thick foam insulation retains temperatures for hours.



Convenient top-fill opening for fast replenishment without removing lid.

Colors: Black (110), Dark Taupe (417),	
Granite Grey (191).	
•••••••••••••••••	•







CSR5 Shown in Black

CODE	EXTERNAL DIM. H x W x D	CAPACITY	210 ML CUPS	CASE Pack
CSR3	60 x 34 x 46,5 cm	11,5 L	54	1
CSR5	71 x 34 x 46,5	19	91	1

## **BEVERAGE SERVICE CARTS**

- Ideal for breakfast, coffee or snack service.
- Use top counter to hold Cambro Beverage Servers, Versa Organizer Bins or Display Trays with Covers for food.
- Store drinkware, additional food items or other supplies in open compartment.
- Insulated cabinets hold hot or cold food in 1/1, 1/2 or 1/3 size food pans or on Cambro Metric Camtrays® (3253).

Beverage Service Cart is designed to hold Beverage Containers at point of service only. A dolly or hand truck with safety strap is recommended for moving Beverage Containers over longer distances or uneven surfaces.

#### **STOCK PRODUCTS & COLORS** AVAILABLE IN OUR EUROPEAN WAREHOUSE

5412CBP: (131), (480) 100LCD: (401)

CODE	EXTERIOR DIM. L x W x H	CASE Pack
MDC24	113 x 76 x 112 cm	1
MDC24F	113 x 76 x 112	1
OPTIONAL ACCESSORIES		
Organizer Bin		
5412CBP	30,5 x 13 x 11	12
Camtainer®		
100LCD	26,5 x 30 x 44	1
Wire Rack		
MDC24R	58,4 x 43,2 x 35,5	1
Camchiller®		
CP1220	53 x 33 x 3,8	1

The use of racks in the MDC24 and MDC24F carts will allow the following configuration of pans or trays, per compartment:

DESCRIPTION	GN 1/1	GN 1/2	GN 1/3
6,5 cm Pans	(4) 12CW	(8) 22CW	(12) 32CW
10 cm Pans	(3) 14CW	(6) 24CW	(9) 34CW
15 cm Pans	(2) 16CW	(4) 26CW	(6) 36CW
20 cm Pans	(1) 18CW**	(2) 28CW**	(3) 38CW**

\*\*With room for 6,5 cm or 10 cm pan above 15 cm pan. 10 each 3253 Metric Camtrays®.

Compartment Dimensions				
Shelf Compartment	<b>W</b> 96,5 cm	<b>D</b> 64 cm	<b>H</b> 25,4 cm	
Holding Compartments	<b>W</b> 44,5 cm	<b>D</b> 60,3 cm	<b>H</b> 36 cm	
Venting plug is sourced by	US Datant D EE2 71	7 0		

Venting plug is covered by US Patent D 553,717 S.

Colors: Slate Blue (401), Granite Grey (191), Granite Green (192). See Organizer section for more information on Organizer Bins. See Camtainer section for more information on Camtainers. Wire Rack Color: Silver (000). See Cold Pack section for more information on Cold Packs. · · · · · · 15,2 cm Casters: 2 fixed, 2 swivel, 1 with brake. For complete specifications, call or write Cambro.





MDC24F



3 each 3,8 Liters 100LCD Camtainers and stacked Condiment Bins & Wire Rack with 3253 trays.

#### MDC24R Wire Rack

Wire Rack (sold separately) to organize pans and trays in the cart. Rack holds 1/1, 1/2 and 1/3 size Food Pans and 3253 travs. When placed in cart's core area, the rack allows room on either side of pan positions for Cambro's CP1220 Camchillers® one on each side.





## MOBILE (New! HANDWAS



## Completely Hands-Free Operation

**NO plumbing or electricity** to operate. handwo

**MHWS18** 53,5 x 48 x 161,5 cm

MHWS18PER100 (with graphics wrap)

StaySafe StoreSafe MORE



## HANDWASH STARTER STATION

### **Economical Option**

#### HWSS

25 L. Pail with Handle 25 L. Dispenser with Spigot BC331KD Optional KD Cart





## **3-IN-1** HANDWASHING STATION

Paper towel and soap dispenser

| 100 Liter Camtainer<sup>®</sup> with | Riser Easy Serve Dispenser

## HWS31 MORE

## HAND SINK CART

With electric water pump and heater

**KSC402** (110 volt only) 103 x 84 x 116 cm



### HANDWASH ACCESSORY -FOR CAMTAINERS® AND ULTRA CAMTAINERS®

- Set up a Handwashing Station quickly and easily on or off premise.
- Convenient and economical way to meet health department hand washing requirements.
- Attaches to Camtainers 250LCD, 500LCD or Ultra Camtainers UC250, UC500.
- Includes four Handwash Only labels and an Easy Serve Dispenser lever.

Handwash Accessory Stocking Colors: Dark Brown (131), Black (110).				
Easy Serve Dispenser Color: Black (110).				
<b>Riser Colors:</b> See optional accessories with Camtainers.				
Pail with Bail Color: White (148).				
Handwash Accessory is covered by the following U.S. Patent D 506,634 S & D 506,899 S.				







CODE	HWAPR	HWATD
DESCRIPTION	With paper towel roll holder	With multi-fold paper towel dispenser
FITS	250LCD, 500LCD, UC250, UC500	250LCD, 500LCD, UC250, UC500



Shown with 500LCD Camtainer.

#### **Optional Accessories**










	-			•
CODE	R500LCD	R1000LCD	LCDCH	LCDCH10
DESCRIPTION	Riser	Riser	Condiment Holder	Condiment Holder
EXTERIOR DIM. D x W x H	41,5 x 23 x 12 cm	49,5 x 39 x 11,5 cm	42 x 22 x 13 cm	51 x 41 x 12 cm
FITS	250LCD, 500LCD, UC250, UC500	1000LCD, UC1000	250LCD, 500LCD UC250, UC500	1000LCD, UC1000

Case Pack: 1 Colors: Coffee Beige (157), Dark Brown (131), Black (110).



## CVC75 MOBILE FOOD VENDING CART

## with Safety-First Design



New!

Versatile and durable mobile solution provides maximum menu flexibility, indoors and outdoors.



## **CVC75** MOBILE FOOD VENDING CART

Requires minimum ← 85,4 cm → Doorway

**3 Open Storage Compartments** Perfect for restock with Cambro EPP GoBoxes





**Open well design** — configure your ingredients and menu items for peak serving efficiency

## All Weather Vinyl Wrap



\* All CVC75 carts come with a vinyl wrap



Add optional levels to the standard 30 cm Safety Barrier increase merchandising space and operator safety



End Table available facilitate a fast service



## Let's Get Personal!

Whether it's your logo on one of our standard wraps or a fresh new design, wrap customization is available consult your local Cambro representative



## **CVC75 MOBILE FOOD VENDING CART**



#### **Dimensions and Product Codes**

CODE	DESCRIPTION	OVERALL EXTERIOR DIMENSIONS L x W x H	FULL PAN SIZE Capacity
CVC75	Vending base unit with safety barrier	190,5 x 85 x 135 cm	5
CVC75B	Vending base unit only	190,5 x 85 x 95 cm	5
Optional Accessories*			
CVC75DC6	15,2 cm tall merchandising display	_	—
CVC75DC12	30,3 cm tall merchandising display		_
CVC75DCE6	15,2 cm tall merchandising display extender		_
CVC75DCE12	30,5 cm tall merchandising display extender		
CVC75LET	40,6 cm left side end table	_	
CVC75RET	40,6 cm right side end table	_	
CVC75LSRL	Set of two adjustable lower cabinet shelves		_
Case Pack: 1 Color: Bl	ack (110). *All accessories only available in Black (110).		

## **VERSA FOOD SERVICE SYSTEM**

StoreSafe StaySafe


The Versa Food Service System provides custom design without the custom price. This non electric, versatile, portable system keeps food cold for hours with either ColdFest® pans or Buffet Camchillers®. The system is made of durable all-weather material and is easy to clean. The Versa Food Service System offers countless configurations to fit any foodservice need.

- Ergonomic, molded-in handles on both sides ensure easy maneuvering.
- Versa Food Bar and Work Table both include a drain faucet that can be connected to a hose for drainage and easy cleaning.
- Add an end table to a Food Bar or Work Table to hold trays, condiments, or paper goods.

#### Versa Cart


- Join a Versa Cart with a Food Bar or Work Table for fast check-out and improved traffic flow.
- The Versa Cart includes an adjustable shelf, standard lockable drawer and convenient electrical access through the top of the cart and front design panel.
- Optional Tray rails easily adjust to a lower height.
- Optional pull-out keyboard tray fits inside the drawer.

(NSF, BPA) All components are fully compliant with NSF requirements. Versa Food Service System is covered under U.S. Patent 9,084,498 B2.



#### Versa Straight Connector and Versa Corner Connector

Easily and safely attach multiple components together to create a contiguous system and maximize space and merchandising options.





#### **Buffet Camchillers**

Extend safe, cold holding time without ice. Dual-sided Buffet Camchillers hold 6,5 cm and 10 cm pans. Fits in the Versa Food Bar, Versa Work Table and Table Top Food Bars.

## **VERSA FOOD SERVICE SYSTEM**

Whether you're looking to maximize space, improve traffic flow, add merchandising space or create an upscale salad bar, the Versa Food Service System has you covered.



VBRT5

86,4 cm High 68,6 cm Low

114 cm Wide

83 cm Wide

#### Versa Work Table

- Perfect for a prep table, display, self-serve station or back bar.
- Attach a Work Table to a Food Bar to merchandise snacks and beverages.
- Matching well covers are included with each Versa Work Table.

160 cm High

Standard height model.

## **VERSA BAR AND VERSA WORK TABLE**



## **VERSA FOOD SERVICE SYSTEM**

CODE	DESCRIPTION	OVERALL EXTERIOR Dimensions L x W x H	FULL PAN Size capacity	WELL INTERIOR Dimensions L x W x H
Versa Food Bars®	– Standard Height			
VBR5	152 cm with standard casters	175,3 x 108 x 159,4 cm	4	132,8 x 53,3 x 18 cm
VBRHD5	152 cm with heavy duty casters	175,3 x 108 x 159,4	4	132,8 x 53,3 x 18
VBR6	183 cm with standard casters	208,3 x 108 x 159,4	5	165,4 x 53,3 x 18
VBRHD6	183 cm with heavy duty casters	208,3 x 108 x 159,4	5	165,4 x 53,3 x 18
Versa Food Bars	Ultra Series – Standard Height			
VBRU5	152 cm with standard casters and storage	175,3 x 108 x 159,4	4	132,8 x 53,3 x 18
VBRUHD5	152 cm with heavy duty casters and storage	175,3 x 108 x 159,4	4	132,8 x 53,3 x 18
VBRU6	183 cm with standard casters and storage	208,3 x 108 x 159,4	5	165,4 x 53,3 x 18
VBRUHD6	183 cm with heavy duty casters and storage	208,3 x 108 x 159,4	5	165,4 x 53,3 x 18
Versa Food Bars	- Low Height			
VBRL5	152 cm with standard casters	175,3 x 108 x 141,6	4	132,8 x 53,3 x 18
VBRLHD5	152 cm with heavy duty casters	175,3 x 108 x 141,6	4	132,8 x 53,3 x 18
VBRL6	183 cm with standard casters	208,3 x 108 x 141,6	5	165,4 x 53,3 x 18
VBRLHD6	183 cm with heavy duty casters	208,3 x 108 x 141,6	5	165,4 x 53,3 x 18
Versa Work Table	s – Standard Height			
VBRT5	152 cm with standard casters	175,3 x 68,6 x 92,1	4	132,8 x 53,3 x 18
VBRTHD5	152 cm with heavy duty casters	175,3 x 68,6 x 92,1	4	132,8 x 53,3 x 18
VBRT6	183 cm with standard casters	208,3 x 68,6 x 92,1	5	165,4 x 53,3 x 18
VBRTHD6	183 cm with heavy duty casters	208,3 x 68,6 x 92,1	5	165,4 x 53,3 x 18
Versa Work Table	s Ultra Series – Standard Height			
VBRUT5	152 cm with standard casters and storage	175,3 x 68,6 x 92,1	4	132,8 x 53,3 x 18
VBRUTHD5	152 cm with heavy duty casters and storage	175,3 x 68,6 x 92,1	4	132,8 x 53,3 x 18
VBRUT6	183 cm with standard casters and storage	208,3 x 68,6 x 92,1	5	165,4 x 53,3 x 18
VBRUTHD6	183 cm with heavy duty casters and storage	208,3 x 68,6 x 92,1	5	165,4 x 53,3 x 18
Versa Work Table	s – Low Height			
VBRTL5	152 cm with standard casters	175,3 x 68,6 x 74,3	4	132,8 x 53,3 x 18
VBRTLHD5	152 cm with heavy duty casters	175,3 x 68,6 x 74,3	4	132,8 x 53,3 x 18
VBRTL6	183 cm with standard casters	208,3 x 68,6 x 74,3	5	165,4 x 53,3 x 18
VBRTLHD6	183 cm with heavy duty casters	208,3 x 68,6 x 74,3	5	165,4 x 53,3 x 18
Case Pack: 1				

Case Pack: 1

CODE	DESCRIPTION	OVERALL EXTERIOR Dimensions L x W x H
Versa Cart		
VCSWR	With dual tray rails and standard casters	134 x 81,9 x 109,2 cm (with tray rails up)
VCSWRHD	With dual tray rails and heavy duty casters	134 x 81,9 x 109,2 (with tray rails up)
VCS	With standard casters and no tray rails	81,3 x 81,9 x 109,2
VCSHD	With heavy duty casters and no tray rails	81,3 x 81,9 x 109,2
Connectors		
VBRC	Straight connector - food bar to food bar	68,6 x 48,3 x 10,8
VBRC90	Corner connector - food bar to food bar	91,4 x 91,4 x 10,8
VCS32CNT	Straight connector - cart to standard height food bar / work table	68,6 x 51,75 x 8,26
VCSCNL	Straight connector - cart to low height food bar / work table	68,6 x 51,75 x 21,59

Case Pack: 1 Versa Food Bar, Versa Work Table, Versa Cart, Connectors, Well Cover Colors: Black (110), \*Hot Red (158), \*Navy Blue (186), \*Kentucky Green (519). Tray Rail and End Table Colors Only: Granite Gray (191), \*\*Black (110). \*Made to order colors for Versa Food Bar, Versa Work Table, Versa Cart, Connectors, Well Cover, Tray Rail and End Table.

\*\*Made to order color for Tray Rail and End Table only. Made to order items not carried in stock, non-returnable.

## **FOOD BAR ACCESSORIES**

#### Every Accessory You Need

- Crock and Salad Bowl Holders highlight and organize salads, condiments and dressings.
- Tray Rails offer convenience for your patrons.

See Camwear  $^{\mbox{\tiny \ensuremath{\mathbb{S}}}}$  Food Pans and Crocks section for more information.

#### Versa Cart with Dual Tray Rails

(VCSWR & VCSWRHD): All orders receive the tray rails in Granite Gray (191). To choose a different color tray rail you must order the Versa Cart Without Rails (VCS or VCSHD) and the tray rails (VCS32R) separately.

**Connector Colors:** Black (110), Hot Red (158), Navy Blue (186), Kentucky Green (519).

Vinyl Cover Color: Opaque (000).

Sign Holder Color: Clear (152).

#### Buffet Camchiller<sup>®</sup> Color: Cold Blue (159).

**Divider Bar Colors:** White (148), Clear (152).

Well Cover Colors: Black (110), Hot Red (158), Navy Blue (186), Kentucky Green (519).

Keyboard Tray Color: Black (110).

**Crock, Salad Bowl Holders Colors:** White (148), Granite Gray (191).

Versa Food Bar is covered under U.S. Patent D 615,323 S and D 620,730. Versa Food Bar Ultra Series is covered under U.S. Patent D702,066 S. Versa Cart is covered under U.S. Patent D 653,830 S. Buffet Camchiller is covered under U.S. Patent D 618,4765 S. All other parts patent pending. \*Items are not NSF Listed.





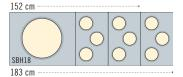


- 183 cm models hold 5 full size Pans with Divider Bars.
- 152 cm models hold 4 full size Pans with Divider Bars.





 Fractional Size Pans can be used in many variations with Divider Bars. Mix and match sizes to fit your needs. Two Salad Bowl Holder models available, SBH18 and SBH15. Crock Holder, CPH3, holds 1,4 and 2,6 L crocks.



152 cm

- 183 cm models hold a Salad Bowl Holder and 3 ea. Crock Holders.

- 152 cm models hold a Salad Bowl Holder and 2 ea. Crock Holders.

CODE	DESCRIPTION	OVERALL EXTERIOR Dimensions L x W x H	CASE Pack
VBRR5	Tray rail for 152 cm - Versa Food Bar / Versa Work Table	134,6 x 29,2 x 11,6 cm	1
VBRR6	Tray rail for 183 cm - Versa Food Bar / Versa Work Table	167,6 x 29,2 x 11,6	1
VCS32R	Tray rail for - Versa Cart	71,12 x 29,7 x 12,7	1
VBRTBL	End table for Versa Food Bar and work table	68,6 x 55,88 x 11,43	1
VBRCVR5*	Vinyl cover for 152 cm Versa Food Bar	185,4 x 110,5 x 116,8	1
VBRCVR6*	Vinyl cover for 183 cm Versa Food Bar	210,8 x 110,5 x 116,8	1
VBRTCVR5*	Vinyl cover for 152 cm Versa Work Table	177,8 x 85,1 x 53,3	1
VBRTCVR6*	Vinyl cover for 183 cm Versa Work Table	210,8 x 85,1 x 53,3	1
VCSCVR*	Vinyl cover for Versa Cart	106,7 x 83,8 x 91,4	1
VBRSHTS*	Versa Food Bar sign holder	91,4 x 15,2 x 23,5	1
DIV12	30,5 cm divider bars	32,39	3
DIV20	51 cm divider bars	53,02	3
СРНЗ	Crock holder holds 1,4 & 2,6 L	L 33 x W 53	1
SBH15	Salad bowl holder holds a 38,1 cm bowl and 3 crocks	L 65,5 x W 53	1
SBH18	Salad bowl holder holds an 45,7 cm bowl	<b>L</b> 65,5 x <b>W</b> 53	1
CPB1220	Buffet Camchiller for Versa Food Bars, Work Tables and table top food bars	46,99 x 32,07 x 10,16	1
VBRWC	Versa well cover for Versa Food Bar/Work Table	53,02 x 33,02 x 5,08	1
VCS32KEYT	Versa Cart keyboard tray	52,4 x 25,71 x 5,08	1

Versa Food Bar includes Versa Food Bar with and without cabinet.

## TABLE TOP FOOD BARS, BUFFET BARS & SNEEZE GUARDS



#### **Table Top Food Bars**

- Turn a 122-183 cm table into a double-sided self service buffet or beverage station.
- Thick, foam-insulated well keeps food cold for hours with Buffet Camchillers or ice.
- Drain plug allows for quick and easy clean-up.

#### **Buffet Bars**

- Ideal for holding snacks and cold beverages.
- The Buffet Bar with Sneeze Guard is perfect for single-sided, self-serve buffets.

#### Food Bar Colors: Black (110), Navy Blue (186), Kentucky Green (519), Hot Red (158).

Crock Holder and Salad Bowl Holders available in White (148), Granite Gray (191), Sandstone (614).

BUF48 and BUF72 are NSF listed.

NSF listed for non-direct food contact only.





#### **BUF48 Buffet Bar Base**

(NSF.)

Merchandises soft drinks on ice to increase beverage sales.

CODE	OVERALL EXTERIOR DIMENSIONS L x W x H	FULL SIZE Pan capacity	WELL INTERIOR DIMENSIONS L x W x D
Table Top Food Bars			·
6FBRTT	181,6 x 84,5 x 68,6 cm	5	159,7 x 51,1 x 16,5 cm
5FBRTT	161,3 x 84,5 x 68,6	4	127,2 x 51,1 x 16,5
4FBRTT	129,5 x 84,5 x 68,6	3	94,6 x 51,1 x 16,5
Buffet Bars			
BUF72	171,5 x 61 x 17,8	5	159,7 x 51,1 x 12,7
BUF48	106,2 x 61 x 17,8	3	94,6 x 51,1 x 12,7
Buffet Bars w/Sneeze	Guard		
BBR720	187,6 x 61,3 x 62,2	5	159,7 x 51,1 x 12,7
BBR480	121,9 x 61,3 x 62,2	3	94,8 x 51,1 x 12,7
Case Pack: 1			

### **CAMKIOSK<sup>®</sup> SYSTEM** – every event or location is an opportunity for profits



- Build sales off premise and in non-traditional locations.
- Two insulated food storage cabinets maintain safe hot or cold food and/or beverage temperatures for hours.
- Use optional well covers to cover food pan wells and increase countertop space.
- Durable, all-weather polyethylene exterior with foam insulation will not crack, dent, bubble, chip, rust or break.
- Heavy duty 15,2 cm casters roll smoothly from kitchen to location then lock in place.

## **CAMKIOSK® CARTS**







#### Personalize your CamKiosk Cart to promote your brand.

JANUPTIKIWAND	IUP PANEL
Charges per side)	
)ne Color	**
wo Color	**
hree Color	**

FRONT DISPLAY PANEL

Set Up Charge per Panel \*\* Charge per Color

\*\*Contact your Cambro representative for pricing.



Camchillers® keep cold packaged foods cold during transport and service when placed directly on top of food pan wells or at the top of the CamKiosk's insulated holding cabinet.



4 well top



6 well top

#### Well Cover Colors: Black (110),

Hot Red (158), Navy Blue (186), Kentucky Green (519), Granite Grey (191), Granite Green (192). ·····

15,24 cm Casters: 2 fixed, 2 swivel, 2 with brake. 

Cutting Board Color: White (148). Camchiller Color: Glacier Blue (433). ThermoBarrier Color: Slate Blue (401).



CODE	FULL SIZE PAN WELLS	OVERALL DIMENSIONS L x W x H
CamKiosk Carts		
KVC854	4	216 x 85 x 179 cm
KVC854C	4	216 x 85 x 239
KVC856	6	216 x 85 x 179
KVC856C	6	216 x 85 x 239
C: Canopy		

#### **Holding Capacity Per Compartment**

Two holding cabinets store hot or cold food in Gastronorm Food Pans with Covers.

12 GN 1/1 full size 6,5 cm deep pans or 8 GN 1/1 full size 10 cm deep pans or 6 GN 1/1 full size 15 cm deep pans or 4 GN 1/1 full size 20 cm deep pans. 4 each 2025 Camtrays or 8 each 3253 Camtrays.

CODE	DESCRIPTION	DIMENSIONS L x W x H	CASE Pack
Optional Accessorie	28		
CB1220	Cutting board	53,5 x 33,5 x 1,3 cm	1
CP814	20,32 x 35,56 cm Camchiller	3,81 x 20,32 x 35,56	1
CP3253	Camchiller®	53 x 32,5 x 3	1
WCR1220	Well cover	53,5 x 33 x 5	1
1600DIV	ThermoBarrier <sup>®</sup> insulated shelf	53 x 33,5 x 3,8	2

#### CAMKIOSK<sup>®</sup> HAND SINK CART, WORK STATION & EQUIPMENT STAND

#### Hand Sink Cart

- · Self-contained, electric hand washing system can be used alone or with CamKiosk Cart.
- Run hot and cold water for up to 70 hand washings.
- Includes: double sink, two 19 L fresh water tanks, two 28,5 L waste-water bins, hand soap dispenser and paper towel roll holder.
- Durable polyethylene will not crack, dent, bubble, chip or break.
- Hand Sink Cart is designed for hand washing. It contains no filter for purifying water for drinking.
- · Faucet is compliant with lead-free regulations.

#### Work Station

- Use to merchandise menu items, additional work space or to complete sales transactions.
- Large dry storage cabinet below is perfect for holding supplies.
- Extremely durable all-weather polyethylene will not crack, dent, bubble, chip, rust or break.

Colors: Granite Grey (191), Granite Green (192), Navy Blue (186), Hot Red (158), Kentucky Green (519), Black Base with Granite Grey Top & Doors (426). 

15,2 cm Casters: 2 fixed, 2 swivel, 2 with brake. 







Water heater and water pump draw a maximum of 11,25 amps and 0,7 amps, respectively. Hand Sink Cart electrical system runs on an average 10 amps.

ADA faucet available. Contact Cambro Customer Service for information.

Hand Sink Cart is designed for hand washing. It contains no filter for purifying water for drinking.

CODE	VOLTAGE	DIMENSIONS L x W x H
KSC402	110V	103 x 84 x 116 cm
Ores Deals 1		

Case Pack: 1

Colors: Granite Grey (191), Granite Green (192), Navy Blue (186), Hot Red (158), Kentucky Green (519), Black Base with Granite Grey Top & Doors (426). 15,2 cm Casters: 2 fixed, 2 swivel, 2 with brake. Top work area dimensions: 57,2 x 66 cm Q





Shown with optional cutting board and paper towel roll dispenser.

CODE	DESCRIPTION	DIMENSIONS L x W x H
KWS40	Work station	103 x 84 x 116 cm
CB1220	Cutting board	53,5 x 33,5 x 1,3
Case Pack-1		

Case Pack: 1

#### **Equipment Stand**

- · Perfect for self-serve stations, prep areas or cash register service.
- Counter and side openings for electrical cords and cables.
- Durable, lightweight polyethylene will not crack, dent, bubble, chip, rust or break.
- No assembly required.

#### Color: Black (110).

12,7 Casters: 2 fixed, 2 swivel with brake. \*Special order item not carried in stock - non-returnable.






Cutaway chair area gives ample space for comfortable seating.

CODE	DESCRIPTION	OVERALL DIM. W x D x H**
ES28	Stand only	71 x 71 x 99 cm
ES28RL*	Stand w/rails on right and left sides of drawer	112 x 71 x 99

\*\*Width includes tray rails. Height includes casters.

#### **CAMCRUISER® VENDING CARTS**

- Add revenue opportunities away from the kitchen or cafeteria and reduce wait times.
- Durable polyethylene will not crack, dent, bubble, chip, rust or break.
- Display panel can be personalized with a custom logo or message.
- Larger models CVC724 & CVC72 have insulated food storage compartments and full-size food pan wells.
- Compact model CVC55 has two open storage compartments, a and umbrella.







CVC72

#### CVC72 & CVC724



CVC724 Four full size food pan wells. Replace with cutting boards or well covers to create additional work space.



CVC72 One full size food pan well and 2 larger merchandising wells.



Open holding compartment conveniently stores cash box and tray.

CODE	CVC724	CVC72	CVC55
OVERALL DIMENSION* L x W x H	189 x 81 x 239 cm	189 x 81 x 239 cm	140 x 80 x 238 cm
WORK COUNTER HEIGHT	93 cm	93 cm	101 cm
COUNTER WELLS HOLD	4 GN 1/1	Center well, 1 GN 1/1 2 outer wells, <b>L</b> 56 x <b>W</b> 39 x <b>D</b> 15 cm	1 GN 1/1
CLOSED COMPARTMENT Capacity (Each)	2 GN 1/1-20 cm + 2 GN 1/1-6,5 cm deep pans or 4 GN 1/1-15 cm deep pans or 6 GN 1/1-10 cm deep pans or 8 GN 1/1-6,5 cm deep pans or 4 each 2025 Camtrays or 8 each 3253 Camtrays	2 full size 20 cm + 2 GN 1/1-6,5 cm deep pans or 4 GN 1/1-15 cm deep pans or 6 GN 1/1-10 cm deep pans or 8 GN 1/1-6,5 cm deep pans or 4 each 2025 Camtrays or 8 each 3253 Camtrays	_
OPEN COMPARTMENT Capacity	1 cash drawer and 1 GN 1/1-15 cm deep pan or 2 GN 1/1-10 cm deep pans or 3 GN 1/1-6,5 cm deep pans	1 cash drawer and 1 GN 1/1-15 cm deep pan or 2 GN 1/1-10 cm deep pans or 3 GN 1/1-6,5 cm deep pans	_
UMBRELLA DIAMETER	183 cm	183 cm	152 cm
CASTERS	20,3 cm - 4 swivel with brake	20,3 cm - 4 swivel with brake	15,2 cm - 2 fixed, 2 swivel with brake
CASH DRAWER	Yes	Yes	_
MENU BOARD	Yes	Yes	_
DISPLAY PANEL	Yes	Yes	Yes
MOLDED IN HANDLES	2	2	1

**OPEN COMPARTMENT DIMENSIONS:** W 33,5 x D 61,5 x H 34 cm

\*Includes Umbrella. Serving counter height is 130 cm.

#### CAMCRUISER® VENDING CARTS



Unit ships with umbrella and cutting board. Front display panel can be personalized.

Cutting Board Color: White (148). Camchiller Color: Cold Blue (159). Divider Bar Colors: White (148), Clear (135). Retainer Strap Color: Black (110). ThermoBarrier<sup>®</sup> Color: Slate Blue (401). Well Cover Color matches cart. CVC55 is covered by U.S. Patent D 362,102.





OVERALL DIM. CODE DESCRIPTION FITS LxWxH **Optional Accessories** CVC724, CVC72, CVC55 53,5 x 33,5 x 1,3 cm CB1220 Cutting board CP1220 Camchiller<sup>®</sup> CVC724, CVC72 53 x 33 x 3,8 DIV12 Divider bar CVC724, CVC72, CVC55 32,5 long WCR1220 CVC724, CVC72, CVC55 Well cover 53,5 x 33 x 5 730STP Retainer strap CVC55

DIV12 Case Pack: 3 730STP Case Pack: 2 All Others Case Pack: 1 Camchiller, ThermoBarrier & Divider Bar are NSF listed.



Pizza Camcruiser



Sandwich Camcruiser



Hot Dog Camcruiser



Soft Drink Camcruiser

Compartments are open for storage and easy access to equipment and supplies for your vending operations. Optional retainer strap is sold separately.

LEFT COMPARTMENT DIMENSIONS: W 61,5 x D 72,5 x H 70 cm

W 54,5 x D 72,5 x H 70 cm

**RIGHT COMPARTMENT DIMENSIONS:** 



Set up with full and fractional size food

pans and divider bars to increase product

Electrical or soda line conveniently drops through 10 x 17 cm opening in counter. Cover is standard with cart.



### Display Panel Personalization

Provide complete, finished, camera-ready artwork and indicate positioning on display panel.

Ink colors must be specified. Choose 1-4 colors.

Size of imprinting area: CVC72 and CVC724 W 53,5 x H 74,5 cm CVC55 W 112.5 x H 74.5 cm.

Artist's fee of \*\*net/hour will be charged to any order submitted without camera-ready artwork.

Cambro will contact you prior to completing any work if this fee will be charged.

Set up charge of \*\*net per design, plus \*\*net per color.

Allow for three week production lead time once final proofs are approved.

CVC72 and CVC724 - Campus Cuisine display panel standard with all orders unless custom personalization requested.

\*\*Contact your Cambro representative for pricing.

CVC55

offerings.

## CAMSHELVING PREMIUM® SERIES

🕻 Fresh 🎯 Fast

**Grab-N-Go solution for K-12 schools** 

Promote healthy eating habits

Setup anywhere in school Reduces serving time CPM244867FX1

# CAMSHELVING PREMIUM® SERIES

Ideal for takeout, delivery or curbside staging needs

PICK UP & G CPM244867FX2 Customize as needed for holding or

Customize as needed for holding or storing inside or outside

## CAMSHELVING PREMIUM® SERIES FLEX STATIONS



CPM244867FX3 (1700 mm H) CPM244875FX4 (1910 mm H)





CODE	DESCRIPTION	DIMENSIONS D x L x H
Premium® Series Flex Stations		
CPM244867FX1	4 Tiers with Angled Divider Bars	610 x 1220 x 1700 mm
CPM244867FX2	1 Solid Shelf, 3 Tiers with Angled Divider Bars	610 x 1220 x 1700
CPM244867FX3	4 Solid Shelves with Divider Panels	610 x 1220 x 1700
CPM244875FX4	4 Solid Shelves with Divider Panels	610 x 1220 x 1910
CPM244875FX5	2 Solid Shelves, 3 Tiers with Angled Divider Bars	610 x 1220 x 1910
Merchandiser Kits		W x H
CSFLEXMERCH	Fast & Fresh Full Kit $-2$ side panels, 1 top panel	58,42 x 142,24 cm Side 122 x 20,32 cm Header
CSFLEXMERCH2	Pickup & Go Full Kit $-2$ side panels, 1 top panel	58,42 x 142,24 cm Side 122 x 20,32 cm Header
CSFLEXMERCH3	Fast & Fresh Top Panel Kit	122 x 20,32 cm
CSFLEXMERCH4	Pickup & Go Top Panel Kit	122 x 20,32 cm
Case Back, 1 Promium Flox Station Color.	Speckled Cray (480) Made in USA entry	

Case Pack: 1 Premium Flex Station Color: Speckled Gray (480). Made in USA only.











#### **VERSA ORGANIZERS**

- Use to store non-perishable condiments, disposable ware and napkins.
- Hold bins in 2 x 3, 2 x 4, 3 x 3, or 3 x 4 arrangements.
- Made of seamless, one-piece polyethylene.
- Set on flat surface or wall mount each bin holds up to 4,5 kg.
- Easy to assemble and easy to clean.





#### STOCK PRODUCTS & COLORS AVAILABLE IN OUR EUROPEAN WAREHOUSE

**5412CBP:** (131), (480) **6RS6:** (480)



12RS12 Versa Organizer shown mounted on wall.











CODE	DESCRIPTION	PRODUCT Dimensions	CASE Pack
		W x D x H	
5412CBP	Bin only	13 x 30,5 x 11 cm	12
Versa Line (	Combined Pack	L x D x H (complete unit)	
12RS12	Rack w/12 bins	64,8 x 54,3 x 36,2	1
9RS9	Rack w/9 bins	51,1 x 54,3 x 36,2	1
8RS8	Rack w/8 bins	64,8 x 48,8 x 24,1	1
6RS6	Rack w/6 bins	51,1 x 48,8 x 24,1	1
			1



# PORTABLE CANBARS®

## A BAR FOR ALL OCCASIONS.

Portable and versatile, the CamBar makes outfitting events an opportunity rather than a hassle. CamBars deliver function and style whether you're pouring a drink from a bottle or creating a wide-variety of ondemand beverages.

# **BUILD YOUR CAMBAR®**

### **SIZE** Cambars<sup>®</sup> come in three sizes



#### **FEATURES** Cambars® offer a variety of features to satisfy any beverage needs



Post-Mix 8 button (BAR730 Complete System)



Pre-Mix 6 button (BAR730 Complete System)



**Exclusive Cold Plate** 

- 5 & 7-bottle speed rail
- 36,3 kg capacity ice sink
- 12,7 cm swivel casters, 2 with brake
- Vinyl cover
- Ice sink cover
- Waste-water bin
- Retainer Strap

## BAR540

Highly portable, compact beverage bar for limited space.



Length: **137,2 cm** Width: **65,7 cm** Height: **117,2 cm** 

#### FEATURES

- 5-bottle speed rail
- 36,3 kg capacity ice sink
- Four 12,7 cm swivel casters, 2 with brake
- Vinyl cover

#### **AVAILABLE IN THESE COLORS**



Click to enlarge the images 2m

**BAR540** 

#### BAR540DS

ICE SINK AND COVER	Sink Only	Sink Only
SPEED RAIL	5 bottle	5 or 7 bottle
VINYL COVER	YES	YES

All BAR540 models include four 12,7 cm swivel casters, two with brake.

## BAR650

Mid-size beverage bar that fits standard elevators, ideal for off-premises catering.



#### DIMENSIONS Length: 171,5 cm Width: 72,4 cm Height: 120,7 cm

#### **FEATURES**

- 7-bottle speed rail
- 36,3 kg capacity ice sink
- Vinyl cover

#### **AVAILABLE IN THESE COLORS**

- Ice sink and cover
- Waste-water bin
- Retainer Strap

Granite Gray with Black Base



Black



420

Click to enlarge the images 2m

	_				
	BAR650 Bar650DS	BAR650CP Bar650DSCP	BAR650PM Bar650DSPM	BAR650PMT Bar650DSPMT	BAR650DX BAR650DSDX
BAG IN BOX SYRUPS PUMPS			3	3	
BAG IN BOX RACK (HOLDS 3 BOXES)			1	1	
CARBONATOR			YES	YES	
CO2 REGULATOR			YES	YES	YES
CO2 CLAMP & CHAIN		YES	YES	YES	YES
8 CIRCUIT COLD PLATE IN ICE SINK		YES	YES	YES	YES
ICE SINK AND COVER	YES	YES	YES	YES	YES
RETAINER STRAP	1	1	1	1	1
SPEED RAIL	7 bottle	7 bottle	7 bottle	7 bottle	7 bottle
WATER PUMP			YES	YES	
WATER TANK				YES	
WATER LINK HOOK UP (CITY SOURCE)			YES	YES	
WASTE WATER BIN	YES	YES	YES	YES	YES
VINYL COVER	YES	YES	YES	YES	YES

All BAR650 and BAR730 models include four 6" (15,24 cm) swivel casters, two with brake.



Click to enlarge the images  $\ensuremath{\varDelta m}$ 

	BAR730 BAR730DS	BAR730CP Bar730DSCP	BAR730PM Bar730DSPM	BAR730PMT Bar730DSPMT	BAR730DX Bar730DSDX
BAG IN BOX SYRUPS PUMPS			6	6	
BAG IN BOX RACK (HOLDS 3 BOXES)			2	2	
CARBONATOR			YES	YES	
CO2 REGULATOR			YES	YES	YES
CO2 CLAMP & CHAIN		YES	YES	YES	YES
8 CIRCUIT COLD PLATE IN ICE SINK		YES	YES	YES	YES
ICE SINK AND COVER	YES	YES	YES	YES	YES
RETAINER STRAP	2	2	2	2	2
SODA GUN			8 button	8 button	6 button
SPEED RAIL	7 bottle	7 bottle	7 bottle	7 bottle	7 bottle
WATER PUMP			YES	YES	
WATER TANK				YES	
WATER LINK HOOK UP (CITY SOURCE)			YES	YES	
WASTE WATER BIN	YES	YES	YES	YES	YES
VINYL COVER	YES	YES	YES	YES	YES

All BAR650 and BAR730 models include four 15,24 cm swivel casters, two with brake.

Height: **121,2 cm** 



#### **Redesigned for Peak Functionality**

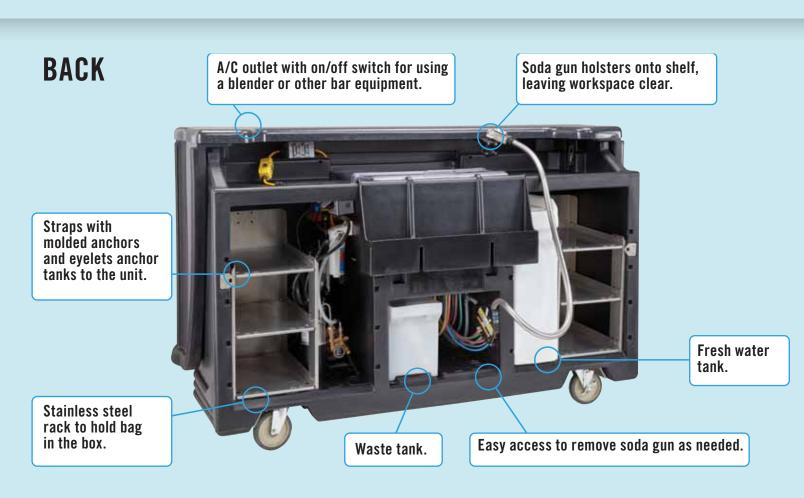
- Soda gun and GFI-protected 110V outlet are ergonomically positioned for convenient operation access and maximized workspace.
- NSF listed beverage line with Flushable Glas-Flex<sup>™</sup> liner for easy flushing and changing of even the strongest flavors.
- Hygienic and easy-to-clean.



Pumps built into stainless steel box.



Color-coded syrup lines with Flushable Glas-Flex<sup>™</sup> liner for easy flushing and changing of even the strongest flavors.



#### $\textbf{CAMBAR}^{\circ} \textbf{ INDEX}$

CODE	VOLTS	WATER TANK	DECOR	DIMENSIONS (L x W x H)	UNIT WEIGHT
			BAR540		
BAR540			Standard	114 x 65,7 x 117 cm	55,6 kg.
BAR540DS			Designer	114 x 65,7 x 117 cm	65,8 kg.
			BAR650		
BAR650			Standard	171,5 x 72,5 x 120,7 cm	98 kg.
BAR650DS			Designer	171,5 x 72,5 x 120,7 cm	98,5 kg.
BAR650CP			Standard	171,5 x 72,5 x 120,7 cm	144,3 kg.
BAR650DSCP	110		Designer	171,5 x 72,5 x 120,7 cm	139,4 kg.
BAR650PM	110	YES	Standard	171,5 x 72,5 x 120,7 cm	163,4 kg.
BAR650DSPM	220	YES	Standard	171,5 x 72,5 x 120,7 cm	166,6 kg.
BAR650PMT	110		Standard	171,5 x 72,5 x 120,7 cm	183,4 kg.
BAR650DSPMT	110	YES	Designer	171,5 x 72,5 x 120,7 cm	175,5 kg.
BAR650DX	220	YES	Designer	171,5 x 72,5 x 120,7 cm	154,5 kg.
BAR650DSDX			Designer	171,5 x 72,5 x 120,7 cm	139,4 kg.
			BAR730		
BAR730			Standard	184,8 x 66 x 121,2 cm	103,8 kg.
BAR730DS			Designer	197,2 x 72,4 x 120,7 cm	133,9 kg.
BAR730CP			Standard	184,8 x 66 x 121,2 cm	134,4 kg.
BAR730DSCP			Designer	197,2 x 72,4 x 120,7 cm	185,7 kg.
BAR730PM	110		Standard	184,8 x 66 x 121,2 cm	163,4 kg.
BAR730PMT	110	YES	Standard	184,8 x 66 x 121,2 cm	172,5 kg.
BAR730PMT220	220	YES	Standard	184,8 x 66 x 121,2 cm	172,5 kg.
BAR730DSPM	110		Designer	197,2 x 72,4 x 120,7 cm	180,7 kg.
BAR730DSPMT	110	YES	Designer	197,2 x 72,4 x 120,7 cm	189,8 kg.
BAR730DSPMT2	220	YES	Designer	197,2 x 72,4 x 120,7 cm	189,8 kg.
BAR730DX			Standard	184,8 x 66 x 121,2 cm	161,7 kg.
BAR730DSDX		YES	Designer	197,2 x 72,4 x 120,7 cm	153,5 kg.

#### OPTIONAL ACCESSORIES FOR CAMBARS

CODE	DESCRIPTION
650WS	Wire shelf for BAR650
730WS	Wire shelf for BAR730
730SR	7 bottle speed rail
BAR54SR	5 bottle speed rail

#### SLIDINGLID<sup>™</sup> ICE CADDIES

- Polyethylene body and thick foam insulation hold ice for days.
- Rugged, all-weather exterior will not crack, dent, bubble, chip, rust or break.
- Unique sliding lid slides back and under during use, reducing risk of cross-contamination.
- Recessed well and drain shelf keep ice out of water, extending holding times.
- Recessed, molded-in handles ease lifting and maneuvering.
- Slant top sliding lid units fit under prep/catering tables and counters.

Colors: Black (110), Slate Blue (401), Dark Brown (131), Coffee Beige (157), Granite Grey (191). SlidingLid Ice Caddies ICS125L, ICS125L4S, ICS125LB are covered by US Patent D 468,071 S. SlidingLid Ice Caddies ICS100L and ICS100L4S are covered by US Patent D 424,883.



STOCK PRODUCTS & COLOR AVAILABLE IN OUR EUROPEAN WAREHOUSE

ICS100L, ICS125L: (191)

#### **Caster Descriptions**

Refers to caster type in chart. All casters are 12,7 cm.

- A: 2 fixed, 2 swivel, 1 with brake
- A1: 2 swivel, 2 with brakes
- **B:** 4 swivel, 1 with brake
- **C:** 2 swivel, 1 with brake, 2 20,3 cm Easy Wheels
- D: 2 swivel, 1 with brake, 2 25,4 cm Easy Wheels
- **E:** 2 swivel, 1 with brake,
- 2 25,4 cm Wide Easy Wheels





ICS175LB (Short) Shown with Rear Easy Wheels.





ICS125L (Short)

ICS100L (Short)



ICS175T (Tall)



ICS175TB (Tall) Shown with Rear Easy Wheels.



ICS200TB (Tall) Shown with Rear Wide Easy Wheels.



CODE	CAPACITY	EXTERIOR DIMENSIONS W x D x H	CASTER Type
Short			
ICS100L	46 kg	57 x 77 x 73 cm	A1
ICS100L4S	46	57 x 77 x 73	В
ICS125L	57	58,5 x 80 x 74,5	A
ICS125LB	57	58,5 x 80 x 74,5	С
ICS175L	80	61 x 95,5 x 74,5	А
ICS175LB	80	61 x 95,5 x 74,5	D
Tall			
ICS125T	57	58,5 x 80 x 88	А
ICS175T	80	58,5 x 86,5 x 95,5	А
ICS175TB	80	58,5 x 86,5 x 95,5	D
ICS200TB	91	58,5 x 86,5 x 100,5	E
Case Pack: 1			


#### CAMRACK<sup>®</sup> 4-IN-1 WAREWASHING SYSTEM



The Camrack System will protect glassware and keep it clean until the next event, eliminating the need for rewashing.

Camrack Cover Seals from the Top and Camdolly® Seals from the Bottom.

#### **Efficient Washing**



Open inside compartments provide thorough circulation of water and cleaning solutions and promote quick and thorough drying.

Long-lasting polypropylene Camracks are built to withstand chemicals and high temperatures up to 93°C.

#### **Sanitary Storage**



Closed outer walls keep fingers and contaminants out and reduce risk of breakage and injury. The Camrack cover and Camdolly make this system completely enclosed. Glassware stays clean in storage, eliminating rewashing.

## No Bacteria La La La La 111 AL. No Dirty Hands ud I 1.1.4 No Rodents No Bugs Camracks interstack with racks

from major manufacturers.

No Dirty Mop Water



A variety in base rack colors help identify at a glance both contents and quantity per rack. Available in 10 colors.



Content labeling options include one-color custom hot stamping or pre-printed clips.

#### Safe, Sanitary Transportation



Camracks can be transported across large campuses or to off-site locations in one single unit.

Easy to grip handles and smooth overlapping sides facilitate safe handling.



Camracks are covered by one or more of the following patents: Full Base Dish Rack D 412,607. Half Base Dish Rack D 404,176. Half Dish Rack Extender D 400,321. Enlarged Dish Rack Extender D 399,614. Dish Rack with Extender 5,934,486 Utility Patent. Pronged Base Dish Rack D 403,472.

#### FULL SIZE CAMRACKS<sup>®</sup> FOR STEMWARE & TUMBLERS

These racks offer complete protection for all your delicate and valuable stemware and tumblers, from washing and handling to stacking, storing and transporting.

#### Choose the correct dishrack:

- 1. Measure the maximum diameter of your glass (stemware or tumbler) to determine the number of compartments.
- Measure the maximum height of your glass (stemware or tumbler) to the top edge of the rim to determine the compartment height.

0



STOCK PRODUCTS & COLORS AVAILABLE IN OUR EUROPEAN WAREHOUSE

ALL CAMRACKS: (110), (119), (151), (163), (167), (168), (184), (186), (414), (416)



#### **14,9** cm MAXIMUM DIAMETER



MAXIMUM Height	<b>9,2</b> cm	<b>13,3</b> cm	<b>17,4</b> cm	<b>21,5</b> cm	<b>25,7</b> cm	<b>29,8</b> cm			
CODE	9S318	9\$434	9\$638	9\$800	9S958	9S1114			
CASE PACK	5	4	3	2	2	2			
EXT. RACK HEIGHT	14,3 cm	18,4 cm	22,5 cm	26,7 cm	30,8 cm	34,9 cm			

11,11 cm MAXIMUM DIAMETER



MAXIMUM Height	<b>9,2</b> cm	<b>11,4</b> cm	<b>13,3</b> cm	15,5 cm	<b>17,4</b> cm	<b>19,6</b> cm
CODE	16S318	16S418**	16\$434	16S534**	16S638	16\$738**
CASE PACK	5	5	4	4	3	3
EXT. RACK HEIGHT	14,3 cm	14,3 cm	18,4 cm	18,4 cm	22,5 cm	22,5 cm
MAXIMUM Height	<b>21,5</b> cm	<b>23,8</b> cm	<b>25,7</b> cm	<b>27,9</b> cm	<b>29,8</b> cm	<b>32</b> cm
CODE	16S800	16S900**	16S958	16S1058**	16S1114	16S1214**
CASE PACK	2	2	2	2	2	2
EXT. RACK HEIGHT	26,7 cm	26,7 cm	30,8 cm	30,8 cm	34,9 cm	34,9 cm

#### **Base Rack Colors:**

110	119	151	163	167	168	184	186	414	416
Black	Sherwood Green	Soft Gray	Red	Brown	Blue	Beige	Navy Blue	Teal	Cranberry

**Extender Color:** Soft Grey (151). \*\*Compartment Extenders cannot be added. Personalization available. See Camrack personalization and color coding page. For a more accurate color representation, call your sales rep for actual color chips. Contact Customer Service for all special orders.



#### FULL SIZE CAMRACKS<sup>®</sup> FOR STEMWARE & TUMBLERS



9,84 cm



MAXIMUM Height	<b>9,2</b> cm	<b>11,4</b> cm	<b>13,3</b> cm	<b>15,5</b> cm	<b>17,4</b> cm	<b>19,6</b> cm
CODE	20\$318	20\$418**	20\$434	20\$534**	20\$638	20\$738**
CASE PACK	5	5	4	4	3	3
EXT. RACK HEIGHT	14,3 cm	14,3 cm	18,4 cm	18,4 cm	22,5 cm	22,5 cm
MAXIMUM Height	<b>21,5</b> cm	<b>23,8</b> cm	<b>25,7</b> cm	<b>27,9</b> cm	<b>29,8</b> cm	<b>32</b> cm
CODE	20\$800	20\$900**	20\$958	20\$1058**	20\$1114	20S1214**
CASE PACK	2	2	2	2	2	2
EXT. RACK HEIGHT	26,7 cm	26,7 cm	30,8 cm	30,8 cm	34,9 cm	34,9 cm

\*\*Compartment Extenders cannot be added.





MAXIMUM Height	<b>9,2</b> cm	<b>11,4</b> cm	<b>13,3</b> cm	<b>15,5</b> cm	<b>17,4</b> cm	<b>19,6</b> cm
CODE	25\$318	25S418**	25\$434	25\$534**	25\$638	25\$738**
CASE PACK	5	5	4	4	3	3
EXT. RACK HEIGHT	14,3 cm	14,3 cm	18,4 cm	18,4 cm	22,5 cm	22,5 cm
MAXIMUM Height	<b>21,5</b> cm	<b>23,8</b> cm	<b>25,7</b> cm	<b>27,9</b> cm	<b>29,8</b> cm	<b>32</b> cm
CODE	25\$800	25\$900**	25\$958	25S1058**	25\$1114	25S1214**
CASE PACK	2	2	2	2	2	2
EXT. RACK HEIGHT	26,7 cm	26,7 cm	30,8 cm	30,8 cm	34,9 cm	34,9 cm

\*\*Compartment Extenders cannot be added.



#### **30** COMPARTMENT

MAXIMUM Height	<b>9,2</b> cm	<b>13,3</b> cm	<b>17,4</b> cm	<b>21,5</b> cm	<b>25,7</b> cm	<b>29,8</b> cm
CODE	30S318	30\$434	30\$638	30\$800	30\$958	30S1114
CASE PACK	5	4	3	2	2	2
EXT. RACK HEIGHT	14,3 cm	18,4 cm	22,5 cm	26,7 cm	30,8 cm	34,9 cm



STOCK PRODUCTS & COLORS AVAILABLE IN OUR EUROPEAN WAREHOUSE

ALL CAMRACKS: (110), (119), (151), (163), (167), (168), (184), (186), (414), (416)

#### FULL SIZE CAMRACKS<sup>®</sup> FOR STEMWARE & TUMBLERS



#### **36** COMPARTMENT

MAXIMUM Height	<b>9,2</b> cm	<b>11,4</b> cm	<b>13,3</b> cm	15,5 cm	<b>17,4</b> cm	<b>19,6</b> cm
CODE	36S318	36S418**	36\$434	36S534**	36S638	36\$738**
CASE PACK	5	5	4	4	3	3
EXT. RACK HEIGHT	14,3 cm	14,3 cm	18,4 cm	18,4 cm	22,5 cm	22,5 cm
MAXIMUM Height	21,5 cm	<b>23,8</b> cm	<b>25,7</b> cm	<b>27,9</b> cm	<b>29,8</b> cm	<b>32</b> cm
CODE	36S800	36S900**	36S958	36S1058**	36S1114	36S1214**
CASE PACK	2	2	2	2	2	2
EXT. RACK HEIGHT	26,7 cm	26,7 cm	30,8 cm	30,8 cm	34,9 cm	34,9 cm

**6,2** cm MAXIMUM DIAMETER



#### **49** COMPARTMENT

MAXIMUM HEIGHT **9,2** cm 13,3 cm **17,4** cm 21,5 cm 25,7 cm 29,8 cm 49S638 49\$958 49S1114 CODE 49S318 49\$434 49\$800 CASE PACK 2 2 5 4 3 2 EXT. RACK HEIGHT 14,3 cm 18,4 cm 22,5 cm 26,7 cm 30,8 cm 34,9 cm

#### STOCK PRODUCTS & COLORS AVAILABLE IN OUR EUROPEAN WAREHOUSE

ALL CAMRACKS: (110), (119), (151), (163), (167), (168), (184), (186), (414), (416)



#### **Base Rack Colors:**



**Extender Color:** Soft Grey (151). \*\*Compartment Extenders cannot be added. Personalization available. See Camrack personalization and color coding page. For a more accurate color representation, call your sales rep for actual color chips. Contact Customer Service for all special orders.

#### HALF SIZE CAMRACKS® FOR STEMWARE & TUMBLERS

- Very effective for carrying less weight and for storing drinkware in space-restricted locations.
- Ideal for small under-counter glasswashers.





#### 8 COMPARTMENT

• • • • • • • • • • • • • • • • • • •						
MAXIMUM HEIGHT	<b>9,2</b> cm	<b>13,3</b> cm	<b>17,4</b> cm	<b>21,5</b> cm	<b>25,7</b> cm	<b>29,8</b> cm
CODE	8HS318	8HS434	8HS638	8HS800	8HS958	8HS1114
CASE PACK	5	4	3	2	2	2
EXT. RACK HEIGHT	14,3 cm	18,4 cm	22,5 cm	26,7 cm	30,8 cm	34,9 cm

**8,7** cm MAXIMUM DIAMETER

**10,3** cm MAXIMUM DIAMETER

#### **10** COMPARTMENT

MAXIMUM Height	<b>9,2</b> cm	<b>13,3</b> cm	<b>17,4</b> cm	<b>21,5</b> cm	<b>25,7</b> cm	<b>29,8</b> cm	
CODE	10HS318	10HS434	10HS638	10HS800	10HS958	10HS1114	
CASE PACK	5	4	3	2	2	2	
EXT. RACK HEIGHT	14,3 cm	18,4 cm	22,5 cm	26,7 cm	30,8 cm	34,9 cm	



#### **17** COMPARTMENT

**7,3** cm MAXIMUM DIAMETER



MAXIMUM Height	<b>9,2</b> cm	<b>13,3</b> cm	<b>17,4</b> cm	<b>21,5</b> cm	<b>25,7</b> cm	<b>29,8</b> cm		
CODE	17HS318	17HS434	17HS638	17HS800	17HS958	17HS1114		
CASE PACK	5	4	3	2	2	2		
EXT. RACK HEIGHT	14,3 cm	18,4 cm	22,5 cm	26,7 cm	30,8 cm	34,9 cm		

#### **Base Rack Colors:**

119











Sherwood Green

Beige

Navy Blue

Cranberry

Extender Color: Soft Grey (151). Personalization available. See Camrack personalization and color coding page. For a more accurate color representation, call your sales rep for actual color chips. Contact Customer Service for all special orders.

#### CAMRACK<sup>®</sup> FULL & HALF SIZE CUP RACKS

• Tilt feature drains water from mug or cup bases for quick and sanitary drying.

diameter	
	height

**16** COMPARTMENT 11,1 x 10,95 c DIMENSIONS

cm	MAXIMUM Height		<b>10,7</b> cm	<b>14,9</b> cm		
	CODE	16C258	16C414	16C578		
	CASE PACK	6	5	4		
	EXT. RACK HEIGHT	10,1 cm	14,3 cm	18,4 cm		



	<b>20</b> COMPARTMENT			
11,1 x 8,73 cm COMPARTMENT DIMENSIONS	MAXIMUM Height	<b>6,6</b> cm	<b>10,7</b> cm	
	CODE	20C258	20C414	
	CASE PACK	6	5	
distant de Lana	EXT. RACK HEIGHT	10,1 cm	14,3 cm	



**STOCK PRODUCTS & COLORS** AVAILABLE IN OUR EUROPEAN WAREHOUSE 16C258, 16C414, 16C578, 20C258,



#### 10,4 x 11,1 cm COMPARTMENT DIMENSIONS



8 COMPARTMENT	ſ
---------------	---

MAXIMUM Height	<b>6,6</b> cm	<b>10,7</b> cm
CODE	8HC258	8HC414
CASE PACK	6	5
EXT. RACK HEIGHT	10,1 cm	14,3 cm

#### **Glass and Cup Keepers**

- Raised ribs for easy draining and drying.
- Holds 20 glasses or 12 cups per layer.

#### Color: Beige (133).





DIMENSIONS



<b>IU</b> COMPARTMENT					
MAXIMUM Height	<b>6,6</b> cm	<b>10,7</b> cm			
CODE	10HC258	10HC414			
CASE PACK	6	5			
EXT. RACK HEIGHT	10,1 cm	14,3 cm			

Base Cup Rack Color: Soft Grey (151). Extender Color: Soft Grey (151). Personalization available. See Camrack personalization and color coding page. Contact Customer Service for all special orders.

10




Max. Glass Inside **Rim Diameter:** GK2000: 6,6 cm



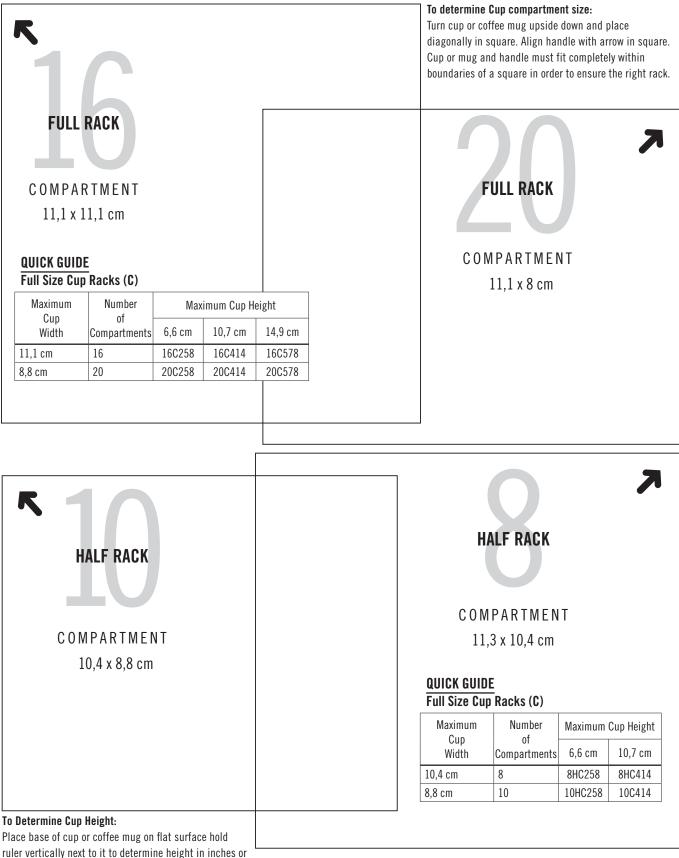
Max. Cup Inside **Rim Diameter:** KK1200: 7,4 cm

CODE	SIZE	CASE Pack
Glass Keepers		
GK2000 (Regal)	35,6 x 45,7 cm	12
Cup Keepers		
KK1200 (Regal)	35,4 x 45,4	12





#### **CAMRACK® CUP RACK REFERENCE GUIDE**



millimeters. If the height is greater than 108 mm,

additional 41 mm E2 and HE2 extenders may be ordered.

#### STORE AND TRANSPORT GLASSES & DISHES

#### **Camrack® Cover & Camdolly**®

- Use to cover and protect full size Camrack dishracks filled with clean dishware.
- When used with a Camdolly, creates a portable sanitary storage system that protects contents between uses.
- Eliminates the use of messy, wasteful plastic wrap or vinyl covers.

**STOCK PRODUCTS & COLORS AVAILABLE IN OUR EUROPEAN** WAREHOUSE DRC2020: (180)

CDR2020, CDR2020H: (151)



CAMDOLLY



**CAMDOLLY WITH HANDLE** 

		CODE	CDR2020	CDR2020H
	FULL RACK COVER	INTERIOR DIMENSIONS	53 x 53 cm	53 x 53 cm
CODE	DRC2020	EXTERIOR DIMENSIONS	54,5 x 54,5 x 20,5 cm	54,5 x 59,5 x 94 cm
EXTERIOR DIMENSIONS	50 x 50 x 2,4 cm	LOAD CAPACITY	159 kg	159 kg
Case Pack: 1 Color: Grey (180).		Case Pack: 1 Color: S	oft Grey (151). Casters: 10	cm casters, 4 swivel, no brake

#### Camrack IceExpress Glass Filler

- Dramatically reduces banquet set-up time.
- Fills 25 glasses with ice all at once.

CODE

25SWGF

Reduces	breakage	and	risk of	F
contamir	nation.			

• Ice falls directly into glasses with no spills or drips.

	_		
	ava	1	Ţ
1	HUTTO		
-	12	100	20

EXTERIOR DIM. WxDxH 50,8 x 50,8 x 3,18 cm

Case Pack: 1 Color: Black (110).

#### **SELECTING THE RIGHT CAMRACK**

Cambro offers multiple ways to help you quickly find the right Camrack:

#### 1. apps.cambro.com/Camracks

Select the item you are sizing. enter the measurements and quantity of the item, and the right Camrack will appear on the page.

#### 2. Cambro Catalog

Flip to the back of the catalog for a convenient stemware, glass and cup sizing reference guide.

#### 3. Cambro Sales Representatives

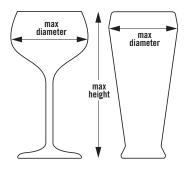
Contact your local Cambro representative or call Cambro Customer Service at 49-7022-90-100-0 to assist with specifying Camracks, dollies and covers that will fit your glasses and dishware.

#### 4. Cambro App

Find the right Camrack for your glassware by entering the height and maximum diameter of your glass.

#### **Choose the correct Camrack:**

- 1. Measure the **maximum diameter** of the glass (stemware or tumbler) to determine the number of compartments.
- 2. Measure the maximum height of the glass (stemware or tumbler) to the top edge of the rim to determine the compartment height.





Download the app at www.cambro.com/app or

App Sto

#### **CAMRACK® BASE RACKS**

- For pots, pans, bowls and large prep, service and display items.
- · Half racks work well for storing items at a wait station.

#### **STOCK PRODUCTS & COLORS** AVAILABLE IN OUR EUROPEAN WAREHOUSE

BR258, BR414, BR578, BR712: (110), (119), (151), (163), (184), (167), (168), (186), (414), (416) CRPHDG2878: (000)











3

#### **FULL SIZE BASE RACKS**

CODE

CASE PACK

6

	FULL BASE RACK	WITH 1 EXTENDER	WITH 2 EXTENDERS	WITH 3 EXTENDERS
CODE	BR258	BR414	BR578	BR712
INSIDE RACK HEIGHT	8,3 cm	12,4 cm	16,5 cm	20,6 cm
OUTSIDE RACK HEIGHT	10,1 cm	14,3 cm	18,4 cm	22,5 cm
CASE PACK	6	5	4	3



4

#### Hold Down Grid FULL SIZE HOLD DOWN GRID CODE CRPHDG2878 Keeps lightweight smallwares in Color: Gray (000). Case Pack: 6 place during wash cycle. Use on full size Camrack base or Flatware rack. BR414 with CRPHDG2878 **Base Rack Colors:** 110 16 18 Black<sup>3</sup> Red\* Blue\* Sherwood Soft Gray Brown Beige Navy Blue Teal\* Cranberry Green

5

\*Full size only. Extender Color: Soft Grey (151). Personalization available. See Camrack personalization and color coding page. For a more accurate color representation, call your sales rep for actual color chips. Contact Customer Service for all special orders.

#### CAMRACK<sup>®</sup> FULL SIZE PEG RACKS & TRAY RACK

#### Standard 9 x 9 Peg Rack

- Designed to wash varying sized plates, bowls, trays and plate covers.
- Standard peg racks hold:
  - Eighteen 25,4 cm plates
  - Twelve 30,5 cm plates
  - Twenty-seven 19 cm plates
  - or
  - Nine 36 x 46 cm trays.

#### Versatile 5 x 9 Peg Rack

- Holds standard plates in one direction or deep plates, bowls and plate covers in the other direction.
- 5 spacing configuration holds up to ten 25,4 cm bowls, deep plates, platters or plate covers.
- 9 spacing configuration holds up to:
  - Eighteen 25,4 cm plates
  - Twelve 30,5 cm plates
- Twenty-seven 19 cm plates
- or
  - Nine 36 x 46 cm trays.

#### **Open End Tray Rack**

- Holds cafeteria trays or full-size sheet pans.
- Open-ended on one side for easy placement and removal of trays of all lengths.
- Holds up to nine trays upright.

#### STOCK PRODUCTS & COLORS Available in our European Warehouse

PR59314, PR59500, PR314, OETR314: (151)



	9 X 9 Peg rack	9 X 9 PEG RACK With 1 Extender	5 X 9 Peg rack	5 X 9 PEG RACK With 1 Extender	OPEN END Tray rack
CODE	PR314	PR500	PR59314	PR59500	0ETR314*
INSIDE RACK HEIGHT	8,3 cm	12,4 cm	8,3 cm	12,4 cm	8,3 cm
OUTSIDE RACK HEIGHT	10,1 cm	14,3 cm	10,1 cm	14,3 cm	10,1 cm
CASE PACK	6	5	6	5	6

**Color:** Soft Gray (151). **Extender Color:** Soft Gray (151). **InStock Color:** Soft Gray (151). Personalization available. See Camrack personalization and color coding page. Contact Customer Service for all special orders. \*Extenders may be added to all Peg Racks except the OETR314.

#### **CAMRACK FULL & HALF SIZE FLATWARE RACKS & CYLINDER**

- 8 Compartment Basket fits into a Full or Half Size Base Rack. Wire handles slide down for easy storage.
- Flatware Cylinder fits into 9-Compartment Full Size Camrack and the Cambro Tray and Dish Cart, model TDCR12.

STOCK PRODUCTS & COLORS AVAILABLE IN OUR EUROPEAN WAREHOUSE

FR258, 8FB434, 8FBNH434: (151)



	FULL FLATWARE Rack	HALF FLATWARE Rack	8 COMPARTMENT HALF Flatware basket	8 COMPARTMENT HALF Flatware basket	FLATWARE Cylinder
CODE	FR258	HFR258	8FB434* With Handles	8FBNH434* No Handles	FWC56
INSIDE RACK HEIGHT	6,7 cm	6,7 cm	12 cm	12 cm	Wide 11,4 cm
OUTSIDE RACK HEIGHT	10,1 cm	10,1 cm	18,4 cm	18,4 cm	High 14 cm
CASE PACK	6	6	6	6	12

Color: Soft Gray (151). Extender Color: Soft Gray (151). InStock Color: Soft Gray (151). Flatware Cylinder Color: White (148). Personalization available. See Camrack personalization and color coding page. Contact Customer Service for all special orders. \*Extenders cannot be added.

#### THE CAMRACK<sup>®</sup> COMPONENT SYSTEM

The Camrack System offers several choices for ordering the right Camracks now and as your needs change. Please consult with your sales representative or Cambro Customer Service for all special ordering and assembly directions.

#### **Choose Between:**

- 1. A complete selection of pre-assembled, ready to use Camracks listed in our catalog; or
- 2. Custom built special order Camracks for specific needs; or
- 3. Individual Camrack components for distributors to stock and build racks as needed.

#### **Base Rack Colors:**

Sherwood Green (119), Soft Grey (151), Brown (167), Beige (184), Navy Blue (186), Cranberry (416), Black (110)\*, Red (163)\*, Blue (168)\*, Teal (414)\*

Base Cup Rack Color: Soft Grey (151). Flatware Rack Color: Soft Gray (151). Extender Color: Soft Grey (151).

Personalization available.

STOCK PRODUCTS & COLORS AVAILABLE IN OUR EUROPEAN WAREHOUSE

9E1, 9E2, 16E1, 16E2, 16E4, 16E5, 20E2, 20GE1, 20GE2, 20GE4, 20GE5, 25E1, 25E2, 25E4, 25E5, 30GE1, 30GE2, 36E1, 36E2, 36E4, 36E5, 49E1, 49E2, 16C258, 20C258: (151) BR258: (110), (119), (151), (163), (184), (167), (168), (186), (414), (416) E3: (151)





**BR** = Full Size Base Rack

HBR = Half Size Base Rack



E1 = Full Size Full Drop **Compartment Extender** 



**HE1** = Half Size Full Drop

**Compartment Extender** 



 $\mathbf{E2} = Full Size Half Drop$ Compartment Extender



**HE2** = Half Size Half Drop



E3 = Full Size Open Compartment Extender Extender



**HE3** = Half Size Open Extender

EVTEDIOR



**E4** = Full Size Full Drop Compartment Extender



**E5** = Full Size Half Drop Compartment Extender

Only E3 extenders may be added to E4's and E5's.

#### **Camracks Components**

CODE         DESCRIPTION         DIMENSIONS         COMPARTMENT         HEIGHT           Full Size Base Racks         BR258*         Full Base Rack         500 x 500 x 101 mm         457 x 457 mm         67 mm           Half Size Base Racks         Half Size Base Racks         500 x 250 x 101         464 x 213         67           HBR258         Half Base Rack         500 x 250 x 101         464 x 213         67           Full Size Base Cup Racks         500 x 500 x 101         111 x 111         67           20C258         20-Compartment Full Cup Rack         500 x 500 x 101         111 x 89         67           Half Size Base Cup Racks         Full Size Base Cup Racks         500 x 500 x 101         111 x 89         67	CASE Pack
Half Size Base Racks           HBR258         Half Base Rack         500 x 250 x 101         464 x 213         67           Full Size Base Cup Racks         500 x 500 x 101         111 x 111         67           16C258         16-Compartment Full Cup Rack         500 x 500 x 101         111 x 89         67	
HBR258         Half Base Rack         500 x 250 x 101         464 x 213         67           Full Size Base Cup Racks         500 x 500 x 101         111 x 111         67           16C258         16-Compartment Full Cup Rack         500 x 500 x 101         111 x 111         67           20C258         20-Compartment Full Cup Rack         500 x 500 x 101         111 x 89         67	6
Full Size Base Cup Racks           16C258         16-Compartment Full Cup Rack         500 x 500 x 101         111 x 111         67           20C258         20-Compartment Full Cup Rack         500 x 500 x 101         111 x 89         67	
16C258         16-Compartment Full Cup Rack         500 x 500 x 101         111 x 111         67           20C258         20-Compartment Full Cup Rack         500 x 500 x 101         111 x 89         67	6
20C258         20-Compartment Full Cup Rack         500 x 500 x 101         111 x 89         67	
	6
Half Size Base Cup Racks	6
8HC258         8-Compartment Half Cup Rack         500 x 250 x 101         105 x 113         67	6
10HC258         10-Compartment Half Cup Rack         500 x 250 x 101         105 x 89         67	6
Full Size Full Drop Extenders – E1 and GE1	
9E1         9-Compartment Full Drop Extender         499 x 499 x 51         150 x 150         41	12
16E1         16-Compartment Full Drop Extender         499 x 499 x 51         111 x 111         41	12
20GE1         20-Compartment Full Drop Extender         499 x 499 x 51         98 x 98         41	12
25E1         25-Compartment Full Drop Extender         499 x 499 x 51         89 x 89         41	12
30GE1         30-Compartment Full Drop Extender         499 x 499 x 51         79 x 79         41	12
36E1         36-Compartment Full Drop Extender         499 x 499 x 51         73 x 73         41	12
49E1         49-Compartment Full Drop Extender         499 x 499 x 51         62 x 62         41	12

Full Base Racks are covered by U.S. Patent D 412,607. Half Base Racks are covered by U.S. Patent D 404,176. \*Full size only.

#### THE CAMRACK<sup>®</sup> COMPONENT SYSTEM

CODE	DESCRIPTION	EXTERIOR Dimensions	COMPARTMENT	INSIDE RACK Height	CASE Pack
Full Size Ha	alf Drop Extenders – E2 and GE2				
9E2	9-Compartment Half Drop Extender	499 x 499 x 51 mm	150 x 150 mm	41 mm	12
16E2	16-Compartment Half Drop Extender	499 x 499 x 51	111 x 111	41	12
20E2	20-Compartment Half Drop Extender (for cups only)	499 x 499 x 51	111 x 89	41	12
20GE2	20-Compartment Half Drop Extender	499 x 499 x 51	98 x 98	41	12
25E2	25-Compartment Half Drop Extender	499 x 499 x 51	89 x 89	41	12
30GE2	30-Compartment Half Drop Extender	499 x 499 x 51	79 x 79	41	12
36E2	36-Compartment Half Drop Extender	499 x 499 x 51	73 x 73	41	12
49E2	49-Compartment Half Drop Extender	499 x 499 x 51	62 x 62	41	12
Full Size O	pen Extender – E3				
E3	Open Extender	499 x 499 x 51	457 x 457	41	12
Full Size Fi	ull Drop Extenders – E4				
16E4	16-Compartment Full Drop Extender	499 x 499 x 51	111 x 111	41	12
20GE4	20-Compartment Full Drop Extender	499 x 499 x 51	98 x 98	41	12
25E4	25-Compartment Full Drop Extender	499 x 499 x 51	89 x 89	41	12
36E4	36-Compartment Full Drop Extender	499 x 499 x 51	73 x 73	41	12
Full Size Ha	alf Drop Extenders – E5				
16E5	16-Compartment Half Drop Extender	499 x 499 x 51	111 x 111	41	12
20GE5	20-Compartment Half Drop Extender	499 x 499 x 51	98 x 98	41	12
25E5	25-Compartment Half Drop Extender	499 x 499 x 51	89 x 89	41	12
36E5	36-Compartment Half Drop Extender	499 x 499 x 51	73 x 73	41	12
Half Size F	ull Drop Extenders – HE1				
8HE1	8-Compartment Full Drop Extender	502 x 252 x 51	105 x 113	41	12
10HE1	10-Compartment Full Drop Extender	502 x 252 x 51	105 x 89	41	12
17HE1	17-Compartment Full Drop Extender	502 x 252 x 51	74 diameter	41	12
Half Size H	alf Drop Extenders – HE2				
8HE2	8-Compartment Half Drop Extender	502 x 252 x 51	105 x 113	41	12
10HE2	10-Compartment Half Drop Extender	502 x 252 x 51	105 x 89	41	12
17HE2	17-Compartment Half Drop Extender	502 x 252 x 51	74 diameter	41	12
Half Size O	pen Extender – HE3				
HE3	Open Extender	502 x 252 x 51	464 x 213	41	12

Base Rack Colors: Sherwood Green (119), Soft Gray (151), Brown (167), Beige (184), Navy Blue (186), Cranberry (416), Black (110)\*, Red (163)\*, Blue (168)\*, Teal (414)\*. Base Cup Rack Color: Soft Gray (151). Extender Color: Soft Gray (151). \*Color available in full size only. All extenders are available in Soft Gray (151). All pre-assembled racks ship with Soft Gray (151) extenders. PlateSafe Grid Color: Gray (000).



#### STOCK PRODUCTS & COLORS AVAILABLE IN OUR EUROPEAN WAREHOUSE

9E1, 9E2, 16E1, 16E2, 16E4, 16E5, 20E2, 206E1, 20GE2, 20GE4, 20GE5, 25E1, 25E2, 25E4, 25E5, 30GE1, 30GE2, 36E1, 36E2, 36E4, 36E5, 49E1, 49E2, 16C258, 20C258: (151) BR258: (110), (119), (151), (163), (184), (167), (168), (186), (414), (416) E3: (151)

#### PERSONALIZED CAMRACKS®

- Personalize Camracks to identify contents at a glance for accurate inventory control and selection.
- Hot stamp a custom logo, information or standard content symbols, and/or descriptions on two opposite, diagonal sides of any rack.
- Pre-printed clips (up to 4 per rack) can be ordered factory installed for an additional charge.

# es of

#### IMPRINT COLOR-WHITE

#### HOW TO ORDER A SAMPLE

- 1. Contact your local Cambro rep to complete and submit a sample request form to Cambro.
- 2. Select rack size, code and color. Imprint color - white only.
- 3. Choose process A) Hot Stamp or B) Camrack Clips
- Indicate location of hot stamp and or clip on rack. Maximum hot stamp imprint size is W 102 x H 31,7 mm. Maximum hot stamp imprinting thickness per solid letter or logo should be no more than 102 mm wide.
- 5. If selecting process A with a custom hot stamp, provide ready to use artwork, digital format only. Sample request form must be submitted to Cambro PRIOR to artwork being sent. If artwork is incomplete, graphic support services are available for \*\*per hour.

#### 6. Submit Artwork

E-mail artwork to your Cambro Rep or direct to Cambro at letsgetpersonal@cambro.com. Title e-mail subject with logo name and provide contact info. File dimensions: 100% reproduction size, 300dpi resolution. File type:

Adobe<sup>®</sup> Illustrator<sup>®</sup>, Photoshop<sup>®</sup>. **File format:** jpeg, tiff, and eps. Or mail digital artwork to: CEL - Attn: C.E.L. Customer Service. Kelterstrasse 51 72669 Unterensingen, Germany.

- 7. Questions regarding artwork? Tel: (49)7022-90-100-0; Ireland Tel: 1800 509 046; for UK Tel: 0800 587 0057 or Fax: (49)7022-90-100-19.
- 8. Sample Approval Signed approval form must be included with purchase order for processing. This form is included with each sample.

#### PERSONALIZATION CHARGES

One Time Plate Charge	
Set-Up Charge	
Sample Charge	
Imprint Charge	

\*\*for custom hot stamp only \*\* \*\* \*\*per side, 2 sides max.

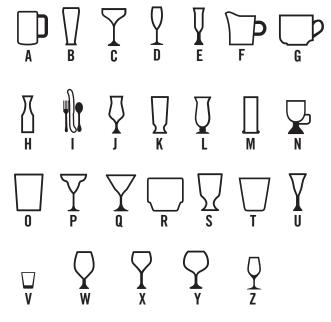
#### FOR CLIPS

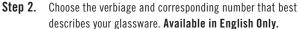
Drinkware or PlateSafe®, pre-printed \*\*each

\*\*Contact your Cambro representative for pricing.

#### STANDARD HOT STAMP SYMBOLS AND/OR DESCRIPTIONS

**Step 1.** Choose a symbol and corresponding letter that best fits your glassware.





1.	Beer	13. Flatware	25. Rocks (Tumbler Style)
2.	Beer Mug	14. Goblet	26. Sherry
3.	Pilsner	15. Grande	27. Shot Glass
4.	Brandy	16. Hi-Ball	28. Sorbet
5.	Champagne	17. Hurricane	29. Water (Footed Style)
6.	Champagne Flute	18. Iced Tea	30. Water (Tumbler Style)
7.	Coffee Mug	19. Irish Coffee	31. White Wine
8.	Collins	20. Juice	32. Wine
9.	Cordial	21. Margarita	33. Red Wine
10	. Creamer	22. Martini	34. Port
11	. Cup	23. Old Fashion	
12	. Decanter	24. Rocks (Footed Style)	

Step 3. Select hot stamp color. Choose from white, black, red or blue.

#### HOT STAMP OPTIONS





CUSTOM LOGO AND/OR TEXT

STANDARD SYMBOL AND DESCRIPTION





STANDARD SYMBOL ONLY

STANDARD DESCRIPTION ONLY

#### CAMRACK<sup>®</sup> EXTENDER ID CLIP

- The industry's only 4-in-1 glassware management system makes inventory management quick and easy.
- Made of ABS, these clips are virtually unbreakable, and designed to withstand the high heat of commercial dishwashers.

• An economical and sustainable

solution to discarding existing

racks or labeling with markers, tape or wall placards.

• Snap ID clips onto existing racks or have factory installed with new Camrack orders, up to 4 per rack, placed on the left only on each side as shown in image. Contact your Cambro representative for pricing.



**PRE-PRINTED CLIPS\*** (Available in 6-packs only, no broken bags.) **FACTORY INSTALLED CLIPS\*** 

\*Contact your Cambro representative for pricing.

		CODE
$\square$	Beer	CECBE6000
	Beer Mug	CECBM6000
$\mathbf{\nabla}$	Brandy	CECBR6000
Y	Champagne	CECCH6000
7	Champagne Flute	CECCF6000
$\bigcirc$	Coffee Mug	CECCM6000
	Collins	CECCL6000
Ţ	Cordial	CECC06000
$\square$	Creamer	CECCR6000
$\bigcirc$	Cup	CECCP6000
Δ	Decanter	CECDC6000
	Flatware	CECFL6000

		CODE
$\mathbf{Y}$	Goblet	CECG06000
$\nabla$	Grande	CECGR6000
$\prod$	Hi-Ball	CECHB6000
Ŭ	Hurricane	CECHU6000
	Iced Tea	CECIT6000
	Irish Coffee	CECIC6000
	Juice	CECJU6000
Y	Margarita	CECMG6000
Y	Martini	CECMT6000
	Old Fashion	CECOF6000
$\prod$	Pilsner	CECPI6000
$\mathbf{Y}$	Red Wine	CECRW6000

		CODE
$\sum$	Rocks (Footed Style)	CECRF6000
	Rocks (Tumbler Style)	CECRT6000
Y	Sherry	CECSH6000
	Shot Glass	CECSG6000
Y	Sorbet	CECSB6000
$\mathbf{Q}$	Water (Footed Style)	CECWF6000
	Water (Tumbler Style)	CECWT6000
$\sum$	White Wine	CECWW6000
$\mathbf{Y}$	Wine	CECWI6000
Q	Port	CECP06000
		CECBL6000

Blank Clip

#### STOCK PRODUCTS & COLORS AVAILABLE IN OUR EUROPEAN WAREHOUSE

CECG06000, CECJU6000, CECMG6000, CECMT6000, CECOF6000, CECRW6000, CECWW6000, CECBE6000, CECCF6000, CECBL6000

#### **CAMDOLLIES**<sup>®</sup>

- Use to easily transport multiple products in house and/or off site.
- Reduce employee lifting and carrying, reducing possible injury.
- Made of extremely durable plastic that will not dent, crack, rust or corrode.
- Heavy-duty casters maneuver easily over all types of terrain.
- · For heavy transport needs, select models with handles and rear Big Wheels.

Colors: Coffee Beige (157),
Dark Brown (131), Black (110),
Slate Blue (401).
CDR2020, CDR2020H Color:
Soft Gray (151).

#### **Caster Type** A: 12,7 cm Casters: 2 fixed, 2 swivel,

- 1 with brake. B: 7,6 cm Casters: 4 swivel, no brakes.
- C: 25,4 cm Rear Big Wheels, 2 front
- 12,7 cm swivel casters, 1 with brake.
- D: 8,9 cm Casters: 4 swivel, no brakes.

#### Available Parcel Carrier Delivery: CDR2020, CDR2020H, CD2020, CD1420, CD2028, CD1313, CD1327, CD100, CD160, CD200, CD300, CD400, CD1826PDB, 2030UT & 400STP.

#### Camdollies Case Pack: 1

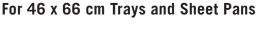
#### \*CDR2020H Not NSF Listed.

#### **STOCK PRODUCTS & COLORS** AVAILABLE IN OUR EUROPEAN WAREHOUSE

CDR2020, CDR2020H: (151)

#### For Dish Racks EXTERNAL DIM. W x D x H





INTERIOR DIM. W x D 46 x 66 cm Holds: UPC101 136 kg A CAPACITY CASTER TYPE (NSF.	EXTERNAL DIM. W x D x H			50,	8 x 80 x 97,2 cm	
136 kg A (NSE)	INTERIOR DIM. W x D		46	x 66 cm		
(NSF.)	Holds: UF	PC101				
		U 1	<b>A</b> CASTER TYPE	NSE		



EXTERNAL D	I <b>M</b> . W x D x H	59,7 x 82,6 x 93 cm	
INTERIOR DIM. W x D		47 x 66 cm	
Holds: UPC10	)1		-
<b>136 kg</b> CAPACITY	<b>C</b> CASTER TYPE	NSE.	



EXTERNAL DIM. W x D x H		56,5 x 65,7 x 93,7 cm
INTERIOR DIM. W x D		51,5 x 51,5 cm
Also Holds: 2	50LCD, 350LC	D, 500LCD, 1000LCD
159 kg	В	

CAPACITY





CD2020H

For Pizza Dough Boxes

Also See Pizza Dough Boxes page 167

EXTERNAL DIM. W x D x H 50,5 x 71 x 26 cm INTERIOR DIM. W x D 44,5 x 64,5 cm Holds: DB18263CW, DB18266CW, DB18263P



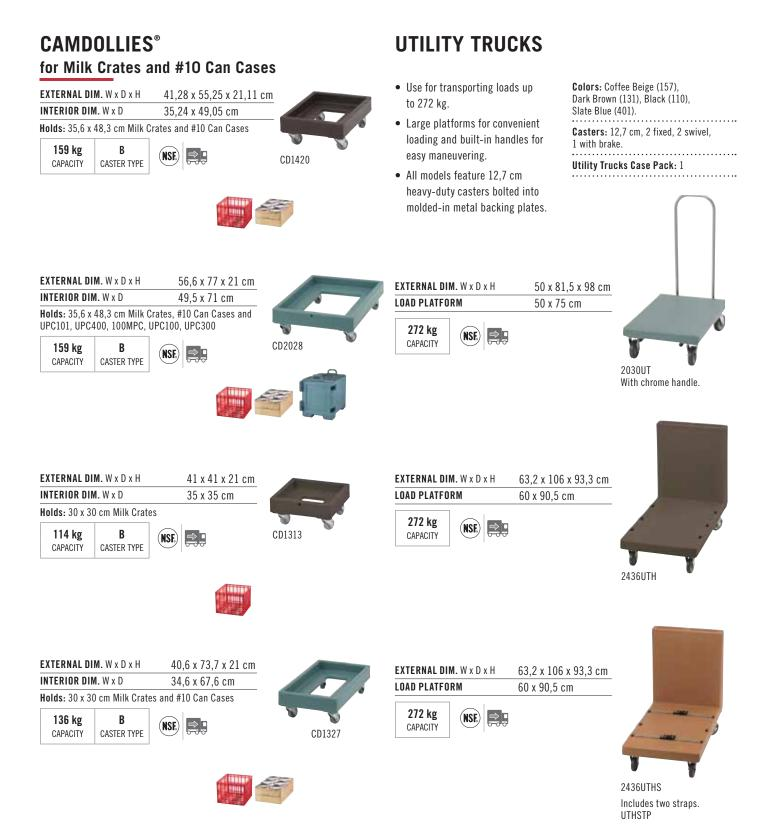


CD1826PDB Optional strap available.

INTERIOR DI	M.WxD	52 x 52,5 cm	_
Also Holds: 2	250LCD, 350LCI	), 500LCD	_
159 kg CAPACITY	<b>C</b> CASTER TYPE	NSF.	

For Camcarriers® and CamtainersEXTERNAL DIM. W x D x H50 x 73 x 27 cmINTERIOR DIM. W x D44 x 66,5 cm	S®	EXTERNAL DIM. W x D x H         61 x 89,5 x 93 cm           INTERIOR DIM. W x D         56 x 72,5 cm	111
Holds: 100MPC, UPC100, UC250, UC500, 250LCD, 350LCD, 500LCD.	N B	Holds: 1826MTC.	0
136 kg     A       CAPACITY     CASTER TYPE	CD100	159 kg A CAPACITY CASTER TYPE NSE	CD1826MTC
	1 To T		600
EXTERNAL DIM. W x D x H 50 x 84 x 92 cm		<b>EXTERNAL DIM</b> . W x D x H 70 x 88,5 x 93,5 cm	
INTERIOR DIM. W x D 45 x 67,5 cm		INTERIOR DIM. W x D 55,5 x 72,5 cm	
Holds: 100MPC, UC250, UC500, 250LCD, 350LCD, 500LC	.D.	Holds: 1826MTC.	
159 kg A CAPACITY CASTER TYPE NSE		159 kg C CAPACITY CASTER TYPE	
	CD100H		CD1826MTCHB
EXTERNAL DIM. W x D x H         60 x 83,5 x 93 cm           INTERIOR DIM. W x D         44,5 x 68 cm	THI	<b>EXTERNAL DIM.</b> W x D x H 48,5 x 76,5 x 92 cm <b>INTERIOR DIM.</b> W x D 43 x 59 cm	_1_1_
Holds: 100MPC, UPC100, UC250, UC500, 250LCD,		Holds: 300MPC, 1318MTC, UC1000, 1000LCD,	
350LCD, 500LCD.		UPC300, 1318CC.	100
159 kg C CAPACITY CASTER TYPE NSE		159 kg A CAPACITY CASTER TYPE	
	<b>V</b>		
	CD100HB		CD300H
<b>EXTERNAL DIM</b> . W x D x H 42 x 62 x 26,5 cm	_	EXTERNAL DIM. W x D x H 60 x 76 x 92 ci	m
INTERIOR DIM. W x D 36 x 56 cm	1 1 1	INTERIOR DIM. W x D 44 x 60 cm	<b>新日田田</b> 田
Holds: UPC140, UPC160, UPC180, UPCS140, UPCS140, UPCS160, UPCS180, UPCS160.		Holds: 300MPC, 1318MTC, UC1000, 1000LCD, UPC300, 1318CC.	
	V V		
136 kg     A       CAPACITY     CASTER TYPE	CD160	CAPACITY CASTER TYPE	
			CD300HB
<b>EXTERNAL DIM</b> . W x D x H 49 x 65 x 26,5 cm		<b>EXTERNAL DIM</b> . W x D x H 53 x 70 x 23 cm	
<b>INTERIOR DIM.</b> W x D 43 x 59 cm		INTERIOR DIM. W x D         46 x 63,5 cm	
Holds: 300MPC, 1318MTC, UC1000, 1000LCD,	18	Holds: UPC400, UPCS400, UPCH400.	N N
UPC300, 1318CC.	CD300	136 kg A (NSF.)	CD400
159 kg     A       CAPACITY     CASTER TYPE		CAPACITY CASTER TYPE	Shown with
			Optional Strap.
	<b>V</b>	STOCK PRODUCTS & COLORS AVAILABLE IN OUR	

**STOCK PRODUCTS & COLORS AVAILABLE IN OUR EUROPEAN WAREHOUSE** (D300: (401) (D400: (110), (401)



#### Camdolly® Strap for CD400 and CD1826PDB Camdollies



#### TRAY & DISH CARTS / TRAY & SILVERWARE CART

#### Tray & Dish Cart

- Open storage compartment holds a wide variety of plates and trays.
- Use with or without detachable cutlery rack. Cutlery rack includes 12 each flatware cylinders.
- Made of easy-to-clean polyethylene that won't rust, peel or corrode.
- Molded-in handles and heavy-duty swivel casters ease maneuvering.

**Colors:** Slate Blue (401), Coffee Beige (157), Dark Brown (131), Granite Gray (191), Granite Green (192), Black (110).

#### **15,2 cm Casters:** All swivel, 2 with brake.

Maximum load capacity: 227 kg. Vinyl cover included. Not NSF listed.





CODE	DESCRIPTION	EXTERIOR DIM. L x W x H
TDCR12	Cart & rack combination	97 x 58 x 105 cm
TDC2029*	Cart only	97 x 56,5 x 87
CR12	Cutlery rack only	84 x 58 x 23
FWC56	Flatware cylinder	<b>W</b> 11,4 x <b>H</b> 14
Coop Dook 1	EWCEC Coop Dook 10	

Case Pack: 1 FWC56 Case Pack: 12 \*TDC2029 is not available in Black (110).

Adjustable Tray & Dish Cart

- Use to store a wide variety of plates and trays.
- Move two adjustable dividers into position easily to secure trays and plates.
- Made of durable polyethylene that cushions plates and trays to prevent chipping.
- Easy to clean and won't dent, rust, chip or break.

Colors: Black (110), Slate Blue (401), Coffee Beige (157), Dark Brown (131), Granite Grey (191), Granite Green (192). 15.2 cm Casters: All swivel.

2 with brake. Maximum load capacity: 227 kg.

Vinyl cover included. Not NSF listed.





**AVAILABLE IN OUR EUROPEAN** 

WAREHOUSE TDC30: (191)

CODE	DESCRIPTION	EXTERIOR DIMENSIONS L x W x H	NUMBER OF Dividers	PLATES Per Column	TRAYS Per column
TDC30	Adjustable cart	59 x 99 x 88 cm	2	Approximately 45-60	80 Trays: 36 x 46 cm

Case Pack: 1

#### Tray & Silverware Cart

- Use to neatly organize trays and accessories for self-service.
- Includes 4 each 1/3 size and 4 each 1/6 size, 10 cm deep, clear Camwear® food pans to hold flatware, napkins and non-perishable condiments. 1/3 size, 10 cm deep holds 100 knives, 100 spoons or 80 forks.

Colors: Slate Blue (401), Coffee Beige (157), Dark Brown (131), Granite Gray (191), Granite Green (192), Black (110). 15,2 cm Casters: All swivel, 2 with brake. Maximum load capacity: 227 kg. Vinyl cover included. Not NSF listed. STOCK PRODUCTS & COLORS Available in our European Warehouse TC1418: (401)



CODE	DESCRIPTION	EXTERIOR DIM. L x W x H	MAXIMUM TRAY SIZE	TRAY Capacity
TC1418	Cart w/pans	82 x 54 x 116 cm	36 x 46 cm	180-200 in two stacks

# COMPACT (COMPACT ADJUSTABLE ADJUSTABLE DISH CADDY R-SERIES (Compact of the second seco

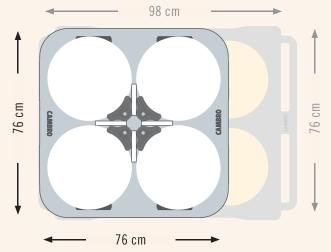


Securely Store & Transport Round Dishes From 11,7 to 33 cm<sup>+</sup> <sup>+</sup> Note: Cannot be used to store square, rectangular or oval plates.

## **Storage Capacities**

Unit holds between 45 & 60 dishes per stack, based on dish size

Compared to the Cambro ADC33 Model



#### **Adjustable Towers**

can accommodate almost any configuration, keeping your dishware secure during transport.



Case Pack: 1 Color: Black (110), Slate Blue (401), Dark Brown (131) \* Ships in 2 separate cartons. \*\* Ships in 2 separate cartons.

\*\* Ships in 3 separate cartons.

#### **COMPACT ADJUSTABLE DISH CADDY S-SERIES**

- Space saving design holds dishes of various sizes without compromising capacity.
- Lightweight, easy to maneuver and access from all four sides.

**Color:** Speckled Gray (480). **12,7 cm Casters:** 2 rigid, 2 swivel with brake.

Note: Cannot be used to store square, rectangular or oval plates. Compact Adjustable Dish Caddy is covered by U.S. Patent 10,321,778 B2. CamLever<sup>™</sup> Tower is covered by U.S. Patent D844, 928 S and D852,450 S.





#### Holds plates and bowls from 11,7 to 30,5 cm

Column storage height - 52,1 cm.



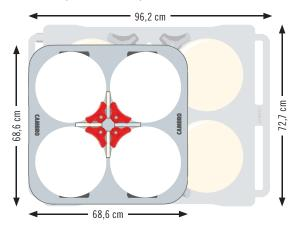
Conveniently move and secure CamLever Towers from the top.

Holds 11,7-30,5 cm round plates/bowls only.

Smooth surface with rounded corners is easy to keep clean.

Gain 30% More Floor Space

Compact Adjustable Dish Caddy compared to Standard Adjustable Dish Caddy S-Series.



#### **CamLever Tower**

ADCSCT4 DESCRIPTION: CamLever Tower - 4 Each OVERALL DIMENSIONS W x D x H: 6,7 x 11,1 x 59,7 cm Case Pack: 4



Conveniently install additional CamLever Towers to convert the ADCSC to an ADCSC8PKG (8-tower) or an ADCSC12PKG (12-tower) model, holding new dish sizes.

Molded-in handles on 4 sides.

Maximum load capacity: 227 kg.

Single molded body made of heavy-duty, durable polyethylene won't rust, crack, dent or chip.



Includes protective storage cover with 7,6 x 12,7 cm inventory and/or event identification top pocket.

## **COMPACT ADJUSTABLE DISH CADDY S-SERIES**



#### Model: ADCSC, 4 Towers



Plate sizes: 23,5 to 30,5 cm diam. Stacks of Plates: 4 Total Capacity: 280

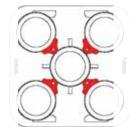


Plate sizes: 22,9 cm diam. Stacks of Plates: 5 Total Capacity: 350

#### Model: ADCSC8PKG, 8 Towers



Plate sizes: 19,7 to 22,2 cm diam. Stacks of Plates: 5 Total Capacity: 350

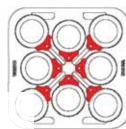


Plate sizes: 14,6 to 19,1 cm diam. Stacks of Plates: 8 Total Capacity: 560



ADCSC DESCRIPTION: Adjustable Dish Caddy, 4 Towers PLATE SIZE RANGE (ROUNDS): 22,9-30,5 cm **OVERALL DIMENSIONS** W x D x H: 68,6 x 68,6 x 80,7 cm Case Pack: 1 Ships in 1 box.



DESCRIPTION: Adjustable Dish Caddy, 8 Towers PLATE SIZE RANGE (ROUNDS): 14,6-22,2 cm **OVERALL DIMENSIONS** W x D x H: 68,6 x 68,6 x 80,7 cm Case Pack: 1 Ships in 2 boxes.



ADCSC12PKG DESCRIPTION: Adjustable Dish Caddy, 12 Towers PLATE SIZE RANGE (ROUNDS): 11,7-14 cm OVERALL DIMENSIONS W x D x H: 68,6 x 68,6 x 80,7 cm

Plate sizes: 11,7 cm diam. Stacks of Plates: 16 Total Capacity: 1,120

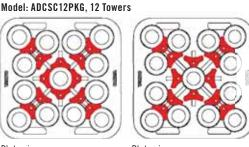


Plate sizes: 12,1 to 13,3 cm diam. Stacks of Plates: 13 Total Capacity: 910

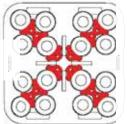


Plate sizes: 14 cm diam. Stacks of Plates: 13 Total Capacity: 910

**STOCK PRODUCTS & COLORS AVAILABLE IN OUR EUROPEAN WAREHOUSE** ADCSC. ADCSC8PKG. ADCSC12PKG, ADCSCT4: (480)

Case Pack: 1 Ships in 3 boxes.

## STANDARD ADJUSTABLE DISH CADDY S-SERIES

- Store one size dish or a combination of different sizes in a single caddy.
- Features easy-to-adjust column towers.

#### Single Size Plate Storage



Plate sizes: Ø 23,5 cm to 33 cm 4 Columns (60 each) Total Capacity: 240



Plate sizes: Ø 18,42 cm to 23,5 cm 6 Columns (60 each) Total Capacity: 360

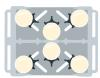


Plate sizes: Ø 13,79 cm to 18,42 cm 6 Columns (45 each) Total Capacity: 270




Plate sizes: 11,75 to 13,34 cm 10 columns: (45 each) Total Capacity: 450

#### **Mixed Size Plate Storage**



 $2\ Columns:$  ø 23,5 cm to 33 cm (60 each) 5 Columns: ø 11,75 to 13,34 cm (45 each) Total Capacity: 345



3 Columns: ø 18,42 cm to 23,5 cm (60 each) 5 Columns: ø 11,75 to 13,34 cm (45 each) Total Capacity: 405

Colors: Black (110), Slate Blue (401), Speckled Grey (480), Dark Brown (131). Casters: Two 12,7 cm, swivel with brakes and two 25,4 cm easy wheels. Vinyl cover included. Not NSF listed.



Holds plates and bowls from 11,7 to 33 cm

STOCK PRODUCTS & COLORS AVAILABLE IN OUR EUROPEAN WAREHOUSE

ADCS: (110), (401), (480)

MAXIMUM LOAD CAPACITY 227 kg.

EASY TO MANEUVER Ergonomic molded-in handles on both ends.

> HOLDING CAPACITY 49,5 cm storage columns hold 45-60 plates per stack.

**EXTREMELY DURABLE** Heavy duty polyethylene construction protects china from chipping. Won't chip, crack or rust.

**REAR WHEELS** 25,4 cm non-marking Easy Wheels.



**TOWERS** Adjust from the bottom.

**FRONT CASTERS** 12,7 cm swivel with brake.

**STABLE & SECURE** 1,27 cm rod from top to bottom of divider.



Vinyl cover included with every dolly for sanitary storage.



2 Columns: Ø 18,42 cm to 23,5 cm (60 each) 2 Columns: Ø 14,6 cm to 18,42 cm (45 each) 4 Columns: Ø 11,75 to 13,34 cm (45 each) Total Capacity: 390

CODE	ADCS	
NUMBER OF TOWERS	6	
PLATES PER COLUMN	Approximately 45-60	
OVERALL DIMENSIONS W x L x H 73 x 96 x 81 cm		
<b>Case Pack:</b> 1 Plate size range from 11,7 to 33 cm.		

## ADC33 ADJUSTABLE DISH CADDY

- Unlimited versatility with fully adjustable tower dividers.
- Safely store plates, bowls, platters and trays of assorted shapes and sizes.
- Ergonomic, durable and easy to maneuver.

Colors: Dark Brown (131), Slate Blue (401). 15 cm Casters: 4 swivel with brake and 1 center rigid. Sanitary vinyl cover included. Cover not NSF listed. 



CODE	ADC33
NUMBER OF DIVIDERS	6
PLATES PER COLUMN	Approximately 45-60
OVERALL DIMENSIONS W x L x H	76,2 x 98,43 x 90,17 cm

Case Pack: 1

**STOCK PRODUCTS & COLORS** AVAILABLE IN OUR EUROPEAN WAREHOUSE

ADC33: (401)

Holds dinnerware from 11 to 33 cm

ADC33 is not available from

City of Industry, California U.S.A.

make the ADC33 compact and comfortable to handle.

Ergonomic handles built flush into either side wall



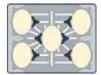
15.24 cm swivel casters with brakes at each corner.



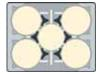
6 Dividers: 4 stacks (11-33 cm) Rounds



12 Dividers: 6 stacks (15,2-20,3 cm) Squares or Rounds



6 Dividers: 5 stacks (29,2 x 21,9 cm) Ovals



6 Dividers: 4 stacks (11-33 cm) Rounds + 1 stack (17.5-30 cm) Rounds



4 Dividers: 1 stack (35-73,6 cm) long x up to (59,9 cm) wide Oval trays



6 Dividers: 4 stacks Custom Plates



6 Dividers: 6 stacks (20,3-29,2 x 12,7-21,9 cm) Ovals

even when fully loaded.



6 Dividers: 4 stacks Ovals (29,2 x 21,9 cm); 1 stack 40,6 cm Round Tray



4 Dividers: 4 stacks (25-28,8 cm) Squares



8 Dividers: 6 stacks (20,3 cm) Medium Squares



6 Dividers: 5 stacks (24-27,9 cm) Squares



6 Dividers: 2 stacks (33,7 cm) Large Rounds, 1 stack (25,4 cm) Medium Squares, 1 stack (29,2 cm) Large Squares, 1 stack (29,2 x 21,9 cm) Medium Ovals



## POKER CHIP "FIXED" NON ADJUSTABLE DISH CADDIES

- Dividers are molded into the body in a standard poker chip design.
- Made of durable polyethylene that protects plates from chipping.
- Rear big wheels and front swivel casters provide smooth maneuvering.
- Open access from two sides for easy loading and unloading.
- Molded-in handles on both ends for easy transporting.

Standard Caddy Colors: Black (110), Slate Blue (401),Dark Brown (131), Granite Gray (191). Versa Caddy Colors: Black (110), Dark Brown (131), Speckled Gray (480).

**Casters:** 12,7 cm swivel with brakes and two25,4 cm Easy Wheels.

Loading Capacity: 227 kg.

/inyl cover included. Not NSF listed.
DCS950 is covered by U.S. Patent D 603,120 S. DCS1125 is covered by J.S. Patent D 625,894.





#### **Standard Dish Caddies**



DC575 PLATE SIZE RANGE (ROUNDS): 14,6 cm STACKS PER CADDY: 6 PLATES PER STACK: 45-60 OVERALL DIMENSIONS W x L x H: 83 x 60 x 81 cm Case Pack: 1



DC700 PLATE SIZE RANGE (ROUNDS): 14,9-17,8 cm STACKS PER CADDY: 6 PLATES PER STACK: 45-60 OVERALL DIMENSIONS W x L x H: 83 x 60 x 81 cm Case Pack: 1



DC825 PLATE SIZE RANGE (ROUNDS): 18,1-21 cm STACKS PER CADDY: 4 PLATES PER STACK: 45-60 OVERALL DIMENSIONS W x L x H: 73 x 60,5 x 81,5 cm Case Pack: 1

STOCK PRODUCTS & COLORS AVAILABLE IN OUR EUROPEAN

WAREHOUSE



DC1225 PLATE SIZE RANGE (ROUNDS): 28,9-31,1 cm STACKS PER CADDY: 4 PLATES PER STACK: 45-60 OVERALL DIMENSIONS W x L x H: 83 x 70 x 81,5 cm Case Pack: 1

#### Versa Dish Caddies



DCS950
PLATE SIZE RANGE (ROUNDS): 21,3-24,1 cm
<b>PLATE SIZE RANGE</b> (SQUARES): 18,4-20,5 cm
STACKS PER CADDY: 5
PLATES PER STACK: 45-60
OVERALL DIMENSIONS W x L x H: 69 x 78 x 81 cm
Case Pack: 1



DCS1125
PLATE SIZE RANGE (ROUNDS): 24,4-28,6 cm
PLATE SIZE RANGE (SQUARES): 21,3-24,1 cm
STACKS PER CADDY: 4
PLATES PER STACK: 45-60
OVERALL DIMENSIONS W x L x H: 69 x 78 x 81 cm
Case Pack: 1



## **CAMBOX® BUSSING BOXES**





DIM. W x L x H 28,9 x 52 x 9,5 cm Colors: Black (110), Dark Brown (131). Case Pack: 12

CODE







38,6 x 51,2 x 17,6 cm

2115CBCP

CODE	21155CBR	21157CBR	1722CBR
DESCRIPTION	Cambox	Cambox	Cambox
DIM. W x L x H	38,7 x 51,4 x 12,5 cm (incl. handle)	38,6 x 51,2 x 17,6 cm	42,9 x 55,6 x 12,1 cm
COVER	2115CBCR	2115CBCR	1722CBCP
Case Pack: 12	Colors: Black (110), Dark Brown (131). (NSF.)		

Polyethylene CODE 912CBP 415CBP 1120CBP 1520CBP & 1520CBPF\* DESCRIPTION Utility Box Cutlery Box Four compartment cutlery box Cambox DIM. W x L x H 11,3 x 36 x 10,3 cm 23 x 30,6 x 13 cm 28,9 x 52 x 9,5 cm 38,9 x 50,6 x 12,5 cm COVER 1520CBCP

Case Pack: 12 Colors: Black (110), Dark Brown (131), Light Grey (180). \*1520CBPF is identical to our current 1520CBP except the internal surface is flat.



38,7 x 51,4 x 12,5 cm (incl. handle)

2115CBCP

Case Pack: 12 Colors: Black (110), Dark Brown (131), Light Grey (180).

39,7 x 52 x 12,4 cm

DIM. W x L x H

COVER

Box Covers				
CODE	1520CBCP	1722CBCP	2115CBCP	2115CBCR
FITS	1520CBP	1722CBR, 1722CBP	21155CBP, 21157CBP	21155CBR, 21157CBR
DIM. W x L	40,6 x 52 cm	44 x 56,8 cm	39,4 x 52 cm	39,4 x 52 cm
Case Pack: 12 Color	: White (148). (NSE)			



42,9 x 55,6 x 12,1 cm

1722CBCP

## SERVICE CART PRO

- Ideal for front or back of house foodservice operations.
- Optional Quick Connect Bins provide extra storage while keeping items sanitary.
- Ergonomic, recessed handles are molded into both ends of the cart for easy maneuvering and a smaller footprint.
- Durable, one-piece polyethylene construction. Easy to clean.
- Shelves feature raised ridges to protect surface against heat.

Colors: Black (110), Dark Brown (131), Charcoal Gray (615). Total weight capacity: 272 kg, 90,7 kg per shelf. Patent Pending



#### STOCK PRODUCTS & COLORS AVAILABLE IN OUR EUROPEAN WAREHOUSE

SC337: (615) QCSB, QCTB: (110)

Top Shelf interior

**Note:** In-Stock items in a very limited quantities. The items will not be airfreighted if out of stock.



Middle and Bottom Shelf interior dimensions: 87,1 x 55,1 x 25,8 cm.

Heavy-duty, non-marking 15,2 cm plate casters.

EXTERIOR DIM. L x W x H CODE DESCRIPTION Service Cart Pro SC337 Standard Service Cart Casters: 2 rigid, 2 swivel with brake 105,4 x 60,3 x 94,3 cm SC337S Standard Service Cart Casters: 4 swivel with brake 105,4 x 60,3 x 94,3 **Optional Accessories** QCSB Small Quick Connect Bin 40,6 x 17,8 x 30,9 QCTB Large Quick Connect Bin 40,6 x 17,8 x 54 Case Pack: 1









QCTB

QCSB

## **KD SERVICE CART AND KD UTILITY CART**

- Versatile, durable and economically-priced carts.
- Marine rails and lightly-textured polypropylene shelves keep contents in place.
- Aluminum uprights ensure stability.
- Ships "knocked down" to minimize shipping costs.
- Easy to assemble.





CODE

DESCRIPTION

CASTER DIA./TYPE

OVERALL DIM. L x D x H

SHELF DIM. L x D x H

LOAD CAPACITY

Case Pack: 1

BC331KDTC, BC331KDSH: (110)



Large Utility Cart

80 x 52 x 29,8 cm

180 kg

12,7 cm, 4 swivel, no brake

101,6 x 54 x 95,25 cm



Small Service Cart

83,5 x 41 x 96,5 cm

62 x 40 x 30 cm

136 kg

10,2 cm, 4 swivel, no brake



camguard ANTIMICROBIAL HANDLES

Shown with optional shelf panels on single shelf.

Optional Accessories			
CODE	BC331KDTC	BC331KDSH	BC340KDP
DESCRIPTION	30 L Trash container	9,5 L Silverware holder	Single Shelf Panel Set for KD Large Utility Cart 1 side, 2 ends
<b>DIM.</b> W x D x H	33 x 24 x 56 cm	33 x 24 x 18,5 cm	80,3 x 45 x 29,8 cm
Case Pack: 1			

Case Pack: 1



## SERVICE CARTS

- All-purpose versatile, durable and dependable workhorses.
- Ideal for use on the receiving dock or setting up and bussing tables.
- Made of one-piece, polyethylene with molded-in handles and shelves.
- Choose from models with open or enclosed sides.

**Open Carts** 



#### BC225 CASTER DIA./TYPE:

7,6 cm, 2 fixed, 2 swivel, 1 w/brake **OVERALL DIMENSIONS** L x D x H: 71 x 41 x 82 cm **SHELF DIMENSIONS** L x D x H: 56 x 39,5 x 29 cm **LOAD CAPACITY**: 159 kg

Case Pack: 1



**Colors:** Black (110), Slate Blue (401), Dark Brown (131), Coffee Beige (157),

BC225, BC2254S, BC11TC and BC1115SH

can be shipped by parcel carrier.

Granite Grey (191).

(NSE)

 BC2254S

 CASTER DIA./TYPE:

 7,6 cm, 4 swivel, 1 w/brake

 OVERALL DIMENSIONS L x D x H:

 71 x 41 x 82 cm

 SHELF DIMENSIONS L x D x H:

 56 x 39,5 x 29 cm

 LOAD CAPACITY: 159 kg

 Case Pack: 1





12,7 cm, 2 fixed, 2 swivel, 1 w/brake

**OVERALL DIMENSIONS** L x D x H:

SHELF DIMENSIONS L x D x H:

LOAD CAPACITY: 227 kg.

BC230

CASTER DIA./TYPE:

84,5 x 51 x 88 cm

69 x 49,5 x 29 cm

Case Pack: 1



 BC2304S

 CASTER DIA./TYPE:

 12,7 cm, 4 swivel, 1 w/brake

 OVERALL DIMENSIONS L x D x H:

 84,5 x 51 x 88 cm

 SHELF DIMENSIONS L x D x H:

 69 x 49,5 x 29 cm

 LOAD CAPACITY: 227 kg.

Case Pack: 1





BC235
CASTER DIA./TYPE: 12,7 cm, 2 fixed, 2 swivel, 1 w/brake
<b>OVERALL DIMENSIONS</b> L x D x H: 95 x 55 x 88 cm
<b>SHELF DIMENSIONS</b> L x D x H: 79 x 52 x 29 cm
LOAD CAPACITY: 227 kg.
Case Pack: 1

#### BC2354S CASTER DIA./TYPE: 12,7 cm, 4 swivel, 1 w/brake OVERALL DIMENSIONS L x D x H: 95 x 55 x 88 cm SHELF DIMENSIONS L x D x H: 79 x 52 x 29 cm LOAD CAPACITY: 227 kg. Case Pack: 1

# Enclosed Carts



SHELF DIMENSIONS L x D x H: 69 x 46,5 x 29 cm LOAD CAPACITY: 227 kg. Case Pack: 1



BC3304S	
CASTER DIA./TYPE: 12,7 cm, 4 swivel,1 w/brake	
<b>OVERALL DIMENSIONS</b> L x D x H: 84,5 x 51 x 88 cm	
SHELF DIMENSIONS L x D x H: 69 x 46,5 x 29 cm	
LOAD CAPACITY: 227 kg.	
Case Pack: 1	

#### Optional Accessories

CODE	BC11TC*	BC1115SH*	
DESCRIPT	42 L Trash container	6,6 L Silverware holder	
DIMENSIONS W x D x H	35 x 20,6 x 53,7 cm	36,8 x 15,2 x 13,7 cm	
One Deak 1 *DOIITO & DOIIIICU will get \$1 KD Comise on Utility Conte			

Case Pack: 1\*BC11TC & BC1115SH will not fit KD Service or Utility Carts.BC11TC & BC1115SH are available in Black (110) and Dark Brown (131).





BC1115SH



When we say Shelving for Life, we mean it. All Camshelving<sup>®</sup> storage systems are designed to withstand the toughest conditions and the harshest environments. With our lifetime warranty against rust and corrosion, only Cambro offers SHELVING for LIFE<sup>™</sup>.



Cambro storage and transportation products that support safe food handling.



Fit for food products



Dishwasher Safe



**NSF**.

COMPONENT

Products that meet the

NSF International criteria for

sanitation and cleanability.



Cadmium-free products

HACCP

Products that help meet HACCP guidelines.



Recyclable polypropylene



Certifies products approved by Technischer Überwachungs-Verein. (Technical Inspection Association)



Antimicrobial protection permanently molded into shelf plates to inhibit the growth of mold, fungus and bacteria.

Camshelving® is covered under the following U.S. Patents:

D498,664 S, D508,646 S, D512,867 S, D623,929 S, D624,764 S, D648,582 S, D630,935 S, D648,159 S, D651,433 S, D648,160 S, D697,391 S, D727,715 S, D728,347 S, D728,348 S, D707,994 S, D739,989 S, D663,912 S, D736,488 S, D739,989 S, D760,519 S, D841, 273 S, D828, 145 S, D827, 421 S US 6,981,45482

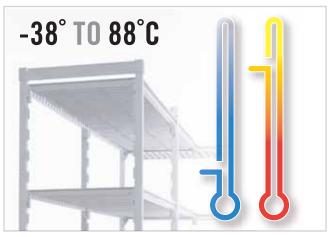
# CANSHELVING for LIFE

#### KEY FEATURES OF ALL CAMSHELVING SERIES



**Rust and Corrosion Free** Backed by a lifetime warranty against rust and corrosion. All Camshelving is impervious

to harsh chemicals and salt water.



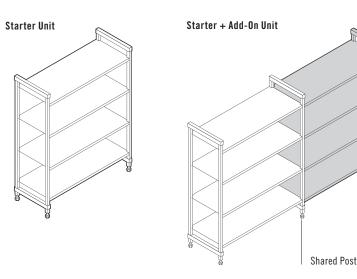
#### All Environments

Camshelving is designed to withstand all extreme storage applications and temperatures.

Coolers
 Freezers
 Dry Storage
 Utility

#### Maximized Space Utilization

Shelving units are designed to be interconnected, without compromising weight-bearing capacity, all while maximizing usable storage space.



## PREMIUM series ELEMENTS series BASICS PLUS series



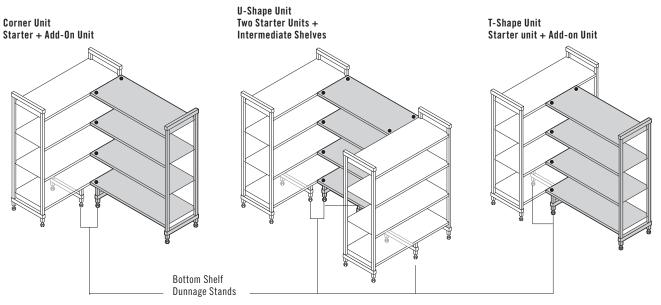
#### **Easy to Clean**

Camshelving easily wipes clean or shelf plates can go through the dishwasher. Camguard® antimicrobial shelf plates inhibit the growth of harmful bacteria and microbes.



#### Easy to Assemble & Adjust

Units ship with preassembled frames to speed up installation. Each shelf can be easily and independently adjusted.



Convert unusable space into continuous, easy-access storage areas with corner connectors. Corner connectors are for use only with shelves 680 - 1280 mm long.

## **CAMSHELVING® SERIES BUYERS GUIDE**

All Camshelving lines offer a lifetime warranty against rust and corrosion for shelf plates, posts and traverses.

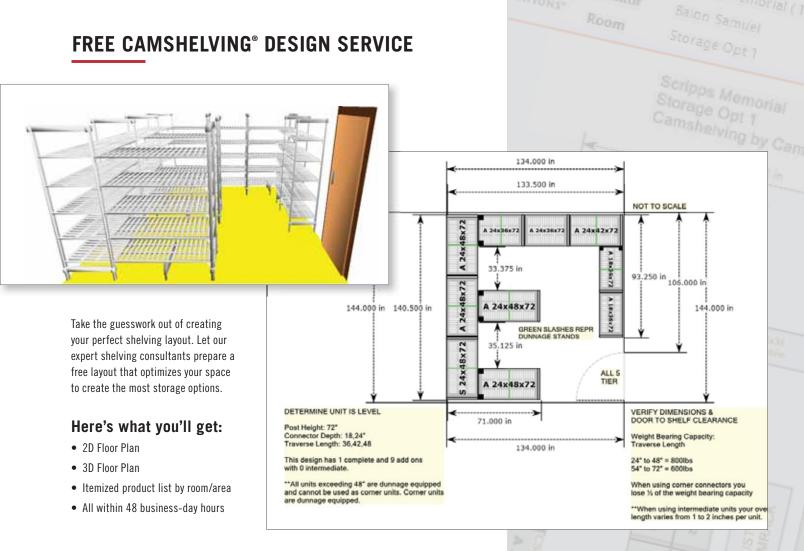






	a allan			
	PREMIUM series	<b>ELEMENTS</b> series	BASICS PLUS series	
Shelf Depths	300, 400, 500, 600 mm	360, 460, 540, 610 mm	360, 460, 540, 610 mm	
Shelf Lengths	680, 780, 880, 980, 1080, 1180, 1280, 1380, 1480, 1580, 1680, 1780 mm	610, 765, 915, 1070, 1220, 1375, 1525, 1830 mm	765, 915, 1070, 1220, 1375, 1525mm	
Post Heights	Stationary: 1700, 1800, 2140 mm	Stationary: 765, 915, 1070, 1220 mm	Stationary: 1630, 1830, 2140 mm	
	<b>Mobile:</b> 1790 mm (includes casters)	<b>Mobile:</b> 1778, 1980 mm (includes casters)		
Weight-Bearing Capacity	<b>Stationary Unit:</b> 200 kg per shelf, 800 kg per unit.	<b>Stationary Unit:</b> 365 kg per shelf, 910 kg per unit.	<b>Stationary Unit:</b> 190 kg per shelf, 800 kg per unit.	
Premium (based on 680 - 1280 mm length)	Mobile Unit: 340 kg per unit.	Mobile Unit: 340 kg per unit.	<b>Corner Unit:</b> 130 kg per shelf,	
Elements (based on 610 - 1220 mm length) Basics Plus (based on 765 - 1220 mm length)	<b>Corner Unit:</b> 180 kg per shelf, 810 kg per unit. (2 dunnage stands required)	<b>Corner Unit:</b> 185 kg per shelf, 820 kg per unit. (2 dunnage stands required)	590 kg per unit. (2 dunnage stands required)	
Shelf Plates	Interchangeable with Elements Series. Features Camguard® antimicrobial.	Interchangeable with Premium Series. Features Camguard antimicrobial.	Not interchangeable with Premium of Elements Series.	
Mobility	Available in Mobile and High Density Storage System.	Available in Mobile.	Not available.	
Assembly	Quickest and easiest to assemble due to molded-in dovetails.	Simple to assemble. Contains separate dovetails that must be attached to the post.	Simple to assemble. Contains separate dovetails that must be attached to the post.	
ACCESSORIES				
Bottom Shelf Dunnage Stand	<i>v</i>	<ul> <li>✓</li> </ul>	V	
Shelf Rails	V	V	V	
Vertical Drying and Storage Cradle (Trays / Cutting Boards / Lids)	V	V	V	
Dome Drying and Storage Cradle	V	V	V	
Angled Drying and Storage Cradle	V	V	V	
Ultimate #10 Can Rack	V	V		
Shelf Divider Panel	V	V	V	
Shelf Divider Bar (for Food Pans or Food Boxes)	~	V		
Single Shelf Sheet Pan/Tray Rack	<ul> <li>✓</li> </ul>	V	V	
Single Shelf Security Cage	<i>v</i>	V	V	
Full Wrap Security Cage	¥			





#### It's Simple! To Get Started, Please Provide:

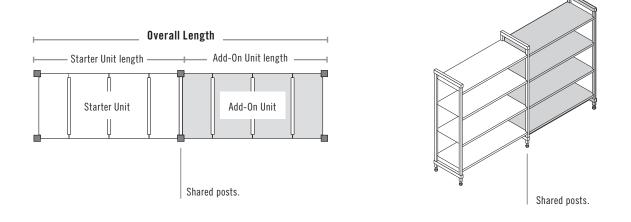
- Project Name
- Storage Room Type (freezer / cooler)
- Room(s) Dimensions (L x W x H)
- Doorway / Entryway Location & Dimension
- Obstructions (condenser / pipes)
- Additional Preferences / Requirements



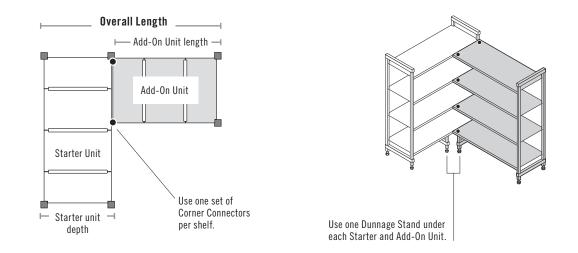
Request a Free 3D Shelving Layout

### **CAMSHELVING® SERIES OVERALL LENGTH** – QUICK REFERENCE GUIDE

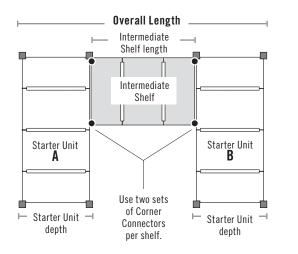
Straight Unit: Starter Unit + Add-On Unit with Shared Posts

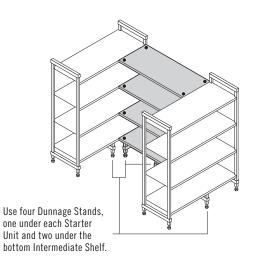


Corner Unit: Starter Unit + Add-On Unit with Corner Connectors



U-Shape Unit: Two Starter Units + Intermediate Shelves with Corner Connectors





#### Straight Unit: Starter Unit + Add-On Unit with Shared Posts

PREMIUM SERIES				ELEMENTS SERIES				BASICS PLUS SERIES							
STARTER & Add-on Unit	STARTER Unit Actu Length	AL	ADD-ON Unit Actu Length	AL	OVERALL Length	STARTER Unit Actua Length	L	ADD-ON Unit Actu Length	AL	OVERALL Length	STARTER Unit Actu Length	AL	ADD-ON Unit Actu/ Length	AL	OVERALL Length
600 mm	680 mm	+	635 mm	=	1315 mm	610 mm	+	559 mm	=	1169 mm	765 mm	+	718 mm	=	1483 mm
700	780	+	735	=	1515	765	+	712	=	1477	915	+	870	=	1785
800	880	+	835	=	1715	915	+	864	=	1779	1070	+	1023	=	2093
900	980	+	935	=	1915	1070	+	1016	=	2086	1220	+	1175	=	2395
1000	1080	+	1035	=	2115	1220	+	1169	=	2389	1375	+	1328	=	2703
1100	1180	+	1135	=	2315	1375	+	1321	=	2696	1525	+	1480	=	3005
1200	1280	+	1235	=	2515	1525	+	1474	=	2999	1830	+	1785	=	3615
1300	1380	+	1335	=	2715	1830	+	1778	=	3608					
1400	1480	+	1435	=	2915										
1500	1580	+	1535	=	3115										
1600	1680	+	1635	=	3315										

#### **Corner Unit:** Starter Unit + Add-On Unit with Corner Connectors

=

3515

1735

+

1700

1780

PREMIUM SERIES					PREMIUM SERIES				PREMIUM SERIES						
ADD-ON Unit	ADD-ON Unit Actu Length	JAL	STARTER Unit Depth		OVERALL Length	ADD-ON Unit Actu Length	AL	STARTER Unit Depth		OVERALL Length	ADD-ON Unit Actu Length	AL	STARTER Unit Depth		OVERALL Length
600 mm	655 mm	+	400 mm	=	1035 mm	655 mm	+	500 mm	=	1155 mm	655 mm	+	600 mm	=	1255 mm
700	755	+	400	=	1135	755	+	500	=	1255	755	+	600	=	1355
800	855	+	400	=	1235	855	+	500	=	1355	855	+	600	=	1455
900	955	+	400	=	1335	955	+	500	=	1455	955	+	600	=	1555
1000	1055	+	400	=	1435	1055	+	500	=	1555	1055	+	600	=	1655
1100	1155	+	400	=	1535	1155	+	500	=	1655	1155	+	600	=	1755
1200	1255	+	400	=	1635	1255	+	500	=	1755	1255	+	600	=	1855
	ELI	EMENT	S / BASICS F	PLUS S	ERIES	ELEMENTS / BASICS PLUS SERIES			<b>ELEMENTS / BASICS PLUS SERIES</b>						
610	585	+	*458	=	1045	585	+	*534	=	1119	585	+	*610	=	1195
765	737	+	458	=	1200	737	+	534	=	1271	737	+	610	=	1347
915	889	+	458	=	1350	889	+	534	=	1423	889	+	610	=	1499
1070	1042	+	458	=	1505	1042	+	534	=	1576	1042	+	610	=	1652
1220	1194	+	458	=	1655	1194	+	534	=	1728	1194	+	610	=	1804

610 mm unit not available in Camshelving Basics Plus Series. \*Actual depth.

#### **U-Shape Unit:** Two Starter Units + Intermediate Shelves with Corner Connectors

			DIEO
PK	EMIU	M 2F	RIES

INTERMEDIATE Shelf	INTERMEDI Shelf Act Length		400 MM DE Starter Unit A+B	OVERALL Length	
800 mm	830 mm	+	800 mm	=	1630 mm
900	930	+	800	=	1730
1000	1030	+	800	=	1830
1100	1130	+	800	=	1930
1200	1230	+	800	=	2030

#### **ELEMENTS / BASICS PLUS SERIES**

INTERMEDIATE Shelf	INTERMEDI Shelf Act Length		460 MM DE Starter Unit A+B	PTH	OVERALL Length
915 mm	864 mm	+	*915 mm	=	1779 mm
1070	1016	+	915	=	1931
1220	1169	+	915	=	2084
	*Actual dep				

#### PREMIUM SERIES

INTERMED Shelf Act Length		500 MM DEP Starter Unit A+B	OVERALL Length		
830 mm	+	1000 mm	=	1830 mm	
930	+	1000	=	1930	
1030	+	1000	=	2030	
1130	+	1000	=	2130	
1230	+	1000	=	2230	

#### **ELEMENTS / BASICS PLUS SERIES**

INTERMED Shelf Act Length		540 MM DEF Starter Unit A+B	PTH	OVERALL Length		
864 mm	+	*1067 mm	=	1931 mm		
1016	+	1067	=	2083		
1169	+	1067	=	2236		

#### PREMIUM SERIES

INTERMEDI Shelf Act Length		600 MM DEP Starter Unit A+B	OVERALL Length	
830 mm	+	1200 mm	=	2030 mm
930	+	1200	=	2130
1030	+	1200	=	2230
1130	+	1200	=	2330
1230 +		1200	1200 =	

#### **ELEMENTS / BASICS PLUS SERIES**

INTERMED Shelf Act Length		610 MM DEF Starter Unit A+B	OVERALL Length		
864 mm	+	*1220 mm	=	2084 mm	
1020	+	1220	=	2236	
1170 +		1220 =		2389	

## CAMSHELVING® **PREMIUM** series

STATIONARY | MOBILE | HIGH DENSITY

## WHY CHOOSE PREMIUM?

In high volume foodservice operations with frequent deliveries and constant loading and off-loading of products, stability, strength and sanitary storage should never be compromised. Premium Series does precisely what it was designed to do – hold the heaviest products with the roughest handling, in any environment. It is also the easiest to clean and adjust.



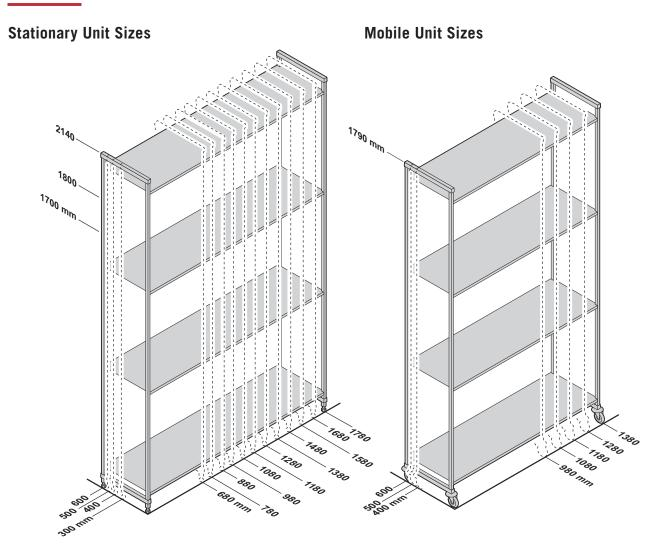


ELLEGRINO PELLEGRINO

Posts, Traverses, Shelf Plates, Dunnage Stand Saddle, Post Connectors, Corner Connectors, Floor Fastener, Wall Fastener, Identification Tags, Single Shelf Security Cage, Tray Slide Rack, Ultimate #10 Can Rack, Shelf Divider Bars, High Density Track and Extension Kits are not NSF Listed.

Only available from Cambro European Logistics (CEL), Germany and Cambro Özay Turkey.

## **CAMSHELVING® PREMIUM SERIES**



#### **Weight Bearing Capacity**

Weight must be evenly distributed across the entire shelf.

		0NIT LENGTH 680 – 1280 MM	1380 - 1780 MM
SINGLE UNIT	Unit only	800 kg (TUV)	600 kg (TUV)
	Shelf only	200 (TUV)	150 (TUV)
	Unit with dunnage stand*	980	740
	Bottom shelf with dunnage stand*	380	290
CORNER UNIT***	Unit only	810	—
with 2 dunnage	Shelf only	180	_
stands required	Bottom shelf with dunnage stands*	270	_
MOBILE UNIT	Unit only**	340	



TUV CERTIFICATION WEIGHT BEARING CAPACITY

\*Dunnage Stands add stability and increase weight bearing capacity on bottom shelf only. Highly recommended for Starter Units 1380 mm and longer, all Corner Units, U-Shape Units and units specified for heavier loads. (See Overall Length Quick Reference Guide).

\*\*Due to the weight bearing capacity of casters, maximum weight load on an entire Mobile Unit is 340 kg.

\*\*\* Corner connectors are for use only with shelves 680 - 1280 mm long.



<b>V4</b> 4-Shelf Vented Stationary Starter and Add-On Units					5-Shelf Ve Starter and	nted Stationa I Add-On Unit	ry s	
-	HEIGHTS	DEPTHS	LENGTHS	-	HEIGHTS	DEPTHS	LENG	THS
	2	4	12		2	4	12	2
	1700 mm	300 mm	680 mm 1280 mm		1700 mm	300 mm	680 m	m 1280 mm
	1800	400	780 1380		1800	400	780	1380
		500	880 1480			500	880	1480
		600	980 1580			600	980	1580
			1080 1680				1080	1680
			1180 1780				1180	1780

## **S4** 4-Shelf Solid Stationary Starter and Add-On Units

HEIGHTS	DEPTHS	LENGT	HS
2	4	12	
1700 mm	300 mm	680 mm	1280 mm
1800	400	780	1380
	500	880	1480
	600	980	1580
		1080	1680
		1180	1780

#### **4-Shelf Vented and Solid** VS4 Stationary Starter and Add-On Units (3 vented + 1 solid)

HEIGHTS	DEPTHS	LENGT	HS
2	4	12	
1700 mm	300 mm	680 mn	n 1280 mm
1800	400	780	1380
	500	880	1480
	600	980	1580
		1080	1680
		1180	1780

## 4-Shelf Vented Mobile Starter Units

HEIGHT*	DEPTHS	LENGTHS
1	3	5
1790 mm	400 mm	980 mm
	500	1080
	600	1180
		1280
		1380

## **S4** 4-Shelf Solid Mobile Starter Units

HEIGHT*	DEPTHS	LENGTHS
1	3	5
1790 mm	400 mm	980 mm
	500	1080
	600	1180
		1280
		1380

\* Includes 127 mm casters.

PREMIUM SERIES

700

mm

HEIGHT

## V4PKG **4-SHELF VENTED UNITS**

Starter units include 2 post kits and 4 shelf kits. Units ship complete in 6 boxes.

Add-On units include 1 post kit and 4 shelf kits. Units ship complete in 5 boxes.

CODE

MPA4617V4PKG

MPA4717V4PKG

MPA4817V4PKG

MPA4917V4PKG

MPA41117V4PKG

MPA41217V4PKG

MPA41317V4PKG

MPA41417V4PKG

MPA41517V4PKG

MPA41617V4PKG

MPA41717V4PKG

MPA6617V4PKG

MPA6717V4PKG MPA6817V4PKG

MPA6917V4PKG

MPA61017V4PKG

MPA61117V4PKG

MPA61217V4PKG

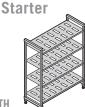
MPA61317V4PKG

MPA61417V4PKG

MPA61517V4PKG

MPA61617V4PKG

ALL SIZES: (490)





DIMENSIONS

400 x 735 x 1700

400 x 835 x 1700

400 x 935 x 1700

400 x 1135 x 1700

400 x 1235 x 1700

400 x 1335 x 1700

400 x 1435 x 1700

400 x 1535 x 1700

400 x 1635 x 1700

400 x 1735 x 1700

600 x 635 x 1700 mm

600 x 735 x 1700

600 x 835 x 1700

600 x 935 x 1700

600 x 1035 x 1700

600 x 1135 x 1700

600 x 1235 x 1700

600 x 1335 x 1700

600 x 1435 x 1700

600 x 1535 x 1700

600 x 1635 x 1700

MPA61717V4PKG 600 x 1735 x 1700

DxLxH

MPA41017V4PKG 400 x 1035 x 1700

#### 400 mm DEPTH

CODE	DIMENSIONS D x L x H
MPU4617V4PKG	400 x 680 x 1700 mm
MPU4717V4PKG	400 x 780 x 1700
MPU4817V4PKG	400 x 880 x 1700
MPU4917V4PKG	400 x 980 x 1700
MPU41017V4PKG	400 x 1080 x 1700
MPU41117V4PKG	400 x 1180 x 1700
MPU41217V4PKG	400 x 1280 x 1700
MPU41317V4PKG	400 x 1380 x 1700
MPU41417V4PKG	400 x 1480 x 1700
MPU41517V4PKG	400 x 1580 x 1700
MPU41617V4PKG	400 x 1680 x 1700
MPU41717V4PKG	400 x 1780 x 1700

#### 500 mm DEPTH

MPU5617V4PKG	500 x 680 x 1700 mm
MPU5717V4PKG	500 x 780 x 1700
MPU5817V4PKG	500 x 880 x 1700
MPU5917V4PKG	500 x 980 x 1700
MPU51017V4PKG	500 x 1080 x 1700
MPU51117V4PKG	500 x 1180 x 1700
MPU51217V4PKG	500 x 1280 x 1700
MPU51317V4PKG	500 x 1380 x 1700
MPU51417V4PKG	500 x 1480 x 1700
MPU51517V4PKG	500 x 1580 x 1700
MPU51617V4PKG	500 x 1680 x 1700
MPU51717V4PKG	500 x 1780 x 1700

#### 600 mm DEPTH

600 x 680 x 1700 mm
600 x 780 x 1700
600 x 880 x 1700
600 x 980 x 1700
600 x 1080 x 1700
600 x 1180 x 1700
600 x 1280 x 1700
600 x 1380 x 1700
600 x 1480 x 1700
600 x 1580 x 1700
600 x 1680 x 1700
600 x 1780 x 1700

MPA5617V4PKG 500 x 635 500 x 735 MPA5717V4PKG MPA5817V4PKG 500 x 835 MPA5917V4PKG 500 x 935 MPA51017V4PKG 500 x 103 500 x 113 MPA51117V4PKG MPA51217V4PKG 500 x 123 MPA51317V4PKG 500 x 133 MPA51417V4PKG 500 x 143 MPA51517V4PKG 500 x 153 MPA51617V4PKG 500 x 1635 x 1700 MPA51717V4PKG 500 x 1735 x 1700

	JUU MM DEP	IN
5 x 1700 mm	MPU5618V4PKG	500 x 680 x 1800 mm
x 1700	MPU5718V4PKG	500 x 780 x 1800
x 1700	MPU5818V4PKG	500 x 880 x 1800
5 x 1700	MPU5918V4PKG	500 x 980 x 1800
5 x 1700	MPU51018V4PKG	500 x 1080 x 1800
5 x 1700	MPU51118V4PKG	500 x 1180 x 1800
5 x 1700	MPU51218V4PKG	500 x 1280 x 1800
5 x 1700	MPU51318V4PKG	500 x 1380 x 1800
5 x 1700	MPU51418V4PKG	500 x 1480 x 1800
5 x 1700	MPU51518V4PKG	500 x 1580 x 1800
5 x 1700	MPU51618V4PKG	500 x 1680 x 1800

MPU5

#### ~~~

MPU6618V4PKG	600 x 680 x 1800 mm
MPU6718V4PKG	600 x 780 x 1800
MPU6818V4PKG	600 x 880 x 1800
MPU6918V4PKG	600 x 980 x 1800
MPU61018V4PKG	600 x 1080 x 1800
MPU61118V4PKG	600 x 1180 x 1800
MPU61218V4PKG	600 x 1280 x 1800
MPU61318V4PKG	600 x 1380 x 1800
MPU61418V4PKG	600 x 1480 x 1800
MPU61518V4PKG	600 x 1580 x 1800
MPU61618V4PKG	600 x 1680 x 1800
MPU61718V4PKG	600 x 1780 x 1800

STOCK PRODUCTS & COLORS AVAILABLE IN OUR EUROPEAN WAREHOUSE

Color: Speckled White (490).

## V4PKG **4-SHELF VENTED UNITS**

Starter units include 2 post kits and 4 shelf kits. Units ship complete in 6 boxes.

Add-On units include 1 post kit and 4 shelf kits. Units ship complete in 5 boxes.



400 mm DEPTH

CODE	DIMENSIONS D x L x H
MPU4618V4PKG	400 x 680 x 1800 mm
MPU4718V4PKG	400 x 780 x 1800
MPU4818V4PKG	400 x 880 x 1800
MPU4918V4PKG	400 x 980 x 1800
MPU41018V4PKG	400 x 1080 x 1800
MPU41118V4PKG	400 x 1180 x 1800
MPU41218V4PKG	400 x 1280 x 1800
MPU41318V4PKG	400 x 1380 x 1800
MPU41418V4PKG	400 x 1480 x 1800
MPU41518V4PKG	400 x 1580 x 1800
MPU41618V4PKG	400 x 1680 x 1800
MPU41718V4PKG	400 x 1780 x 1800

#### DIMENSIONS DxLxH 400 x 635 x 1800 mm 400 x 735 x 1800 400 x 835 x 1800 400 x 935 x 1800 400 x 1035 x 1800 MPA41118V4PKG 400 x 1135 x 1800 MPA41218V4PKG 400 x 1235 x 1800 MPA41318V4PKG 400 x 1335 x 1800 MPA41418V4PKG 400 x 1435 x 1800 MPA41518V4PKG 400 x 1535 x 1800 MPA41618V4PKG 400 x 1635 x 1800 MPA41718V4PKG 400 x 1735 x 1800

#### 

718V4PKG	500 x 780 x 1800	Μ
818V4PKG	500 x 880 x 1800	М
918V4PKG	500 x 980 x 1800	Μ
1018V4PKG	500 x 1080 x 1800	Μ
1118V4PKG	500 x 1180 x 1800	Μ
1218V4PKG	500 x 1280 x 1800	Μ
1318V4PKG	500 x 1380 x 1800	Μ
1418V4PKG	500 x 1480 x 1800	Μ
1518V4PKG	500 x 1580 x 1800	М
1618V4PKG	500 x 1680 x 1800	Μ
1718V4PKG	500 x 1780 x 1800	М

MPA5618V4PKG	500 x 635 x 1800 mm
MPA5718V4PKG	500 x 735 x 1800
MPA5818V4PKG	500 x 835 x 1800
MPA5918V4PKG	500 x 935 x 1800
MPA51018V4PKG	500 x 1035 x 1800
MPA51118V4PKG	500 x 1135 x 1800
MPA51218V4PKG	500 x 1235 x 1800
MPA51318V4PKG	500 x 1335 x 1800
MPA51418V4PKG	500 x 1435 x 1800
MPA51518V4PKG	500 x 1535 x 1800
MPA51618V4PKG	500 x 1635 x 1800
MPA51718V4PKG	500 x 1735 x 1800

MPU61718V4PKG	600 x 1780 x 1800	MP
MPU61618V4PKG	600 x 1680 x 1800	MP
MPU61518V4PKG	600 x 1580 x 1800	MP
MPU61418V4PKG	600 x 1480 x 1800	MP
MPU61318V4PKG	600 x 1380 x 1800	MP
MPU61218V4PKG	600 x 1280 x 1800	MP
MPU61118V4PKG	600 x 1180 x 1800	MP

MPA6618V4PKG	600 x 635 x 1800 mm
MPA6718V4PKG	600 x 735 x 1800
MPA6818V4PKG	600 x 835 x 1800
MPA6918V4PKG	600 x 935 x 1800
MPA61018V4PKG	600 x 1035 x 1800
MPA61118V4PKG	600 x 1135 x 1800
MPA61218V4PKG	600 x 1235 x 1800
MPA61318V4PKG	600 x 1335 x 1800
MPA61418V4PKG	600 x 1435 x 1800
MPA61518V4PKG	600 x 1535 x 1800
MPA61618V4PKG	600 x 1635 x 1800
MPA61718V4PKG	600 x 1735 x 1800



Add-On

CODE MPA4618V4PKG MPA4718V4PKG MPA4818V4PKG MPA4918V4PKG MPA41018V4PKG

Ν

400 x 635 x 1700 mm

PREMIUM

**SERIES** 

800

mm

HEIGHT

#### PREMIUM **SERIES**

1800

mm

HEIGHT

**V5PKG 5-SHELF VENTED UNITS** 

Starter units include 2 post kits and 5 shelf kits. Units ship complete in 7 boxes.

Add-On units include 1 post kit and 5 shelf kits. Units ship complete in 6 boxes.



400 mm DEPTH

CODE	DIMENSIONS D x L x H
MPU4618V5PKG	400 x 680 x 1800 mm
MPU4718V5PKG	400 x 780 x 1800
MPU4818V5PKG	400 x 880 x 1800
MPU4918V5PKG	400 x 980 x 1800
MPU41018V5PKG	400 x 1080 x 1800
MPU41118V5PKG	400 x 1180 x 1800
MPU41218V5PKG	400 x 1280 x 1800
MPU41318V5PKG	400 x 1380 x 1800
MPU41418V5PKG	400 x 1480 x 1800
MPU41518V5PKG	400 x 1580 x 1800
MPU41618V5PKG	400 x 1680 x 1800
MPU41718V5PKG	400 x 1780 x 1800

#### 500 mm DEPTH

MPU5618V5PKG	500 x 680 x 1800 mm
MPU5718V5PKG	500 x 780 x 1800
MPU5818V5PKG	500 x 880 x 1800
MPU5918V5PKG	500 x 980 x 1800
MPU51018V5PKG	500 x 1080 x 1800
MPU51118V5PKG	500 x 1180 x 1800
MPU51218V5PKG	500 x 1280 x 1800
MPU51318V5PKG	500 x 1380 x 1800
MPU51418V5PKG	500 x 1480 x 1800
MPU51518V5PKG	500 x 1580 x 1800
MPU51618V5PKG	500 x 1680 x 1800
MPU51718V5PKG	500 x 1780 x 1800

#### 600 mm DEPTH

MPU6618V5PKG	600 x 680 x 1800 mm
MPU6718V5PKG	600 x 780 x 1800
MPU6818V5PKG	600 x 880 x 1800
MPU6918V5PKG	600 x 980 x 1800
MPU61018V5PKG	600 x 1080 x 1800
MPU61118V5PKG	600 x 1180 x 1800
MPU61218V5PKG	600 x 1280 x 1800
MPU61318V5PKG	600 x 1380 x 1800
MPU61418V5PKG	600 x 1480 x 1800
MPU61518V5PKG	600 x 1580 x 1800
MPU61618V5PKG	600 x 1680 x 1800
MPU61718V5PKG	600 x 1780 x 1800



CODE	DIMENSIONS D x L x H
MPA4618V5PKG	400 x 635 x 1800 mm
MPA4718V5PKG	400 x 735 x 1800
MPA4818V5PKG	400 x 835 x 1800
MPA4918V5PKG	400 x 935 x 1800
MPA41018V5PKG	400 x 1035 x 1800
MPA41118V5PKG	400 x 1135 x 1800
MPA41218V5PKG	400 x 1235 x 1800
MPA41318V5PKG	400 x 1335 x 1800
MPA41418V5PKG	400 x 1435 x 1800
MPA41518V5PKG	400 x 1535 x 1800
MPA41618V5PKG	400 x 1635 x 1800
MPA41718V5PKG	400 x 1735 x 1800

MPA5618V5PKG	500 x 635 x 1800 mm
MPA5718V5PKG	500 x 735 x 1800
MPA5818V5PKG	500 x 835 x 1800
MPA5918V5PKG	500 x 935 x 1800
MPA51018V5PKG	500 x 1035 x 1800
MPA51118V5PKG	500 x 1135 x 1800
MPA51218V5PKG	500 x 1235 x 1800
MPA51318V5PKG	500 x 1335 x 1800
MPA51418V5PKG	500 x 1435 x 1800
MPA51518V5PKG	500 x 1535 x 1800
MPA51618V5PKG	500 x 1635 x 1800
MPA51718V5PKG	500 x 1735 x 1800

MPA6618V5PKG	600 x 635 x 1800 mm
MPA6718V5PKG	600 x 735 x 1800
MPA6818V5PKG	600 x 835 x 1800
MPA6918V5PKG	600 x 935 x 1800
MPA61018V5PKG	600 x 1035 x 1800
MPA61118V5PKG	600 x 1135 x 1800
MPA61218V5PKG	600 x 1235 x 1800
MPA61318V5PKG	600 x 1335 x 1800
MPA61418V5PKG	600 x 1435 x 1800
MPA61518V5PKG	600 x 1535 x 1800
MPA61618V5PKG	600 x 1635 x 1800
MPA61718V5PKG	600 x 1735 x 1800

PREMIUM **SERIES** 

## V4PKG **4-SHELF MOBILE UNITS**

Mobile starter units include 2 mobile post kits, 4 shelf

kits vented or solid and 4 swivel casters with total

790 mm HEIGHT

mm

DEPTH

400 x 980 x 1790 mm

400 x 1080 x 1790

400 x 1180 x 1790

400 x 1280 x 1790

400 x 1380 x 1790

DIMENSIONS DxLxH



CODE

**MPMU4917V4PKG** 

MPMU41017V4PKG

MPMU41117V4PKG

MPMU41217V4PKG

MPMU41317V4PKG



CODE
MPMU4917S4PKG
MPMU41017S4PKG
MPMU41117S4PKG
MPMU41217S4PKG
MPMU41317S4PKG

5 **]()** mm DEPTH

500 x 980 x 1790 mm	MPMU5917V4PKG	MPMU5917S4PKG
500 x 1080 x 1790	MPMU51017V4PKG	MPMU51017S4PKG
500 x 1180 x 1790	MPMU51117V4PKG	MPMU51117S4PKG
500 x 1280 x 1790	MPMU51217V4PKG	MPMU51217S4PKG
500 x 1380 x 1790	MPMU51317V4PKG	MPMU51317S4PKG



600 x 980 x 1790 mm
600 x 1080 x 1790
600 x 1180 x 1790
600 x 1280 x 1790
600 x 1380 x 1790

**MPMU6917V4PKG** MPMU61017V4PKG MPMU61117V4PKG MPMU61217V4PKG MPMU61317V4PKG

#### **MPMU6917S4PKG** MPMU61017S4PKG MPMU61117S4PKG MPMU61217S4PKG MPMU61317S4PKG

Color: Speckled White (490).

#### STOCK PRODUCTS & COLORS AVAILABLE IN OUR EUROPEAN WAREHOUSE

## **CAMSHELVING® PREMIUM SERIES ACCESSORIES**

#### **Corner Connectors**

Unique patented design ensures maximum shelf space utilization. Use 1 set per shelf to connect starter and add-on units in corners. Connect 4 or 5 intermediate shelves between 2 starter units (2 sets required per shelf). Available as a single set or 8 or 10 set packs.

STOCK PRODUCTS & COLORS AVAILABLE IN OUR EUROPEAN WAREHOUSE

ALL SIZES: (490)





 CODE
 DESCRIPTION

 MPCC1
 1 Set for 1 shelf

 MPCC8
 8 Sets for 4 shelves

 MPCC10
 10 Sets for 5 shelves

 Color: Speckled White (490).




#### **Bottom Shelf Dunnage Stands**

Increase weight bearing capacity on bottom shelf only. Add to any shelf length. Highly recommended for starter units 1380 mm and longer and all corner units, intermediate units and units specified for heavier load volume on and off bottom shelves.

#### STOCK PRODUCTS & COLORS AVAILABLE IN OUR EUROPEAN WAREHOUSE

ALL SIZES: (490)

CODE	DIMENSIONS D x H	
Dunnage Stand – Low		
MPDS30H16	300 x 190 mm	
MPDS40H16	400 x 190	
MPDS50H16	500 x 190	
MPDS60H16	600 x 190	
Dunnage Stand – Tall		
MPDS30H30	300 x 289	
MPDS40H30	400 x 289	
MPDS50H30	500 x 289	
MPDS60H30	600 x 289	
Case Pack: 1 Color: Speckled White (490).		



#### Shelf Traverses

Available in single or double packs. Use a single set to add an open shelf for divider bars or drying racks. Add single traverses onto back posts for extra support when placing rolling equipment under the first shelf.

LENGTH	SINGLE PACK Code*	DOUBLE PACK Code**
600 mm	MPTR60	_
700	MPTR70	_
800	MPTR80	
900	MPTR90	MPTR902PK
1000	MPTR100	MPTR1002PK
1100	MPTR110	MPTR1102PK
1200	MPTR120	MPTR1202PK
1300	MPTR130	MPTR1302PK
1400	MPTR140	
1500	MPTR150	
1600	MPTR160	
1700	MPTR170	_
*Case Pack Color: Spec	<b>::</b> 1 <b>**Case Pack:</b> 2 kled White (490).	



D



## HIGH DENSITY STORAGE FLOOR TRACK SYSTEM

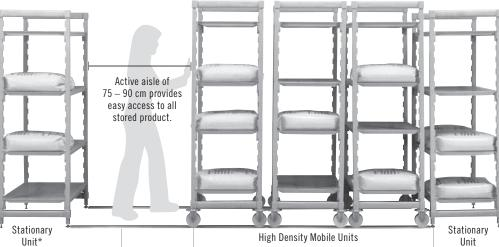
Maximize storage capacity by creating storage aisles in all available space. This simple system is composed of stationary starter units anchored to a raised floor track system at both ends with high density mobile units installed in between. Easy to install track requires no drilling or gluing.

## Increases Storage Capacity Up To

High Density Mobile Units are available with factory assembled post kits, vented or solid shelves and high density casters and bumpers. Full track and extension kits ship complete with required hardware. Stationary Starter Units are required to anchor the system at both ends. Choose from a wide selection of sizes with 4 or 5 shelves to maximize storage space. (See Premium Series spec pages).

Only available from Cambro European Logistics (CEL), Germany and Cambro Özay Turkey.





Raised Floor Track provides a smooth and level surface to easily roll mobile units. Raised track ensures dirt will not get trapped and is easy to clean. Aluminum track and stainless steel hardware are rust resistant.

\*It is recommended to use a stationary unit for every 4,5 m of track to further stabilize the system. Ċ

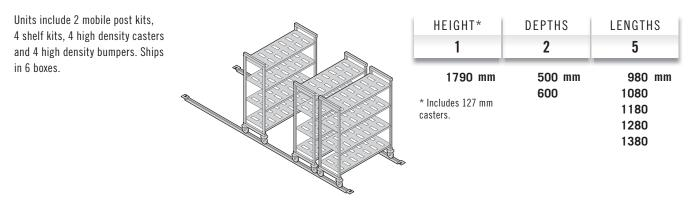
Grooved casters roll easily and securely on raised track.



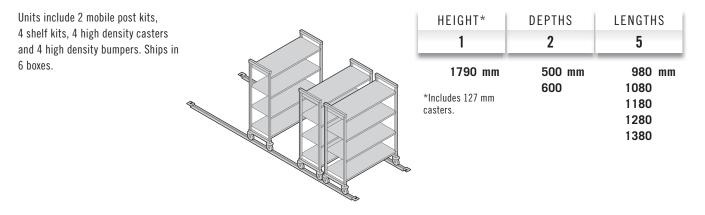
Raised track connects easily to the bottom of a stationary unit that works as a system anchor. No bolts, no glue or drilling into the floor are required. Easy and fast set up.



#### **4-Shelf Vented High Density Mobile Starter Units**



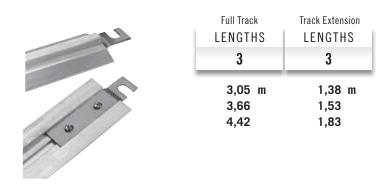
#### **4-Shelf Solid High Density Mobile Starter Units**



#### **Full Track and Extension Kits**

Aluminum raised track kits and track extensions ship complete in 1 box. Each kit includes all stainless steel hardware necessary to complete a floor installation. Ships in 1 box.

It is highly recommended to install a stationary starter unit every 4,5 m of track to further stabilize the system.



CODE	DESCRIPTION	CASE Pack
Full Track Kit		
CSMHDTK10	3,05 m Track for 3 Mobile Units*	1
CSMHDTK12	3,66 m Track for 4 Mobile Units*	1
CSMHDTK145	4,42 m Track for 5 Mobile Units*	1
Track Extension Ki	t	
CSMHDTKE4	1,38 m Track Extension	1
CSMHDTKE5	1,53 m Track Extension	1
CSMHDTKE6	1,83 m Track Extension	1
Accessories		
CSHDFF	Floor Fastener	4
Color: Silver (000).	*Based on 600 mm deep mobile units.	

**STOCK PRODUCTS & COLORS** AVAILABLE IN OUR EUROPEAN WAREHOUSE

ALL FLOOR TRACK KIT AND EXTENSION SIZES: (000)

Color: Silver (000). Based on 600 mm deep mobile units. PREMIUM SERIES

## **V4** 4-SHELF VENTED HIGH DENSITY MOBILE UNITS

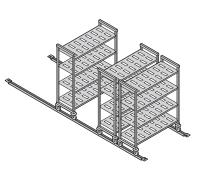


Units include 2 mobile post kits, 4 shelf kits, 4 high density casters and 4 high density bumpers. Units ship complete in 6 boxes.

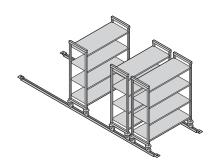


mm

DEPTH



CODE	DIMENSIONS D x L x H*
MPHU5917V4PKG	500 x 980 x 1790 mm
MPHU51017V4PKG	500 x 1080 x 1790
MPHU51117V4PKG	500 x 1180 x 1790
MPHU51217V4PKG	500 x 1280 x 1790
MPHU51317V4PKG	500 x 1380 x 1790



DIMENSIONS D x L x H*
500 x 980 x 1790 mm
500 x 1080 x 1790
500 x 1180 x 1790
500 x 1280 x 1790
500 x 1380 x 1790

6	0	0	mm	
	DE	PTł	1	

MPHU6917V4PKG	600 x 980 x 1790 mm
MPHU61017V4PKG	600 x 1080 x 1790
MPHU61117V4PKG	600 x 1180 x 1790
MPHU61217V4PKG	600 x 1280 x 1790
MPHU61317V4PKG	600 x 1380 x 1790

 MPHU6917S4PK6
 600 x 980 x 1790 mm

 MPHU61017S4PK6
 600 x 1080 x 1790

 MPHU61117S4PK6
 600 x 1180 x 1790

 MPHU61217S4PK6
 600 x 1280 x 1790

 MPHU61217S4PK6
 600 x 1280 x 1790

 MPHU61317S4PK6
 600 x 1380 x 1790

STOCK PRODUCTS & COLORS AVAILABLE IN OUR EUROPEAN WAREHOUSE ALL SIZES: (490)

High Density Caster with Donut Bumper

Color: Speckled White (490). \*Includes 127 mm casters.

Grooved caster rolls easily and securely on raised track. Donut bumper protects mobile units from coming into direct contact with each other.

CODE	SIZE	
MPMCHD	127 mm	
Case Pack- 2	Color: Grev (000)	

STOCK PRODUCTS & COLORS AVAILABLE IN OUR EUROPEAN WAREHOUSE MPMCHD: (000)







## CAMSHELVING® ELEMENTS series

STATIONARY | MOBILE | UNDERCOUNTER

## WHY CHOOSE ELEMENTS?

Made from a revolutionary, extremely strong composite material with a smooth, easy to clean surface. Elements Series is stronger than common wire shelving. It's lighter in weight than Camshelving Premium Series and totally impervious to moisture, chemicals and liquids that can destroy shelving over time. Elements Series is designed for medium to heavy storage use in freezers, coolers, dry storage or warewashing areas. It easily supports the performance demands of a busy foodservice operation.





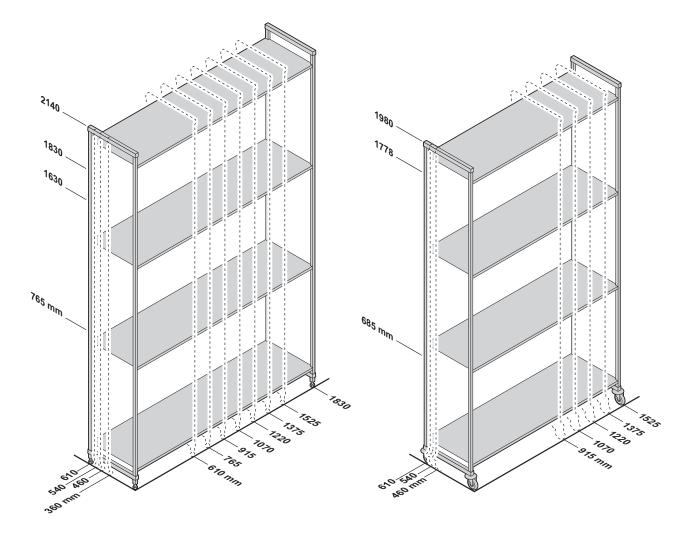


Post Connectors, Corner Connectors, Floor Fastener, Wall Fastener, Identification Tags, Single Shelf Security Cage, Ultimate #10 Can Rack, and Shelf Divider Bars are not NSF Listed.

## **CAMSHELVING® ELEMENTS SERIES**

#### **Stationary Unit Sizes**

**Mobile Unit Sizes** 



#### **Weight Bearing Capacity**

Weight must be evenly distributed across the entire shelf.

_		UNIT LENGTH 610 – 1220 MM	UNIT LENGTH 1375 – 1830 MM
SINGLE UNIT	Unit only	910 kg	910 kg
	Shelf only	365	275
	Unit with dunnage stand*	1110	1045
	Bottom shelf with dunnage stand*	545	410
CORNER UNIT***	Unit only	820	_
with 2 dunnage stands required	Shelf only	185	_
	Bottom shelf with dunnage stands*	275	_
MOBILE UNIT	Unit only**	340	_


\*Dunnage Stands add stability and increase weight bearing capacity on bottom shelf only. Highly recommended for Starter Units 1375 mm and longer, all Corner Units, U-Shape Units and units specified for heavier loads. (See Overall Length Quick Reference Guide). \*\*Due to the weight bearing capacity of casters, maximum weight load on an entire Mobile Unit is 340 kg. \*\*\*\* Corner connectors are for use only with shelves 610 – 1220 mm long.



4-Shelf or 5-Shelf Vented Stationary Starter and Add-On Units

HEIGHTS	DEPTHS	LENGTH	S
3	3	8	
1630 mm	460 mm	610 mm 12	220 mm
1830	540	765 13	375
2140	610	915 15	525
		1070 18	330

**12** 2-Shelf Undercounter Vented Stationary Starter Units



**S4** 4-Shelf Solid Stationary Starter and Add-On Units

HEIGHTS	DEPTHS	LEN	GTHS
3	3		8
1630 mm 1830 2140	460 mm 540 610	610 m 765 915 1070	m 1220 mm 1375 1525 1830

#### **S5** 5-Shelf Solid Stationary Starter and Add-On Units

HEIGHT	DEPTHS	LENGTHS	
1	3	8	
2140 mm	460 mm 540 610	610 mm 1220 mm 765 1375 915 1525 1070 1830	

4-Shelf Vented and Solid Stationary Starter and Add-On Units (3 vented + 1 solid)

**5-Shelf Vented and Solid Stationary** Starter and Add-On Units (4 vented + 1 solid)

HEIGHTS	DEPTHS	LEN	GTHS
3	3		8
1630 mm	460 mm	610 m	m 1220 mm
1830	540	765	1375
2140	610	915	1525
		1070	1830

 1
 3
 8

 2140 mm
 460 mm
 610 mm 1220 mm

 540
 765
 1375

 610
 915
 1525

 1070
 1830

DEPTHS



4-Shelf or 5-Shelf Vented Mobile Starter Units

HEIGHTS*	DEPTHS	LENGTHS
2	3	5
1778 mm 1980	460 mm 540	915 mm 1375 mm 1070 1525
	610	1220


## **V2** 2-Shelf Undercounter Vented Mobile Starter Units

HEIGHT

DEPTH	LENGTHS
1	3
360 mm	610 mm
	915 1220
	1

\* Includes 127 mm casters.

LENGTHS



ELEMENTS SERIES

#### **V4** 4-SHELF VENTED UNITS

1630 mm Height



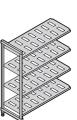
kits, stationary traverses, stationary traverse dovetails and shelf plates. Add-On units include 1 factory assembled stationary post kit, stationary traverses, stationary traverse dovetails and shelf plates. Units ship complete in 1 box.

Starter









ELEMENTS SERIES



1830 mm HEIGHT

Starter units include 2 factory assembled stationary post kits, stationary traverses, stationary traverse dovetails and shelf plates. Add-On units include 1 factory assembled stationary post kit, stationary traverses, stationary traverse dovetails and shelf plates. Units ship complete in 1 box.

Starter

Add-On





DIMENSIONS			DIMENSIONS		
D x L x H	CODE	CODE	D x L x H	CODE	CODE
460 x 610 x 1630 mm	ESU182464V4	EA182464V4	460 x 610 x 1830 mm	ESU182472V4	EA182472V4
460 x 765 x 1630	ESU183064V4	EA183064V4	460 x 765 x 1830	ESU183072V4	EA183072V4
460 x 915 x 1630	ESU183664V4	EA183664V4	460 x 915 x 1830	ESU183672V4	EA183672V4
460 x 1070 x 1630	ESU184264V4	EA184264V4	460 x 1070 x 1830	ESU184272V4	EA184272V4
460 x 1220 x 1630	ESU184864V4	EA184864V4	460 x 1220 x 1830	ESU184872V4	EA184872V4
460 x 1375 x 1630	ESU185464V4	EA185464V4	460 x 1375 x 1830	ESU185472V4	EA185472V4
460 x 1525 x 1630	ESU186064V4	EA186064V4	460 x 1525 x 1830	ESU186072V4	EA186072V4
460 x 1830 x 1630	ESU187264V4	EA187264V4	460 x 1830 x 1830	ESU187272V4	EA187272V4
E 4 0					
<b>340</b> mm					
DEPTH					
540 040 4000			540 040 4000		
540 x 610 x 1630 mm	ESU212464V4	EA212464V4	540 x 610 x 1830 mm	ESU212472V4	EA212472V4
540 x 765 x 1630	ESU213064V4	EA213064V4	540 x 765 x 1830	ESU213072V4	EA213072V4
540 x 915 x 1630	ESU213664V4	EA213664V4	540 x 915 x 1830	ESU213672V4	EA213672V4
540 x 1070 x 1630	ESU214264V4	EA214264V4	540 x 1070 x 1830	ESU214272V4	EA214272V4
540 x 1220 x 1630	ESU214864V4	EA214864V4	540 x 1220 x 1830	ESU214872V4	EA214872V4
540 x 1375 x 1630	ESU215464V4	EA215464V4	540 x 1375 x 1830	ESU215472V4	EA215472V4
540 x 1525 x 1630	ESU216064V4	EA216064V4	540 x 1525 x 1830	ESU216072V4	EA216072V4
540 x 1830 x 1630	ESU217264V4	EA217264V4	540 x 1830 x 1830	ESU217272V4	EA217272V4
610					
DEPTH					
DEFIII					
610 x 610 x 1630 mm	ESU242464V4	EA242464V4	610 x 610 x 1830 mm	ESU242472V4	EA242472V4
610 x 765 x 1630	ESU243064V4	EA243064V4	610 x 765 x 1830	ESU243072V4	EA243072V4
610 x 915 x 1630	ESU243664V4	EA243664V4	610 x 915 x 1830	ESU243672V4	EA243672V4
610 x 1070 x 1630	ESU244264V4	EA244264V4	610 x 1070 x 1830	ESU244272V4	EA244272V4
610 x 1220 x 1630	ESU244864V4	EA244864V4	610 x 1220 x 1830	ESU244872V4	EA244872V4

610 x 1375 x 1830

610 x 1525 x 1830

610 x 1830 x 1830

ESU245472V4

ESU246072V4

ESU247272V4

EA245472V4

EA246072V4

EA247272V4

EA245464V4

EA246064V4

EA247264V4

**Color:** Brushed Graphite (580).

ESU245464V4

ESU246064V4

ESU247264V4

610 x 1375 x 1630

610 x 1525 x 1630

610 x 1830 x 1630

**ELEMENTS SERIES** 

2140

mm

HEIGHT

## **5-SHELF VENTED UNITS**

Starter units include 2 factory assembled stationary post kits, stationary traverses, stationary traverse dovetails and shelf plates. Add-On units include 1 factory assembled stationary post kit, stationary traverses, stationary traverse dovetails and shelf plates. Units ship complete in 1 box.

**Starter** 







ESU187284V5



CODE

EA182484V5

EA183084V5

EA183684V5

EA184284V5

EA184884V5

EA185484V5

EA186084V5

EA187284V5

DEPTH -----DI

DIMENSIONS D x L x H	CODE
460 x 610 x 2140 mm	ESU182484V5
460 x 765 x 2140	ESU183084V5
460 x 915 x 2140	ESU183684V5
460 x 1070 x 2140	ESU184284V5
460 x 1220 x 2140	ESU184884V5
460 x 1375 x 2140	ESU185484V5
460 x 1525 x 2140	ESU186084V5

mm DEPTH

460 x 1830 x 2140

540 x 610 x 2140 mm	ESU212484V5	EA212484V5
540 x 765 x 2140	ESU213084V5	EA213084V5
540 x 915 x 2140	ESU213684V5	EA213684V5
540 x 1070 x 2140	ESU214284V5	EA214284V5
540 x 1220 x 2140	ESU214884V5	EA214884V5
540 x 1375 x 2140	ESU215484V5	EA215484V5
540 x 1525 x 2140	ESU216084V5	EA216084V5
540 x 1830 x 2140	ESU217284V5	EA217284V5

DEPTH

610 x 610 x 2140 mm	ESU242484V5	EA242484V5
610 x 765 x 2140	ESU243084V5	EA243084V5
610 x 915 x 2140	ESU243684V5	EA243684V5
610 x 1070 x 2140	ESU244284V5	EA244284V5
610 x 1220 x 2140	ESU244884V5	EA244884V5
610 x 1375 x 2140	ESU245484V5	EA245484V5
610 x 1525 x 2140	ESU246084V5	EA246084V5
610 x 1830 x 2140	ESU247284V5	EA247284V5

Color: Brushed Graphite (580).

#### **ELEMENTS SERIES**

## V4 **4-SHELF VENTED MOBILE UNITS**

Mobile units include 2 factory assembled mobile post kits, mobile traverses, mobile traverse dovetails, shelf plates, and 4 premium swivel casters with total locking brake. Units ship complete in 1 box.

610 x 1525 x 1980

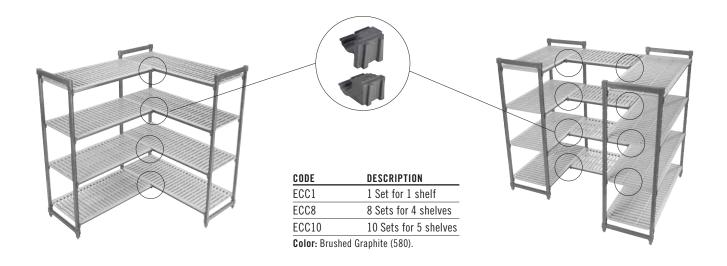
	*1	
1778	* Includes 127 mm	
	casters.	
mm		DIMENSIONS
HEIGHT	CODE	D x L x H*
100	EMU183670V4	460 x 915 x 1778 mm
<b>460</b> mm	EMU184270V4	460 x 1070 x 1778
DEPTH	EMU184870V4	460 x 1220 x 1778
	EMU185470V4	460 x 1375 x 1778
	EMU186070V4	460 x 1525 x 1778
	EMU213670V4	540 x 915 x 1778 mm
<b>540</b> mm	EMU214270V4	540 x 1070 x 1778
DEPTH	EMU214270V4	540 x 1220 x 1778
DEITH	EMU215470V4	540 x 1375 x 1778
	EMU216070V4	540 x 1525 x 1778
	21007014	540 X 1323 X 1770
	EMU040070V4	C10 ··· 015 ··· 1770 ·····
<b>610</b> mm	EMU243670V4	610 x 915 x 1778 mm
	EMU244270V4	610 x 1070 x 1778
DEPTH	EMU244870V4	610 x 1220 x 1778
	EMU245470V4	610 x 1375 x 1778
	EMU246070V4	610 x 1525 x 1778
1980		DIMENSIONS
HEIGHT	CODE	D x L x H*
	EMU183678V4	460 x 915 x 1980 mm
400	EMU184278V4	460 x 1070 x 1980
<b>4bU</b> <sub>mm</sub>	EMU184878V4	460 x 1220 x 1980
DEPTH	EMU185478V4	460 x 1375 x 1980
	EMU186078V4	460 x 1525 x 1980
	EMU213678V4	540 x 915 x 1980 mm
E10	EMU214278V4	540 x 1070 x 1980
<b>540</b> mm	EMU214878V4	540 x 1220 x 1980
DEPTH	EMU215478V4	540 x 1375 x 1980
	EMU216078V4	540 x 1525 x 1980
	EMU243678V4	610 x 915 x 1980 mm
	EMU244278V4	610 x 1070 x 1980
<b>610</b> mm	EMU244878V4	610 x 1220 x 1980
DEPTH	EMU245478V4	610 x 1375 x 1980
	EMU040070V4	C10 - 1505 - 1000

EMU246078V4

## **CAMSHELVING® ELEMENTS SERIES**

#### **Corner Connectors**

Unique patented design ensures maximum shelf space utilization. Use 1 set per shelf to connect starter and add-on units in corners. Connect 4 or 5 intermediate shelves between 2 starter units (2 sets required per shelf). Available as a single set or 8 or 10 set packs.



#### **Bottom Shelf Dunnage Stands**

Increase weight bearing capacity on bottom shelf only. Add to any shelf length. Highly recommended for starter units 1375 mm and longer and all corner units, intermediate units and units specified for heavier load volume on and off bottom shelves.

CODE	DIMENSIONS D x H
Dunnage Stand – Low	
EDS14H6	360 x 165 mm
EDS18H6	460 x 165
EDS21H6	540 x 165
EDS24H6	610 x 165
Dunnage Stand – Tall	
EDS14H10	360 x 267
EDS18H10	460 x 267
EDS21H10	540 x 267
EDS24H10	610 x 267
Case Pack: 1 Color: Brushed Graphite (	580)

Color: Brushed Graphite (580).





## **CAMSHELVING® ELEMENTS SERIES**

#### **Shelf Traverses**

Available in single or double packs, stationary or mobile. Use two traverses to add an open shelf for divider bars or drying cradles. Add one stationary traverse onto back posts of a stationary unit for extra support when placing rolling equipment under the first shelf. Traverse dovetails included.

Stationary	SINGLE PACK	DOUBLE PACK	
LENGTH	CODE*	CODE**	
610 mm	ETR24	ETR242PK	
765	ETR30	ETR302PK	
915	ETR36	ETR362PK	
1070	ETR42	ETR422PK	
1220	ETR48	ETR482PK	
1375	ETR54	ETR542PK	
1525	ETR60	ETR602PK	
1830	ETR72		
*Coop Dook 1	**Cooo Dook		

\*Case Pack: 1 \*\*Case Pack: 2 Color: Brushed Graphite (580).

Mobile	SINGLE PACK	DOUBLE PACK
LENGTH	CODE*	CODE**
915 mm	EMTR36	EMTR362PK
1070	EMTR42	EMTR422PK
1220	EMTR48	EMTR482PK
1375	EMTR54	EMTR542PK
1525	EMTR60	EMTR602PK
*Coop Dook 1	**Cooo Dook	

\*Case Pack: 1 \*\*Case Pack: 2 Color: Brushed Graphite (580).







## CAMSHELVING® BASICS PLUS series

STATIONARY

## WHY CHOOSE BASICS PLUS?

Just because the budget is tight and storage needs are less rigorous, it doesn't mean that shelving performance and storage efficiencies should be compromised. Basics Plus Series is made from the same high performing, strong composite material as Elements Series and has the same design features. It's lighter in weight and less in cost but still strong enough to handle light to medium storage demands.



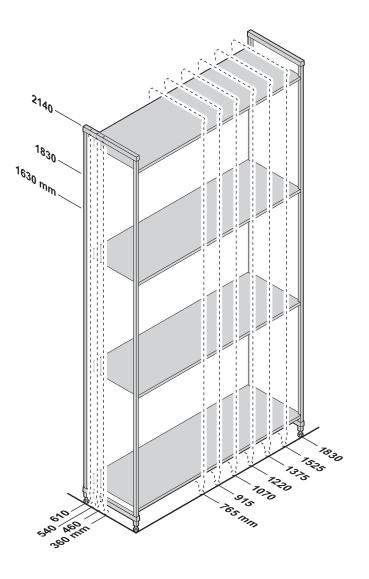




Post Connectors, Corner Connectors, Floor Fastener, Wall Fastener, Shelf Rails, Single Shelf Security Cage, Shelf Divider Panels and Identification Tags are not NSF listed.

## **CAMSHELVING® BASICS PLUS SERIES**

### **Stationary Unit Sizes**



### Weight Bearing Capacity

Weight must be evenly distributed across the entire shelf.

		UNIT LENGTH 765 – 1220 MM	UNIT LENGTH 1375 – 1830 MM
SINGLE UNIT	Unit only	800 kg (TUV)	800 kg (TUV)
	Shelf only	190 (TUV)	180 (TUV)
	Unit with dunnage stand*	885	880
	Bottom shelf with dunnage stand*	275	260
CORNER UNIT**	Unit only	590	_
with 2 dunnage stands required	Shelf only	130	_
	Bottom shelf with dunnage stands*	200	_



\*Dunnage Stands add stability and increase weight bearing capacity on bottom shelf only. Highly recommended for Starter Units 1375 mm and longer, all Corner Units, U-Shape Units and units specified for heavier loads. (See Overall Length Quick Reference Guide). \*\* Corner connectors are for use only with shelves 765 – 1220 mm long.

### **CAMSHELVING® BASICS PLUS SERIES** – starter and add-on units

4-Shelf Vented Stationary Starter and Add-On Units 14

HEIGHTS	DEPTHS	LENGTHS
3	4	7
1630 mm	*360 mm	765 mm 1375 mm
1830	460	915 1525
2140	540	1070 1830
	610	1220

### 5-Shelf Vented Stationary Starter and Add-On Units /5

HEIGHTS	DEPTHS	LENGTHS
3	4	7
1630 mm	*360 mm	765 mm 1375 mm
1830	460	915 1525
2140	540	1070 **1830
	610	1220



## **S4** 4-Shelf Solid Stationary Starter and Add-On Units

HEIGHTS	DEPTHS	LENGTH	S
3	4	7	
1630 mm 1830 2140	*360 mm 460 540 610	765 mm 13 915 152 1070 183 1220	25

### 5-Shelf Solid Stationary Starter and Add-On Units **S5**

HEIGHT	DEPTHS	LENGTHS
1	3	6
2140 mm	460 mm 540 610	765 mm 1220 mm 915 1375 1070 1525

<b>V2V</b>	4-Shelf Vented and Solid
V JT	4-Shelf Vented and Solid Stationary Starter and
	Add-On Units (3 vented + 1 solid)

HEIGHTS	DEPTHS	LENGTHS
3	4	7
1630 mm 1830 2140	*360 mm 460 540 610	765 mm 1375 mm 915 1525 1070 1830 1220

## VS5 5-Shelf Vented and Solid Stationary Starter and Add-On Units (4 vented + 1 solid)

HEIGHT	DEPTHS	LENGTHS	
1	3	6	
2140 mm	460 mm 540 610	765 mm 1220 m 915 1375 1070 1525	m

\*360 mm only available in: H 1630, 1830 / L 765, 915, 1070, 1220 mm. \*\*1830 mm only available in: **H** 1630, 1830 / **D** 460, 540, 610 mm.





## **V4 4-SHELF VENTED UNITS**

Starter units include 2 factory assembled post kits and

CODE

CBA143064V4

CBA143664V4

CBA144264V4

CBA144864V4

and shelves. Units ship complete in 1 box.

**Starter** 

DIMENSIONS D x L x H

360 x 765 x 1630 mm

360 x 915 x 1630

360 x 1070 x 1630

360 x 1220 x 1630

shelves. Add-on units include 1 factory assembled post kit

Add-On

DIMENSIONS

360 x 718 x 1630 mm

360 x 870 x 1630

360 x 1023 x 1630

360 x 1175 x 1630

DxLxH



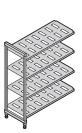
## V4 **4-SHELF VENTED UNITS**

HEIGHT

Starter units include 2 factory assembled post kits and shelves. Add-on units include 1 factory assembled post kit and shelves. Units ship complete in 1 box.

Add-On





360 mm DEPTH

CODE	DIMENSIONS D x L x H	CODE	DIMENSIONS D x L x H
CBU143072V4	360 x 765 x 1830 mm	CBA143072V4	360 x 718 x 1830 mm
CBU143672V4	360 x 915 x 1830	CBA143672V4	360 x 870 x 1830
CBU144272V4	360 x 1070 x 1830	CBA144272V4	360 x 1023 x 1830
CBU144872V4	360 x 1220 x 1830	CBA144872V4	360 x 1175 x 1830

360 mm DEPTH

CODE

CBU143064V4

CBU143664V4

CBU144264V4

CBU144864V4

<b>460</b> mm DE	PTH		
CBU183064V4	460 x 765 x 1630 mm	CBA183064V4	460 x 718 x 1630 mm
CBU183664V4	460 x 915 x 1630	CBA183664V4	460 x 870 x 1630
CBU184264V4	460 x 1070 x 1630	CBA184264V4	460 x 1023 x 1630
CBU184864V4	460 x 1220 x 1630	CBA184864V4	460 x 1175 x 1630
CBU185464V4	460 x 1375 x 1630	CBA185464V4	460 x 1328 x 1630
CBU186064V4	460 x 1525 x 1630	CBA186064V4	460 x 1480 x 1630
CBU187264V4	460 x 1830 x 1630	CBA187264V4	460 x 1785 x 1630

#### 460 mm DFPTH

		111		
	CBU183072V4	460 x 765 x 1830 mm	CBA183072V4	460 x 718 x 1830 mm
	CBU183672V4	460 x 915 x 1830	CBA183672V4	460 x 870 x 1830
-	CBU184272V4	460 x 1070 x 1830	CBA184272V4	460 x 1023 x 1830
-	CBU184872V4	460 x 1220 x 1830	CBA184872V4	460 x 1175 x 1830
-	CBU185472V4	460 x 1375 x 1830	CBA185472V4	460 x 1328 x 1830
	CBU186072V4	460 x 1525 x 1830	CBA186072V4	460 x 1480 x 1830
-	CBU187272V4	460 x 1830 x 1830	CBA187272V4	460 x 1785 x 1830

#### 540 mm DEPTH

CBU213064V4	540 x 765 x 1630 mm	CBA213064V4	540 x 718 x 1630 mm
CBU213664V4	540 x 915 x 1630	CBA213664V4	540 x 870 x 1630
CBU214264V4	540 x 1070 x 1630	CBA214264V4	540 x 1023 x 1630
CBU214864V4	540 x 1220 x 1630	CBA214864V4	540 x 1175 x 1630
CBU215464V4	540 x 1375 x 1630	CBA215464V4	540 x 1328 x 1630
CBU216064V4	540 x 1525 x 1630	CBA216064V4	540 x 1480 x 1630
CBU217264V4	540 x 1830 x 1630	CBA217264V4	540 x 1785 x 1630

### 540 mm DEPTH

CBU213072V4	540 x 765 x 1830 mm	CBA213072V4	540 x 718 x 1830 mm
CBU213672V4	540 x 915 x 1830	CBA213672V4	540 x 870 x 1830
CBU214272V4	540 x 1070 x 1830	CBA214272V4	540 x 1023 x 1830
CBU214872V4	540 x 1220 x 1830	CBA214872V4	540 x 1175 x 1830
CBU215472V4	540 x 1375 x 1830	CBA215472V4	540 x 1328 x 1830
CBU216072V4	540 x 1525 x 1830	CBA216072V4	540 x 1480 x 1830
CBU217272V4	540 x 1830 x 1830	CBA217272V4	540 x 1785 x 1830

#### 610 mm DEPTH

CBU243064V4	610 x 765 x 1630 mm
CBU243664V4	610 x 915 x 1630
CBU244264V4	610 x 1070 x 1630
CBU244864V4	610 x 1220 x 1630
CBU245464V4	610 x 1375 x 1630
CBU246064V4	610 x 1525 x 1630
CBU247264V4	610 x 1830 x 1630

CBA243064V4	610 x 718 x 1630 mm
CBA243664V4	610 x 870 x 1630
CBA244264V4	610 x 1023 x 1630
CBA244864V4	610 x 1175 x 1630
CBA245464V4	610 x 1328 x 1630
CBA246064V4	610 x 1480 x 1630
CBA247264V4	610 x 1785 x 1630

### 610 mm DEPTH

CBU243

CBU243 CBU244 CBU244 CBU245 CBU246 CBU247

072V4	610 x 765 x 1830 mm	CBA243072V4	610 x 718 x 1830 mm
672V4	610 x 915 x 1830	CBA243672V4	610 x 870 x 1830
272V4	610 x 1070 x 1830	CBA244272V4	610 x 1023 x 1830
872V4	610 x 1220 x 1830	CBA244872V4	610 x 1175 x 1830
472V4	610 x 1375 x 1830	CBA245472V4	610 x 1328 x 1830
072V4	610 x 1525 x 1830	CBA246072V4	610 x 1480 x 1830
272V4	610 x 1830 x 1830	CBA247272V4	610 x 1785 x 1830

Color: Brushed Graphite (580).

#### STOCK PRODUCTS & COLORS AVAILABLE IN OUR EUROPEAN WAREHOUSE

ALL SIZES: (580)



## **V5 5-SHELF VENTED UNITS**

mm HEIGHT

BASICS PLUS

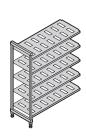
SERIES

Starter units include 2 factory assembled post kits and shelves. Add on units include 1 factory assembled post kit and shelves. Units ship complete in 1 box.

**Starter** 

Add-On





### 460 mm DEPTH

CODE	DIMENSIONS D x L x H	CODE	DIMENSIONS D x L x H
CBU183084V5	460 x 765 x 2140 mm	CBA183084V5	460 x 718 x 2140 mm
CBU183684V5	460 x 915 x 2140	CBA183684V5	460 x 870 x 2140
CBU184284V5	460 x 1070 x 2140	CBA184284V5	460 x 1023 x 2140
CBU184884V5	460 x 1220 x 2140	CBA184884V5	460 x 1175 x 2140
CBU185484V5	460 x 1375 x 2140	CBA185484V5	460 x 1328 x 2140
CBU186084V5	460 x 1525 x 2140	CBA186084V5	460 x 1480 x 2140

### 540 mm DEPTH

CBU213084V5	540 x 765 x 2140 mm	CBA213084V5	540 x 718 x 2140 mm
CBU213684V5	540 x 915 x 2140	CBA213684V5	540 x 870 x 2140
CBU214284V5	540 x 1070 x 2140	CBA214284V5	540 x 1023 x 2140
CBU214884V5	540 x 1220 x 2140	CBA214884V5	540 x 1175 x 2140
CBU215484V5	540 x 1375 x 2140	CBA215484V5	540 x 1328 x 2140
CBU216084V5	540 x 1525 x 2140	CBA216084V5	540 x 1480 x 2140

### 610 mm DEPTH

CBU243084V5	610 x 765 x 2140 mm	CBA243084V5	610 x 718 x 2140 mm
CBU243684V5	610 x 915 x 2140	CBA243684V5	610 x 870 x 2140
CBU244284V5	610 x 1070 x 2140	CBA244284V5	610 x 1023 x 2140
CBU244884V5	610 x 1220 x 2140	CBA244884V5	610 x 1175 x 2140
CBU245484V5	610 x 1375 x 2140	CBA245484V5	610 x 1328 x 2140
CBU246084V5	610 x 1525 x 2140	CBA246084V5	610 x 1480 x 2140

Color: Brushed Graphite (580).

STOCK PRODUCTS & COLORS AVAILABLE IN OUR EUROPEAN WAREHOUSE

ALL SIZES: (580)

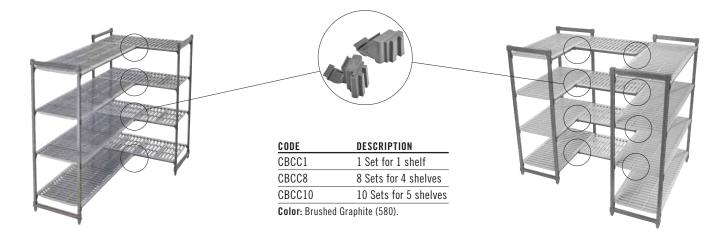
## **CAMSHELVING® BASICS PLUS SERIES**

### **Corner Connectors**

Unique patented design ensures maximum shelf space utilization. Use 1 set per shelf to connect starter and add-on units in corners. Connect 4 or 5 intermediate shelves between 2 starter units (2 sets required per shelf). Available as a single set or 8 or 10 set packs.

STOCK PRODUCTS & COLORS AVAILABLE IN OUR EUROPEAN WAREHOUSE

ALL SIZES: (580)



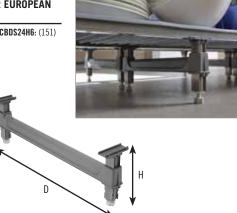
### **Bottom Shelf Dunnage Stands**

Increase weight bearing capacity on bottom shelf only. Add to any shelf length. Highly recommended for starter units 1375 mm and longer and all corner units, intermediate units and units specified for heavier load volume on and off bottom shelves.

CODE	DIMENSIONS D x H
Dunnage Stand – Low	
CBDS14H6	360 x 171 mm
CBDS18H6	460 x 171
CBDS21H6	540 x 171
CBDS24H6	610 x 171
Dunnage Stand – Tall	
CBDS14H10	360 x 273 mm
CBDS18H10	460 x 273
CBDS21H10	540 x 273
CBDS24H10	610 x 273
Case Pack: 1 Color: Brushed Graphite	(580).

STOCK PRODUCTS & COLORS AVAILABLE IN OUR EUROPEAN WAREHOUSE

CBDS18H6, CBDS21H6, CBDS24H6: (151)



### **Shelf Traverses**

Available in single or double packs. Use a single set to add an open shelf for divider bars or drying racks. Add single traverses onto back posts for extra support when placing rolling equipment under the first shelf. Traverse dovetails included.

LENGTH	SINGLE PACK Code*	DOUBLE PACK Code**	
765 mm	CBTR30	CBTR302PK	
915	CBTR36	CBTR362PK	
1070	CBTR42	CBTR422PK	
1220	CBTR48	CBTR482PK	
1375	CBTR54	CBTR542PK	
1525	CBTR60	CBTR602PK	
1830	CBTR72	CBTR722PK	
• • • • • • •	*Case Pack: 1 **Case Pack: 2 Color: Brushed Graphite (580).		



## CAMSHELVING® ACCESSORIES

### **Identification Tags**

Clip onto shelf traverses to clearly identify stored product. Made of highly durable plastic with a clear slide in front panel. 14 labels included: 12 color-coded, pre-printed and 2 blank.

CODE	DESCRIPTION	DIMENSION L x H
Premium	and Elements Serie	s
CSID6	152 mm ID Tag	152 x 25 mm
CSID3	76 mm ID Tag	76 x 25
Basics Pl	us Series	
CBID6	152 mm ID Tag	152 x 25
Case Pac Color: Wh	<b>k:</b> 12 ite / Clear.	



STOCK PRODUCTS & COLORS AVAILABLE IN OUR EUROPEAN WAREHOUSE CSID6: (000)



### Wall Fastener

Use to secure stationary shelving unit to a wall for added safety and stability where required. Made of stainless steel. Screws not included.

CODE	DIMENSION D x L x H
CSWF	73 x 238 x 48 mm
Case Pack: 4	Color: Silver (000).

STOCK PRODUCTS & COLORS AVAILABLE IN OUR EUROPEAN WAREHOUSE

CSWF: (000)

Hole diameter 1,11 cm.



## Floor Fastener

Secure stationary unit posts directly to the floor for added safety and stability where required. Made of stainless steel. Bolts not included.

CODE	DIMENSION D x L x H
Premium, Eleme	ents & Basics Plus Series
CSFF	38 x 165 x 89 mm
Premium Serie	s High Density
CSHDFF	35 x 108 x 13
CSFF Case Pac CSHDFF Case P Color: Silver (00	Pack: 4







### **Premium Caster**

Ideal in all areas of storage, especially coolers, freezers and/or wet areas. Made of highly durable, non-corrosive plastic with a 127 mm swivel, non-marking thermoplastic rubber wheel. Total locking brake locks both swivel motion and the wheel.

CODE	SIZE
<b>Premium Series</b>	with Bumper
MPMCWB	127 mm
<b>Elements Series</b>	
EMCWB	127 mm
Case Pack: 2 0	<b>Color:</b> Grey (000).





STOCK PRODUCTS & COLORS AVAILABLE IN OUR EUROPEAN WAREHOUSE MPMCWB: (000)

### **Donut Bumper**

Offers added protection during transport and when maneuvering mobile units into place against walls or alongside other units for storage.

CODE	DIAMETER
CSMHDDB	127 mm
Case Pack: 4	<b>Color:</b> Grey (000).





## **CAMSHELVING®** ACCESSORIES

### **Shelf Divider**

Stack and separate items stored on shelves. Made of highly durable ABS plastic. Installs directly onto solid or vented shelves. Easily removable for relocating or washing. Use with Shelf Rails to prevent contents from falling off shelves.

CODE	DIMENSION D x H
CSSD188	460 x 203 mm
CSSD218	540 x 203
CSSD248	610 x 203
Case Pack: 1	Color: Soft Grey (151).





### **Shelf Rails**

Use to prevent contents from falling off shelves. Protect individual sides or ends or wrap a full shelf. Rods are made from a strong composite material that is highly durable and will never rust or corrode.

Fits Premium Shelving Units 680 to 1780 mm wide and 300 to 600 mm deep, or Elements and Basics Plus Unit 765 to 1830 mm wide and 360 to 610 mm deep.

Full or three-quarter shelf kits help to streamline installations and significantly reduces carton waste.

Shelf Rail kits are available in all depths and all lengths. To see the entire selection of Full & 3/4 kits, see the Camshelving Product Specification and Price List.

### **Full Shelf Rail Kits**

PREMIUM Code	DIMENSION D x L	ELEMENTS Code	BASICS PLUS Code	DIMENSION D x L
Full Shelf Rail Ki	ts (2 sides, 2 ends	s)		
MPR600900	600 x 900 mm	ESR2436	CBR2436	610 x 910 mm
MPR6001000	600 x 1000	ESR2442	CBR2442	610 x 1070
MPR6001100	600 x 1100	ESR2448	CBR2448	610 x 1220
3/4 Shelf Rail Ki	3/4 Shelf Rail Kits (1 side, 2 ends)			
MPR6009003	600 x 900	ESR24363	CBR24363	610 x 910
MPR60010003	600 x 1000	ESR24423	CBR24423	610 x 1070
MPR60011003	600 x 1100	ESR24483	CBR24483	610 x 1220
Case Pack: 1 0	olor: Soft Gray (15	51).		

### **Single Side Rail Kits**

PREMIUM Code	LENGTH	ELEMENTS Code	BASICS PLUS Code	LENGTH
MPR600S	600 mm	ESR24S	_	610 mm
MPR700S	700	ESR30S	CBR30S	760
MPR800S	800	ESR36S	CBR36S	910
MPR900S	900	ESR42S	CBR42S	1070
MPR1000S	1000	ESR48S	CBR48S	1220
MPR1100S	1100	ESR54S	CBR54S	1380
MPR1200S	1200	ESR60S	CBR60S	1530
MPR1300S	1300	ESR72S	_	1830
MPR1400S	1400	Case Pack: 1	Color: Soft Gra	ay (151).
MPR1500S	1500	_		
MPR1600S	1600	_		
MPR1700S	1700	_		
Case Pack: 1		_		

Color: Soft Gray (151).

### **Single End Rail Kits**

PREMIUM Code	DEPTH	ELEMENTS Code	BASICS PLUS Code	DEPTH
MPR300E	300 mm	ESR14E		360 mm
MPR400E	400	ESR18E	CBR18E	460
MPR500E	500	ESR21E	CBR21E	540
MPR600E	600	ESR24E	CBR24E	610
Case Beek 1	Color Coff Crow	(151)		

STOCK PRODUCTS & COLORS AVAILABLE IN OUR EUROPEAN WAREHOUSE

ALL SHELF RAIL KITS: (151)

Case Pack: 1 Color: Soft Gray (151).





## CAMSHELVING<sup>®</sup> ACCESSORIES

Shelf Divider Bars (for 600/610 mm deep shelf only)

Create a custom service or storage station for food pans, boxes or dish racks. Install straight or angled dividers directly onto shelf traverses.

CODE	DESCRIPTION	
Premium Serie	S	
CSDBA	Angled Divider Bar	
CSDBS	Straight Divider Bar	
Elements Serie	S	
EDBA	Angled Divider Bar	
EDBS	Straight Divider Bar	
Case Pack: 4 Color: Speckled Gray (480).		



### **Ultimate Sheet Pan Rack for Single Shelf**

The lightweight, durable Ultimate Sheet Pan Rack for Single Shelf will transform your storage capabilities. Designed to fit securely on a 600 mm deep Premium Shelving Unit or 610 mm deep Elements and Basics Plus unit, this single shelf rack holds 6 full size 60 x 40 cm sheet pans in a compact space. Use to stage and hold prepped ingredients, defrost product in the cooler or quickly cool baked goods. Designed to accept pans directly out of a 176°C oven. Ships knockdown.

CODE	DESCRIPTION	DIMENSION D x L x H
Premium or Eleme	nts Series	
CSUPR6040S6	60 x 40 rack	612 x 465 x 514 mm
CSUPR1826S6	66 x 46 rack	603 x 514 x 514
Basics Plus Series	;	
CBUPR6040S6	60 x 40 rack	612 x 465 x 514
CBUPR1826S6	66 x 46 rack	603 x 514 x 514
Case Pack: 1 Co	lor: Brushed Graphi	te (580).

Patent Pending.





Single Shelf Security Cage (for 610 mm deep shelf only)

Securely store valuable products on a single shelf. Made of heavy duty, 304 stainless steel for use in any environment. Requires 457 mm height between shelves. Install on vented shelves only. Lock not included.

CODE	DIMENSION D x L x H
CSSC244818	640 x 1080 x 460 mm
Case Pack: 1	Color: Silver (000).



STOCK PRODUCTS & COLORS AVAILABLE IN OUR EUROPEAN WAREHOUSE CSUPR6040S6, CBUPR6040S6: (580)



## CAMSHELVING® UNIVERSAL STORAGE RACK





HOLDS EVERYTHING food pans, boxes, sheet pans, trays, and even pizza dough boxes A Unique Way to Create VERTICAL STORAGE SPACE

Easily create individual storage sections with rail panels. Available for Camshelving Premium, Elements and Basics Plus, 530 or 600 mm deep.



**CREATE "DRAWER" STORAGE** 

VERTICAL STORAGE between shelves eliminates unused space



Premium <sup>®</sup> Series	600 mm depth	MPUNVR600
Premium <sup>®</sup> Series		MPUNVRA600
Basics Plus® Series	530 mm depth	CBUNVR21
		CBUNVRA21
	COO man de ath	CBUNVR24
	600 mm depth	CBUNVRA24

### UTILITY SHELVING - CAMSHELVING® ULTIMATE #10 CAN RACK SYSTEM

Create the can storage system your operation needs with the Ultimate #10 Can Rack. This first ever plastic can rack makes storing and inventorying #10 and #5 cans so much easier.

- Front-loading, gravity-fed system supports FIFO organization and food rotation with no need to move the rack for loading or unloading.
- Made with easy to clean, smooth surfaces. Can be completely disassembled and run through the dishwasher.
- Lifetime warranty against rust and corrosion. Made from durable, reinforced plastic material.
- Single, Add-on Can Racks and Full-Size Can Rack Units each ship complete in 1 box. Units include pre-assembled post kits.

**Color:** Brushed Graphite (580). Ultimate #10 Can Rack is covered by U.S. Patents D828,145 S and D827,421 S.

NSF Component on shelving only.









Easy to assemble, a few simple parts click together to build single and add-on racks.

### **Storage Capacity**

	#10 Can	#5 Can
SINGLE OR ADD-ON CAN RACK	8 each	12 each
FULL-SIZE CAN RACK UNIT (660 x 915 x 1830, 3 tiers)	96	144

Holds #10 and #5 cans 170 to 179 mm tall.

### UTILITY SHELVING - CAMSHELVING® ULTIMATE #10 CAN RACK SYSTEM

### Full Size Stationary Can Rack Unit

This free-standing can rack holds up to 96 cans in a compact space. Install on the end of a Camshelving High Density unit for maximum space utilization. Ships knockdown in 1 box with 2 factory-assembled post kits.

### **Premium Series**



**Elements Series** 



### Full Size Stationary Add-on Can Rack Unit

Maximize every inch of linear space in your kitchen or dry storage area with an in-line can rack. With just 1 factory assembled post kit, connect a can rack to standard shelving units in a straight line by sharing posts.





### Partial Can Rack Storage

Install a single row of can storage on any 610 mm deep Camshelving unit, utilizing shelf space above or below for standard storage items.



### UTILITY SHELVING - CAMSHELVING® ULTIMATE #10 CAN RACK SYSTEM



DIMENSIONS D x L x H660 x 915 x 1830 mm660 x 915 x 1830 mm660 x 870 x 1830 mmCase Pack: 1Ships in 1 box.Premium Series Color: Speckled Gray (480).Elements Series Color: Brushed Graphite (580).

\*Unit includes: 2 pre-assembled post kits, 9 traverses, 15 panels and 72 brackets. \*\*Unit includes: 1 pre-assembled post kits, 9 traverses, 15 panels and 72 brackets.

### Single and Add-on Can Racks





CODE	UCR10R8	UCR10AR8
DESCRIPTION	Single Can Rack, 2 panels and 6 brackets	Add-on Can Rack, 1 panel and 6 brackets
DIMENSIONS D x L x H	660 x 235 x 394 mm	660 x 191 x 394 mm
Case Pack: 1 Color: Brushed Graphite (580).		

### STOCK PRODUCTS & COLORS AVAILABLE

IN OUR EUROPEAN WAREHOUSE

UCR10R8, UCR10AR8: (580)

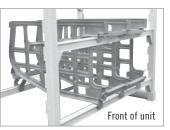
### **Can Racks Per Length**

SHELF Length	NUMBER OF CAN Racks per tier*	LEFTOVER Shelf space	#10 CAN HOLDING Capacity
610 mm	2	89 mm	16
765	3	51	24
915	4	0	32
1070	4	165	32
1220	5	127	40
1375	6	89	48
1525	7	51	56

\*1 Single Rack plus Add-on Racks.



660 x 864 x 1830 mm



**NOTE:** Each tier of can racks requires 3 traverses, 2 front and 1 rear. Leave two open dovetails above top traverse before installing the next traverse/tier. This allows space to load cans.

# CAMSHELVING® ULTIMATE SHEET PAN RACK

CAMBRO

Designed for durability. Buy once. Use forever.

## Molded-in Rails = No Broken Welds



Low maintenance, Easy to clean.

Quiet, smooth glide, swivel casters. All with brakes.







## CAMSHELVING® ULTIMATE SHEET PAN RACK for 46 x 66 cm Sheet Pans

## Full Size 🕡 🛛 Half Size 🕡 Undercounter 🕷

CODE	DIMENSIONS L x W x H*	RAIL Spacing	HOLDING Capacity	CASTER Type
Full Size Knockdown (KD) Unit	S			
UPR1826FP20	84,8 x 64,6 x 181,9 cm	7,62 cm	20 Sheet pans/trays	Plastic
UPR1826FP40	84,8 x 64,6 x 181,9 cm	3,81 cm	40 Sheet pans/trays	Plastic
Full Size Factory Assembled (	FA) Units			
UPR1826FPA20	84,8 x 64,6 x 181,9 cm	7,62 cm	20 Sheet pans/trays	Plastic
UPR1826FPA40	84,8 x 64,6 x 181,9 cm	3,81 cm	40 Sheet pans/trays	Plastic
<b>Color:</b> Brushed Graphite (580).	*Dimensions include 12,7 cm plastic casters.	ers. Weight capacity: 158,75 kg. per rack, 24,95 kg. per rail set.		
Half Size Knockdown (KD) Unit	2			
UPR1826HP12	81,4 x 64,8 x 120,6 cm	7,62 cm	12 Sheet pans/trays	Plastic
UPR1826HP20	84,8 x 64,6 x 105,1 cm	3,81 cm	20 Sheet pans/trays	Plastic
Color: Brushed Granhite (580)	*Dimensions include 12.7 cm plastic casters	Weight canacity, 79 38	kø ner rack 24.95 kø ner rail set	

Undercounter Knockdown (KD) Units				
UPR1826U8	78,4 x 59,1 x 84,1 cm	7,62 cm	8 Sheet pans/trays	Metal
UPR1826U15	78,4 kg x 59,1 x 80 cm	3,81 cm	15 Sheet pans/trays	Metal
Color- Brushed Graphite (580)	*Dimensions include 7.62 cm metal casters	Weight canacity, 10.82 k	a per rack 21.95 ka per rail set	

Color: Brushed Graphite (580). \*Dimensions include 7,62 cm metal casters. Weight capacity: 40,82 kg. per rack, 24,95 kg. per rail set



# CAMISHELVING® GN FOOD TROLLEYS





## Use in Kitchen, Freezer or Cooler

## Highly Durable

Low Maintenance

Quiet, smooth glide, swivel casters. All with brakes.











## **GN 1/1 Trolleys**

1 full-size pan per rail set, end load



UGNPR11H9 UGN

,	,	,
	6,5 cm	<b>x9</b>
	10 cm	x4

D 73,03 x L 43,8 x H 101,6 cm



**UGNPR11F18** D 73,03 x L 43,8 x H 170,7 cm

6,5 cm	<b>x18</b>
10 cm	<b>x9</b>

## GN 2/1 Trolleys

2 full-size pans per rail set, side load



**UGNPR21H18** D 83,5 x L 64,5 x H 101,6 cm

6,5 cm	x18
10 cm	<b>x8</b>



**UGNPR21F36 D** 83,5 x **L** 64,5 x **H** 170,7 cm

6,5 cm	x36
10 cm	<b>x18</b>



Unique top frame holds a full size food pan or cutting board. Use to protect contents below or create a light duty work space.



# PAN STOPS (New!)

Lock and secure pans on rails, especially during transport.

For GN Food Pan Trolleys

UGNPRPSF (Full Size) UGNPRPSH (Half Size)

## For Sheet Pan Racks

UPRPSF (Full Size)

UPRPSH (Half Size)

## MORE INFG



### StoreSafe StaySafe



## **FULL SIZE COVERS**

Protect contents held/staged in kitchens, coolers, or freezers.

## For GN Food Pan Trolleys

**GBCTUGNPR11** (Vinyl) **L** 66,3 x **W** 47,2 x **H** 154,4 cm **GBCTUGNPR21** (Vinyl) **L** 78,7 x **W** 67,9 x **H** 154,4 cm

New!

## For Sheet Pan Racks

**GBCTUPR** (Vinyl) **L** 81,3 x **W** 69,9 x **H** 162,5 cm **GBIRC272162** (Insulated) **L** 69,9 x **W** 54,6 x **H** 157,5 cm



## **UTILITY SHELVING**

### Premium Series Full-Wrap Security Cage for D 610 x L 1220 mm shelf and H 1700 mm stationary or H 1778 mm mobile

Store valuable products behind locked doors. Made of heavy-duty 304 stainless steel for use in any environment. Stationary or mobile units ship complete with factory assembled post kits, 2 vented shelves, 4 premium swivel casters with total locking brake for mobile unit and 1 full wrap security cage. Can be used with Divider Panels. Assembly requires bottom vented shelf. Additional shelves can be ordered separately. Cage and Units ship knockdown. Lock not included.



CODE	CPFWSC244860	CPU244864SUPKG	CPMU244867SUPKG
DESCRIPTION	Full-wrap Security Cage only	Full-wrap Stationary Security Unit	Full-wrap Mobile Security Unit
DIMENSION D x L x H	680 x 1276 x 1562 mm	680 x 1276 x 1638 mm	680 x 1276 x 1721 mm
COLOR	Silver (000)	Speckled Gray (480)	Speckled Gray (480)
Cose Dock 1 Cose only	ching in 1 hoy		

**Case Pack:** 1 Cage only ships in 1 box. Units ship in 2 boxes. Fit only Camshelving Premium Series made in the USA. Special Order. Allow 10 to 12 weeks for delivery for International delivery.

### Vertical Drying and Storage Rack

Promotes sanitary drying, safe handling and efficient storage for trays, sheet pans, cutting boards and lids. Can be used with Shelf Rails to prevent contents from sliding off.

Units ship complete with factory assembled mobile post kits, 6 traverses, 12 or 15 vertical drying cradles and premium swivel casters with total locking brake. Assembly required.



Modular 7-slot rack can be ordered separately to customize a drying and storage rack. Made of highly durable ABS plastic. Slots are spaced 3,33 cm wide and dividers are 6,35 cm high.

CODE	DIMENSIONS D x L x H	HOLDING Capacity	CASE Pack
Premium Series Vertical Dry	ring and Storage Rack		
MPMU61117DRPKG	600 x 1180 x 1790 mm	84 Trays	1
MPMU61317DRPKG	600 x 1380 x 1790	105 Trays	1
Vertical Drying and Storage Cradle for 600 mm deep shelf only (Fits all Camshelving® lines)			
CSDR7	597 x 260 x 95	_	1
CSDR73	597 x 260 x 95	_	3

Drying Rack Color: Speckled White (490). Drying Cradle Color: Soft Gray (151). 1220 mm long unit ships in 5 boxes. 1530 mm long unit ships in 6 boxes.



#### STOCK PRODUCTS & COLORS AVAILABLE IN OUR EUROPEAN WAREHOUSE MPMU61117DRPKG. MPMU61317DRPKG: (490)

MPMU61117DRPKG, MPMU61317DRPKG: (490) CSDR7, CSDR73: (151)

## UTILITY SHELVING

### Angled Drying and Storage Rack

Promotes sanitary drying, safe handling and efficient product organization with easy access to product.

Unit ships complete with factory assembled mobile post kits, 8 traverses, 16 angled drying cradles and premium swivel casters with total locking brake. Assembly required.



Uniquely designed cradle holds up to 8 each meal delivery pellets or use to dry, store and transport food pans and other commercial kitchen ware. Installs directly onto shelf traverses. Made of highly durable ABS plastic. Slots are spaced 6,03 cm apart.

CODE	DIMENSIONS D x L x H	HOLDING Capacity	CASE Pack	
Premium Series Angled Dr	ying and Storage Rack			
MPMU61217PDPKG	600 x 1280 x 1790 mm	128 Pellets and Bases or 16 GN 1/1 Food Pans	1	
Angled Drying and Storage	Angled Drying and Storage Cradle for 600 mm deep shelf only (Fits all Camshelving® lines)			
CSDR8	592 x 263 x 160	—	1	
CSDR84	592 x 263 x 160	—	4	
Drying Rack Color: Speckled White (490). MPMU61217PDPKG Ships in 5 boxes. Drying Cradle Color: Soft Gray (151).				

STOCK PRODUCTS & COLORS

#### STOCK PRODUCTS & COLORS AVAILABLE IN OUR EUROPEAN WAREHOUSE

MPMU61217PDPKG: (490) CSDR8, CSDR84: (151)

### **Dome Drying and Storage Rack**

Promotes sanitary drying, safe handling and efficient product organization with easy access to product.

Unit ships complete with factory assembled mobile post kits, 10 traverses, 10 dome drying cradles and premium swivel casters with total locking brake. Assembly required.



Use to dry and safely store up to 10 patient meal delivery domes or plate covers upright. Installs directly onto shelf traverses. Made of highly durable ABS plastic. Slots are spaced 7,78 cm apart.

CODE	DIMENSIONS D x L x H	HOLDING Capacity	CASE Pack
Premium Series Dome Dr	ying and Storage Rack		
MPMU6917DDPKG	600 x 980 x 1790 mm	100 Domes	1
Dome Drying and Storage Cradle for 600 mm deep shelf only (Fits all Camshelving® lines)			ines)
CSDDC24	597 x 415 x 86	_	1
CSDDC245	597 x 415 x 86	_	5
Drying Rack Color: Speckled White (490). MPMU6917DDPKG Ships in 3 boxes.			

Drying Rack Color: Speckled White (490). MPMU6917DDPKG Ships in 3 box Drying Cradle Color: Soft Gray (151).



## UTILITY SHELVING

### Elements Series 2-Shelf Vented Undercounter Units

Create storage in underutilized or hard-to-reach undercounter areas. Ideal for storing condiments, to-go containers, and paper disposables.

Stationary units include 2 factory assembled stationary post kits, 4 stationary traverses, stationary traverse dovetails and shelf plates. Mobile units include 2 factory assembled mobile post kits, 4 mobile traverses, mobile traverse dovetails, shelf plates, and 4 premium swivel casters with total locking brake.



CODE		DIMENSIONS D x L x H*
Stationary Units		
ESU183630V2		460 x 915 x 765 mm
ESU184830V2		460 x 1220 x 765
Mobile Units		
EMU142427V2		360 x 610 x 685
EMU143627V2		360 x 915 x 685
EMU144827V2		360 x 1220 x 685
Color: Brushed Graphite (580).	Ships in 1 box.	*Height includes casters.



### **Premium Series Flex Stations**

This versatile unit can serve as a convenient Grab and Go station, product merchandiser, or use for delivery staging area, utensil storage and much more.

Unit Includes: 2 factory assembled mobile post kits, 8 traverses, 36 angled divider bars (4 extra) 4 total locking casters and 24 identification tags. Assembly required.

Food pans, food boxes and other accessories sold separately.

CODE	DESCRIPTION	DIMENSIONS D x L x H*
CPMU244867FXPKG	Premium Series Flex Station	610 x 1220 x 1778 mm
Color: Speckled Gray (48	30). Ships in 1 box. *Height i	ncludes casters.



## CAMSHELVING® WALL SHELVES AND SHELF EXTENDERS



### Wall Shelves

- Expand storage space in kitchens, above work stations and sinks.
- Features virtually indestructible I-beam supports that hold up to 68 kg per shelf.
- Durable polypropylene withstands temperatures up to 88°C, and will not rust or corrode.
- Snap fit rail design allows shelves to snap on and off for easy cleaning.
- 5 cm backsplash and marine front edge controls spills and cross contamination.

### Shelf Extenders

- · Convert empty wall space into a functional storage area.
- Use with or without Camshelving Wall Shelves.
- Peg strips withstand temperatures up to 88°C, and will not rust or corrode.













Shelf Extenders ship in one carton and include:

LENGTH	PEG Strips	BRACKETS	HOOKS
910 mm	3	2	6
1220 mm	3	3	9

**STOCK PRODUCTS & COLORS AVAILABLE IN OUR EUROPEAN** WAREHOUSE CSWS1436SK, CSWS1448SK, CSWS1836SK, CSWS1848SK: (480)

### Wall Shelves 360 mm Depth

	FT			
CODE	CSWS1436SK	CSWS1448SK	CSWS1436VK	CSWS1448VK
DESCRIPTION	910 mm wall shelf, solid	1220 mm wall shelf, solid	910 mm wall shelf, vented	1220 cm wall shelf, vented
EXTERIOR DIMENSIONS	<b>L</b> 915 x <b>D</b> 360 x <b>H</b> 340 mm	L 1220 x D 360 x H 340 mm	L 915 x D 360 x H 340 mm	L 1220 x D 360 x H 340 mm

Case Pack: 1

### **Wall Shelves** 460 mm Depth



### **Shelf Extenders**



CODE	CSWS1836SK	CSWS1848SK	CODE	CSWS36EK	CSWS48EK
DESCRIPTION	910 mm wall shelf, solid	1220 mm wall shelf, solid	DESCRIPTION	910 mm Shelf Extender	1220 mm Shelf Extender
EXTERIOR DIMENSIONS	<b>L</b> 915 x <b>D</b> 460 x <b>H</b> 340 mm	L 1220 x D 460 x H 340 mm	EXTERIOR DIMENSIONS	<b>L</b> 900 x <b>D</b> 50 x <b>H</b> 390 mm	<b>L</b> 1220 x <b>D</b> 50 x <b>H</b> 390 mm
Case Pack: 1			Case Pack: 1		

## S-SERIES DUNNAGE RACKS AND CAMLINK®





### S-Series Dunnage Racks

- Keep frozen, cold or dry inventory 30,5 cm safely off the floor.
- One piece construction and sturdy legs provide strength and stability.
- Heavy duty polypropylene is safe to -38°C, and will not rust, corrode or bend.
- Choose slotted tops for maximum air circulation around perishable products.
- Solid tops catch spills for easy clean up.

Colors: Dark Brown (131), Speckled Gray (480). STOCK PRODUCTS & COLORS AVAILABLE IN OUR EUROPEAN WAREHOUSE DRS300, DRS360, DRS480, DRS600: (480)



300 x 533 x 760 mm	680 kg
300 x 533 x 915	680
300 x 533 x 1220	1,360
300 x 533 x 1525	1,360
300 x 533 x 760	680
300 x 533 x 915	680
300 x 533 x 1220	1,360
300 x 533 x 1525	1,360
	300 x 533 x 915 300 x 533 x 1220 300 x 533 x 1525 300 x 533 x 760 300 x 533 x 915 300 x 533 x 1220

### Camlink

Camlink connectors securely lock dunnage racks together for greater stability.

CODE	CASE Pack
DRLNK	6



#### **Color:** Black (110).

Camlink fits all sizes and styles. One free Camlink supplied with every Dunnage Rack.



# CANBRO® FOOD STORAGE

Commitment to food safety relies on durable, consistent food storage products. Prep, store and serve across a wide range of temperatures and environments. All of our food storage products resist acid, oils, stains, and odors. That means years of service in a commercial kitchen without compromising quality.



## The Most Efficient **Food Storage System Ever**





Virtually unbreakable Camwear®, with polycarbonate, withstands temperatures from -40°C to 99°C.





## MORE Storage Capacity

**SEVEN SIZES** from 1,9 - 20,8 L

> HELPFUL MARKS

Graduation marks are both engraved and color-printed to ensure long-term readability.

New!

6 qt

4 qt

at

6 L

4 L



are printed on the outside for quick inventory management.


Note: All graduations are approximate.

POLYCARBONATE CAMSQUARE® FRESHPRO FOOD STORAGE CONTAINERS



# FRESHNESS<sup>2</sup>

**Easy Seal Cover** 





Easy on/off cover



**Prevents spills** 

## **Maximizes Freshness**

**Extends shelf life by** 2 DAYS

### INDUSTRY-FIRST Drain shelves for square storage containers

## POLYCARBONATE CAMSQUARE<sup>®</sup> FRESHPRO FOOD STORAGE CONTAINERS



# FOOD SAFETY2



## POLYCARBONATE CAMSQUARE<sup>®</sup> FRESHPRO FOOD STORAGE CONTAINERS



# ERGONOMICS

## **Curved Corners & Recessed Handles**



Curved corners for safe 4-sided pouring



**Ergonomic handling** 



Textured grip



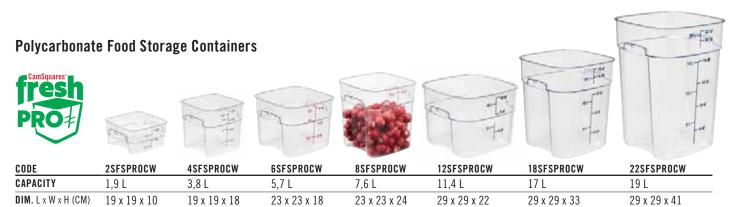
Easy to carry



## **POLYCARBONATE CAMSQUARE® FRESHPRO FOOD STORAGE CONTAINERS**







Case Pack: 6 Color: Clear (135).

Easy Seal Covers			
CODE	SFC2FPPP	SFC6FPPP	SFC12FPPP
DESCRIPTION	Fits 2 & 3,8 L	Fits 5,7 & 7,5 L	Fits 11, 17 & 19 L
COLOR	Translucent Green (265)	Translucent Red (266)	Translucent Blue (267)

Case Pack: 6. FreshPro Easy Seal Covers not compatible with CamSquares Classic Series Containers.



Case Pack: 6. FreshPro Drain Shelves not compatible with CamSquares Classic Series Containers.

## POLYCARBONATE CAMSQUARE® CLASSIC FOOD STORAGE CONTAINERS







Case Pack: 6 Color: Clear (135). Height includes covers. \*\*Dimensions include handles.

**STOCK PRODUCTS & COLORS** AVAILABLE IN OUR EUROPEAN WAREHOUSE ALL CAMWEAR: (135)

### Seal Covers for Polycarbonate CamSquare Classic Series\*

CODE	SFC2SCPP	SFC6SCPP	SFC12SCPP
DESCRIPTION	Fits 1,9 & 3,8 L	Fits 5,7 & 7,6 L	Fits 11,4, 17,2 & 20,8 L
Case Pack: 6	Color: Translucent (190).		

Note: All graduations are approximate. \*Seal Covers fit Camwear CamSquare Classic containers only and are not airtight. Personalization available on non-food contact areas only. See cresting section for information, ordering and pricing.



AVAILABLE IN OUR EUROPEAN WAREHOUSE SFC2SCPP, SFC6SCPP, SFC12SCPP: (190)

**STOCK PRODUCTS & COLORS** 





Ideal for Fresh herbs Spice blends Condiments Mise en place

New!

INDUSTRY-FIRST

Commercial Grade One Liter and Half Liter Sizes

# The Reusable and Sustainable Solution





### **Easy Seal Cover**



Stays firmly in place Prevents spills Extends food shelf life Easy on/off cover Peg hole for sanitary drying

1L

1/2 L



**Translucent Polypropylene Food Storage Containers** 

### One Cover Fits Both Container Sizes

**Personalization** 



HFSFSPROPP CAPACITY: ½ L DIMENSIONS L x W x H: 12 cm x 12 cm x 6,5 cm Case Pack: 6 Color: Translucent (190).



1SFSPROPP	
CAPACITY: 1 L	
DIMENSIONS L >	<b>« W x H:</b> 12 cm x 12 cm x 11,8 cm
Case Pack: 6	Color: Translucent (190).

**Easy Seal Cover** 



SFC1FPPP DESCRIPTION: Fits ½ & 1 L Case Pack: 6 Color: Translucent (190).

Patent Applied For

## CAMSQUARES® CLASSIC SERIES TRANSLUCENT POLYPROPYLENE & POLYETHYLENE FOOD STORAGE CONTAINERS



### Translucent Polypropylene

- Translucent material provides some content visibility and high chemical resistance.
- Withstands temperatures from -40° to 70°C.
- Easy to read graduations are printed on the outside for at a glance inventory management.



### Polyethylene

- Economical storage choice.
- Made of impact, stain and chemical resistant opaque material.
- Withstands temperatures from -40° to 70°C.







### **Covers for Camwear® CamSquares Classic** Series Translucent and **Poly CamSquares**

- Snap-tight polyethylene covers feature thumb tabs for easy removal.
- Colored covers match up with colored graduation marks on containers.





### **Personalization**

Personalize food storage products to identify menu items, add fill lines for recipes, or use personalization in multiple languages to help ensure product quality and consistency.

For more information see the "Promote Your Brand" page located in the Table section of this catalog.



## CAMSQUARE® TRANSLUCENT POLYPROPYLENE & POLYETHYLENE **FOOD STORAGE CONTAINERS**



	11-1-1011 11-1-1011 11-1-1011 11-1-101 11-1-101 11-1-101 11-1-101						
Translucent Polypropylene	the second		444 - 447 47 - 448 47 - 448	10 - 100 10 - 100 10 - 100 10 - 100			
CODE	2SFSPP	4SFSPP	6SFSPP	8SFSPP	12SFSPP**	18SFSPP**	22SFSPP**
CAPACITY	1,9 L	3,8 L	5,7 L	7,6 L	11,4 L	17,2 L	20,8 L
DIM. L x W x H (CM)	18,5 x 18,5 x 10	18,5 x 18,5 x 18,7	21,5 x 21,5 x 18,5		25,6 x 31 x 21	25,6 x 31 x 32	25,6 x 31 x 40
Case Pack: 6 Color: Tr	ranslucent (190). H	leight includes covers.	**Dimensions includ	e handles.			

**STOCK PRODUCTS & COLORS AVAILABLE IN OUR EUROPEAN** WAREHOUSE

2SFSPP, 4SFSPP, 6SFSPP, 8SFSPP, 12SFSPP,

18SFSPP, 22SFSPP: (190)	, ,						
				and the second se			
Polyethylene		# * *	100 - 100 10 - 100 10 - 100		ディー		1 1
CODE	2SFSP	4SFSP	6SFSP	8SFSP	12SFSP**	18SFSP**	22SFSP**
CAPACITY	1,9 L	3,8 L	5,7 L	7,6 L	11,4 L	17,2 L	20,8 L
DIM. L x W x H (CM)	18,5 x 18,5 x 10	18,5 x 18,5 x 18,7	21,5 x 21,5 x 18,5	21,5 x 21,5 x 23	25,6 x 31 x 21	25,6 x 31 x 32	25,6 x 31 x 40
Ossa Dask C Oslan N	atural White (140)	Height includes sources	**Dimensions include	handlaa			

Case Pack: 6 Color: Natural White (148). Height includes covers. \*\*Dimensions include handles.

### **Universal Covers\***

CODE	SFC2	SFC6	SFC12
COLOR	Kelly Green (452)	Winter Rose (451)	Midnight Blue (453)
DESCRIPTION	Fits 1,9 & 3,8 L	Fits 5,7 & 7,6 L	Fits 11,4, 17,2 & 20,8 L

Case Pack: 6

**STOCK PRODUCTS & COLORS** AVAILABLE IN OUR EUROPEAN

WAREHOUSE

SFC2: (452)

SFC6: (451) SFC12: (453) Note: All graduations are approximate. ...... \*Fit all Camsquares.

......... Personalization available on non-food contact areas only. See cresting section for information, ordering and pricing.



## CAMWEAR<sup>®</sup> POLYCARBONATE ROUND FOOD STORAGE CONTAINERS

STRONG



Store ingredients, or transport ready-to-serve, or carry partially-prepared foods. Clear Camwear allows for easy content identification at a glance. Reduce the risk of contamination and enhance food safety. Round shape promotes proper air circulation, and is ideal for stirring soups and sauces.

Virtually unbreakable Polycarbonate withstands temperatures from -40°C to 99°C

8

## QUALITY, Molded in

Broad, molded-in handles on the larger sizes ease carrying while the holes allow for quick and sanitary drying.

### STAIN-RESISTANT Resists food acids, oils &

alcohol odors and stains.

## CAMWEAR Polycarbonate Covers

- Snap on covers fit tightly.
- Stain resistant to food acids & oils.
- Withstands temperatures from -40°C to 99°C.

## INVENTORY MANAGEMENT

Color graduations are printed on the outside for quick inventory managment.

Graduation marks are both engraved AND color printed to ensure long-term readability.

## **SPILL-RESISTANCE**

Inner and outer seals provide excellent spill resistance.

12qt.

8at.

Aat.

10L

5L

## **CAMWEAR® ROUND STORAGE CONTAINERS**





Camwear	+ -		1111	and the second sec		the second s		1 1 1 1
CODE	RFSCW1	RFSCW2	RFSCW4	RFSCW6	RFSCW8	RFSCW12	RFSCW18	RFSCW22
CAPACITY	0,9 L	1,9 L	3,8 L	5,7 L	7,6 L	11,4 L	17,2 L	20,8 L
TOP DIAMETER (CM)	15,4	20,8	20,8	25,2	25,2	37,8	37,8	37,8
HEIGHT (CM)	12,7	11,1	21,8	20,2	27,6	21,3	30,5	38,1
CASE PACK	12	12	12	12	12	6	6	6

**Color:** Clear (135). Top diameter dimension includes handle. Height dimension includes cover. Two year warranty on Camwear Rounds.





**Camwear Covers** 

### **Seal Covers for Camwear Rounds**

DESCRIPTION	CASE Pack	CODE	DESCRIPTION	CASE PACK	CODE
Fits 0,9 L	12	RFSCWC1	Fits 0,9 L	12	RFS1SCPP
Fits 1,9 L & 3,8 L	12	RFSCWC2	Fits 1,9 L & 3,8 L	12	<b>RFS2SCPP</b>
Fits 5,7 L & 7,6 L	12	RFSCWC6	Fits 5,7 L & 7,6 L	12	RFS6SCPP
Fits 11,4 L, 17,2 L & 20,8 L	6	RFSCWC12	Fits 11,4 L, 17,2 L & 20,8 L	6	RFS12SCPP
Color: Clear (135).			Color: Translucent (190).		

# TRANSLUCENT POLYPROPYLENE & POLYETHYLENE ROUND FOOD STORAGE CONTAINERS

#### Translucent Polypropylene

- Translucent material offers some product visibility.
- Rounds are durable and resistant to stains.
- Withstands temperatures from -40° to 70°C.
- Snap on covers fit tightly to protect contents and extend product freshness.

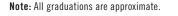
**Note:** All graduations are approximate. **Note:** To order Round Food Storage Containers without imprinted graduations, simply add "N" to the end of the code number.







- Impact, stain and chemical resistant material.
- An affordable storage choice.
- Safe from -40° to 70°C.
- Snap on covers fit tightly yet are easily removed.



**Note:** To order Round Food Storage Containers without imprinted graduations, simply add "N" to the end of the code number.

Lids are not interchangeable.









# TRANSLUCENT POLYPROPYLENE & POLYETHYLENE ROUND FOOD STORAGE CONTAINERS



Translucent Polypropylene	1+1	1.0	++++	1.1.4	12 2 2		11111	41.1.1
CODE	RFS1PP	RFS2PP	RFS4PP	RFS6PP	RFS8PP	RFS12PP	RFS18PP	RFS22PP
CAPACITY	0,9 L	1,9 L	3,8 L	5,7 L	7,6 L	11,4 L	17,2 L	20,8 L
TOP DIAMETER (CM)	15,4	20,8	20,8	25,2	25,2	37,8	37,8	37,8
HEIGHT (CM)	12,7	11,1	21,8	20,2	27,6	21,3	30,5	38,1
CASE PACK	12	12	12	12	12	6	6	6

**Color:** Translucent (190). Top diameter dimension includes handle. Height dimension includes cover.

Polyethylene	+1	T.	1111	++4	Part -	11-1-	11 1 1 1	4144
CODE	RFS1	RFS2	RFS4	RFS6	RFS8	RFS12	RFS18	RFS22
CAPACITY	0,9 L	1,9 L	3,8 L	5,7 L	7,6 L	11,4 L	17,2 L	20,8 L
TOP DIAMETER (CM)	15,4	20,8	20,8	25,2	25,2	37,8	37,8	37,8
HEIGHT (CM)	12,7	11,1	21,8	20,2	27,6	21,3	30,5	38,1
CASE PACK	12	12	12	12	12	6	6	6

**Color:** Natural White (148). Top diameter dimension includes handle. Height dimension includes cover.

#### **Covers for Translucent Polypropylene Rounds**

#### **Covers for Polyethylene Rounds**

DESCRIPTION	CASE PACK	CODE
Fits 0,9 L	12	RFSC1PP
Fits 1,9 L & 3,8 L	12	RFSC2PP
Fits 5,7 L & 7,6 L	12	RFSC6PP
Fits 11,4 L, 17,2 L & 20,8 L	6	RFSC12PP
Color: Translucent (190).		

DESCRIPTION	CASE Pack	CODE
Fits 0,9 L	12	RFSC1
Fits 1,9 L & 3,8 L	12	RFSC2
Fits 5,7 L & 7,6 L	12	RFSC6
Fits 11,4 L, 17,2 L & 20,8 L	6	RFSC12
Color: Natural White (148).		

# CAMWEAR<sup>®</sup> FOOD STORAGE BOXES **ELIMINATE THE HAZARD OF CROSS CONTAMINATION**

interchangeable.

(NSF.)

2

PRORATED

 $(\mathbf{R})$ 

h

Extend the freshness of ingredients and eliminate points of cross contamination by transferring product into food boxes at the receiving dock. A safe solution for storing bulk fruits and vegetables. Clear Camwear allows visibility for product identification. Snap tight Camwear Flat Lids or SlidingLids, sold separately, remain in place and

won't come off during transport.



Available in Safety Red or Yellow to reduce the risk of cross contamination.

> SlidingLid provides easy access to contents without removing the lid.

Withstands temperatures from -40° to 99°C for use in coolers and freezers.

Molded-in handles ease carrying.

> Crystal clear, durable Camwear allows for easy product identification.

> > Smooth surface is easy to clean. Stain and odor resistant.

> > > Texturing on bottom of boxes reduces scratching.

#### **Camwear Flat Lids**

- Snap-tight covers won't come off during transport.
- Top molded-in rails for safer, more secure stacking.
- Durable Camwear is safe from -40° to 99°C.



#### **Camwear SlidingLids**<sup>™</sup>

- Lid slides back to easily access contents, minimizing handling.
- Reduces the risk of cross contamination since lid remains on food box.
- Made of virtually unbreakable Camwear.



# **CAMWEAR®** FOOD STORAGE BOXES





#### Camwear Food Storage Boxes

3CW		
130 W	·₩ ● 18266CW	18269CW
66 x 9	46 x 66 x 15	46 x 66 x 23
1	33,1	49,2
	6	4
	66 x 9	66 x 9 46 x 66 x 15

				C C C	
CODE	182612CW	182615CW	12183CW	• <b>:</b> • ● 12186CW	•:• 12189CW
DIMENSIONS (CM)	46 x 66 x 30	46 x 66 x 38	30,5 x 46 x 9	30,5 x 46 x 15	30,5 x 46 x 23
APPROX. CAPACITY	(L) 64,4	83,3	6,6	11,4	18
CASE PACK	4	3	6	6	6

Color: Clear (135). 18266CW & 12186CW available in: 
Safety Red (467), 
Safety Yellow (464). Please contact customer service for more information.



Case Pack: 6 Color: Clear (135). 1826CCW & 1218CCW available in: • Safety Red (467), 🕂 Safety Yellow (464).

STOCK PRODUCTS & COLORS AVAILABLE IN OUR EUROPEAN WAREHOUSE

18263CW, 18266CW, 18269CW, 182612CW, 182615CW, 12183CW, 12186CW, 12189CW, 1826CCW, 1218CCW: (135)

# CAMWEAR<sup>®</sup> FOOD STORAGE BOX ACCESSORIES

#### ColanderKit™

- A complete food safety system packaged in one carton.
- Store raw meats, fish on ice or bulk produce safely.
- Juices and liquids drip into the food box below for quick and easy disposal.
- Reduces handling and risk of cross contamination.
- ColanderKit Includes:
  - 1 20 cm Deep Colander
  - 1 46 x 66 x 23 cm Food Box
  - 1 46 x 66 cm SlidingLid  $^{\scriptscriptstyle\rm TM}$





#### **Camwear Colanders**

- Enhances food quality and reduces risk of cross contamination.
- Liquids and juices drain directly into food box for improved food safety.
- Ideal for draining fruits and vegetables, thawing meat or poultry, or storing seafood on ice.
- Fits Camwear 46 x 66 cm Food Storage Boxes only.

#### **Camwear Drain Shelves**

- Lifts contents out of liquids to enhance food quality and freshness.
- Made of virtually unbreakable Camwear.
- Camwear drain shelves fit in both Camwear boxes and white poly boxes.





Accessories			And a stranger		Light Court
CODE	1826DSCW	1218DSCW	1826CLRCW (12,7 CM DEEP)	18268CLRCW (20 CM DEEP)	18268CLRKIT
DESCRIPTION	Drain shelf	Drain shelf	Colander	Colander	ColanderKit
DIMENSIONS	Fits all 46 x 66 cm food storage boxes	Fits all 30,5 x 46 cm food storage boxes	Fits Camwear food storage boxes only 46 x 66 x 15 cm and deeper	Fits Camwear food storage boxes only 46 x 66 x 23 cm and deeper	One 20 cm deep colander one 46 x 66 x 23 cm food box one 46 x 66 cm SlidingLid™
CASE PACK	6	6	6	4	1 Kit
<b>Color:</b> Clear (135).					

# **POLYETHYLENE FOOD STORAGE BOXES & CAMWEAR® ACCESSORIES**





#### Polyethylene Food (BPA FREE) Storage Boxes

- Economical choice for storing bulk produce and ingredients.
- Impact, stain and chemical resistant material.
- 18263P CODE 18266P 18269P DIMENSIONS (CM) 46 x 66 x 9 46 x 66 x 15 46 x 66 x 23 **APPROX. CAPACITY** 18,9 L 33,1 L 49,2 L CASE PACK 6 6 6

6

• Withstands temperatures from -40° to 70°C.

CODE	182612P	182615P	12183P	12186P	12189P
DIMENSIONS (CM)	46 x 66 x 30	46 x 66 x 38	30,5 x 46 x 9	30,5 x 46 x 15	30,5 x 46 x 23
APPROX. CAPACITY	64,4 L	83,3 L	6,6 L	11,4 L	18 L

6

CASE PACK 4 Color: Natural White (148).

Polyethylene (F	PPA REE	
CODE	1826CP FLAT LID	1218CP FLAT LID
DIMENSIONS (CM)	45,7 x 66	30,5 x 45,7
Color: Natural White (148).	Case Pack: 6	

3

**STOCK PRODUCTS & COLORS** AVAILABLE IN OUR EUROPEAN WAREHOUSE

1826DSCW. 1826CLRCW. 18268CLRCW: (135) 1826CP, 18269P, 182615P: (148)

6

Camwear and Polyethylene Lids are not interchangeable.

#### **Camchiller**<sup>®</sup>

• Extend cold holding time or enhance safe holding below 5°C when frequent access is required.

CODE	<b>CP814</b> (20 x 36 CAMCHILLER)
FITS INTO FOOD BOXES	12189CW, 12189P, 12186CW, 12186P
DIMENSIONS L x W x H	35,56 x 20,32 x 3,8 cm
Case Pack: 1 Color: Cold Blue (159).	



# **FOOD ROTATION LABELS**

#### Endure Food Identification Labels

- Reusable label stays on through 300+ washes.
- Supports food safety and FIFO rotation.
- Adheres only to Camwear<sup>®</sup> polycarbonate containers and food pans.
- Use a wax marker/grease pencil to write on label.
- Withstands temperatures of -40°C - 85°C

#### Label color: White (148).

\*Available for ordering in cases only. No broken cartons.



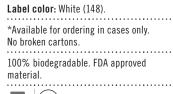


New

CASE CODE	23SLRB6250
LABEL SIZE	5 x 7,6 cm
CASE PACK	6 rolls, 250 Labels per roll

#### StoreSafe® Labels

- Label and adhesive dissolve in less than 30 seconds.
- Run under hot or cold water or through the dishwasher.
- Safe for all sewer and septic systems and will not build up in drains.
- Withstands freezing temperatures as low as -40°C.
- Withstands high heat temperatures up to 93°C for 4 hours.
- Microwave safe.
- Leaves behind no sticky residue which can be a breeding ground for bacteria.
- Assists in a proper First In First Out (FIFO) food storage system.
- 100% dissolvable and biodegradable.

















CAMBRO	0000
Res-131	

CASE CODE	23SL	1252SLB250	1252SLINB250	23SLB250 / 23SLB6250	23SLINB250 / 23SLINB6250
DESCRIPTION	Retail Blister Pack	Half Size Bulk Dispenser Pack	Half Size Bulk Dispenser Pack	Bulk Dispenser Pack	Bulk Dispenser Pack
LABEL SIZE	5 x 7,6 cm	3 x 5 cm	3 x 5 cm	5 x 7,6 cm	5 x 7,6 cm
CASE PACK	20 rolls, 100 labels per roll	24 rolls, 250 labels per roll	24 rolls, 250 labels per roll	24 rolls / 6 rolls, 250 labels per roll	24 rolls / 6 rolls, 250 labels per roll

StoreSafe Label Blister Pack is covered by U.S. Patent 690,589 S.

	CARDS
BOX CODE	<b>SLL30</b> (Avery <sup>®</sup> 5160)
LABEL SIZE	2,54 x 6,35 cm
CASE PACK	100 sheets, 30 labels per sheet 21,6 x 27,9 cm sheet size





STOCK PRODUCTS & COLORS AVAILABLE IN OUR EUROPEAN WAREHOUSE

1252SLB250, 1252SLINB250, 23SLINB6250, 23SLB250, 23SLINB250

Dissolves completely off all containers when placed through dishwasher or under running water.



# **CAMWEAR®** GASTRONORM FOOD PANS

D



Store, transport, and serve all in one pan. Precisely designed by Gastronorm GN specifications, with a large radius bottom to reduce food waste.

Camwear GN pans are not recommended for steam table or microwave use. See H-Pan<sup>™</sup> section for high heat applications.



UNBREAKABLE The Gastronorm Food Pan is virtually unbreakable for a lasting storage solution. **CLARITY** Check contents while reducing handling and cross contamination.

### HOT or NOT Withstands a wide range of

temperatures: -40°C to 99°C

NO REACTION Polycarbonate Food Pans will

not react or stain with acids or oils.

# COLD TEST

STAINLESS Steel pan

CAMWEAR Food Pan

# CAMWEAR<sup>®</sup> GASTRONORM FOOD PANS SIZE, & ODDEDING INFORMATION



<b>ORDERING INI</b>	FORMATION				staysaje
	CONFIGURATIONS	PAN Code	PAN Depth	APPROXIMATE Capacity	<b>Colors:</b> Clear (135), White (148), Black (110). *82CW is not available in
	GN 1/1	12CW	6,5 cm	8,5 L	Black (110). 82CW is not available in Black (110). 18CW and 28CW available in
	32,5 x 53 cm	14CW	10	13	Clear (135) only.
		16CW	15	19,5	Drain Shelf Color: Clear (135). Colander Color: Clear (135).
		18CW	20	25,6	All Camwear GN Food Pans are made of
		10CWD	_	Drain shelf	FDA approved materials. All Camwear GN Food Pans are designed to CEN Gastronorm Standard EN 631-1.
~	ON 1/2 long	221 001	C F	2	Personalization available on non-food
	GN 1/2 Long 16,2 x 53 cm	22LPCW 24LPCW	6,5 10	3 5	contact areas only. See cresting section for information and ordering.
	,	20LPCWD	10	5 Drain shelf	
					NSE V I I V I V I V I V I V I V I V I V I
	GN 1/2	22CW	6,5	3,9	STOCK PRODUCTS & COLORS Available in our European
	26,5 x 32,5 cm	24CW	10	5,9	WAREHOUSE
		26CW	15	8,9	10CWD, 18CW, 20CWD, 28CW, 30CWD, 40CWD,
		28CW	20	11,7	60CWD, 90CWD, 92CW, 96CW: (135) 12CW, 14CW, 16CW, 22LPCW, 24LPCW, 22CW,
		20CWD		Drain shelf	24CW, 26CW, 32CW, 42CW, 44CW, 46CW, 62CW,
					94CW: (135), (110) 36CW, 64CW, 66CW: (135), (110), (148) 24CW, 29CW, (135), (140)
	GN 1/3	32CW	6,5	2,4	<b>34CW, 38CW:</b> (135), (148)
	17,6 x 32,5 cm	34CW	10	3,6	
		36CW	15	5,3	
		38CW	20	6,9	
<u> </u>		30CWD		Drain shelf	
					Drain Shelves
	GN 1/4	42CW	6,5	1,7	<ul> <li>Keeps products out of liquids</li> </ul>
	16,2 x 26,5 cm	44CW	10	2,5	and promotes drainage.
		46CW	15	3,7	<ul> <li>Available for all food pan sizes.</li> </ul>
		40CWD	—	Drain shelf	
	GN 1/6	62CW	6,5	1	
	16,2 x 17,6 cm	64CW	10	1,5	The state of the s
	, ,	66CW	10	2,2	
		60CWD		Drain shelf	
~					
	GN 1/8	82CW*	6,5	0,7	
	16,12 x 13,17 cm	84CW	10	1	
		86CW	15	1,5	
		80CWD		Drain shelf	
					and the second
	GN 1/9	92CW	6,5	0,57	STATES TO A
	10,8 x 17,6 cm	94CW	10	0,85	<b>经过产生</b> 一种资源
		96PCW	15	1,4	- Carl and a star
		90CWD		Drain shelf	A COLORADO
		Case Pack: 6			96PCW

# **CAMWEAR® LID SIZES & ORDERING INFORMATION**

#### **Flat Cover**

Available in all pan sizes.

#### **Cover with Handle**

Deep molded handle provides secure grip and also includes a peg hole for sanitary drying. Available in black to help block light, reducing discoloration of meats and cheeses.

# Notched Cover with Handle

Notched cover allows utensils to remain in pan and off of potentially contaminated counters. Includes peg hole for sanitary drying.

#### Seal Cover

Designed to fit Camwear and translucent food pans, Seal Covers feature an inner seal that provides superior spill resistance and extends shelf life up to 3 days.

#### FlipLid®

Flip up lid to easily access contents. Food can be held without getting dried out, increasing yields. Reduces points of cross contamination.

#### Notched FlipLid

Flip Lid with notch to rest spoon in contents with lid closed.

#### GripLid®

Molded-in polyurethane gasket on the lid grips the side of the food pan airtight, reducing spills and points of cross contamination.

#### STOCK PRODUCTS & COLORS AVAILABLE IN OUR EUROPEAN WAREHOUSE

10PPCWSC, 20PPCWSC, 30PPCWSC, 40PPCWSC, 60PPCWSC, 90PPCWSC: (190) 10CWC, 10CWCH, 10CWCHN, 10CWGL, 20LPCWC, 20CWC, 20CWCH, 20CWCHN, 20CWGL, 30CWC, 30CWCH, 30CWCHN, 30CWGL, 40CWC, 40CWCH, 60CWC, 60CWCHN, 60CWGLN, 60CWGL, 90CWC: (135)

FITS PANS	LID Code	DESCRIPTION
GN 1/1	10CWC	Flat cover
32,5 x 53 cm	10CWCH*	Cover with handle
	10CWCHN*	Notched cover with handle
	10CWGL	GripLid
	10PPCWSC	Seal cover
GN 1/2 Long 16,2 x 53 cm	20LPCWC	Flat cover
01110	000000	
GN 1/2 26,5 x 32,5 cm	20CWC	Flat cover
20,3 x 32,3 011	20CWCH*	Cover with handle
	20CWCHN*	Notched cover with handle
	20CWL	FlipLid
	20CWLN	Notched FlipLid
	20CWGL	GripLid
	20PPCWSC	Seal cover
GN 1/3	30CWC	Flat cover
17,6 x 32,5 cm	30CWCH*	Cover with handle
	30CWCHN*	Notched cover with handle
	30CWL	FlipLid
	30CWLN	Notched FlipLid
	30CWGL	GripLid
	30PPCWSC	Seal cover
GN 1/4	40CWC	Flat cover
16,2 x 26,5 cm	40CWCH*	Cover with handle
	40CWCHN*	Notched cover with handle
	40PPCWSC	Seal cover
GN 1/6	60CWC	Flat cover
16,2 x 17,6 cm	60CWCH*	Cover with handle
	60CWCHN*	Notched cover with handle
	60CWL	FlipLid
	60CWLN	Notched FlipLid
	60CWGL	GripLid
	60PPCWSC	Seal cover
	222	Flat cover
GN 1/8	80CWC	
GN 1/8 16,12 x 13,17 cm		
GN 1/8 16,12 x 13,17 cm	80CWCH	Cover with handle
GN 1/8 16,12 x 13,17 cm		Cover with handle
16,12 x 13,17 cm	80CWCH 80CWCHN 80PPCWSC	Cover with handle Notched cover with handle Seal cover
16,12 x 13,17 cm GN 1/9	80CWCH 80CWCHN 80PPCWSC 90CWC	Cover with handle Notched cover with handle Seal cover Flat cover
16,12 x 13,17 cm	80CWCH 80CWCHN 80PPCWSC 90CWC 90CWCN	Cover with handle Notched cover with handle Seal cover Flat cover Flat notched cover
16,12 x 13,17 cm GN 1/9	80CWCH 80CWCHN 80PPCWSC 90CWC 90CWCN 90CWL*	Cover with handle Notched cover with handle Seal cover Flat cover Flat notched cover FlipLid cover
16,12 x 13,17 cm GN 1/9	80CWCH 80CWCHN 80PPCWSC 90CWC 90CWCN	Cover with handle Notched cover with handle Seal cover Flat cover Flat notched cover

**Color:** Clear (135). **Seal Cover Color:** Translucent (190). **Cover with Handle Colors:** Clear (135), Black (110).

Personalization available on non-food contact areas only. See cresting section for information and ordering. FlipLids are covered by U.S. Patent Des. 420,849, 422,838 & 427,012. GripLids are covered by U.S. Patent D 446,076 & Utility Patent 6,273,288 B1.





# CAMWEAR<sup>®</sup> COLANDER PANS

- Rinse, drain and store all in one pan.
- Liquids drain easily into the food pan below for enhanced food quality and reduced handling.
- Colanders simply lift out of the food pan for safe and quick disposal of liquids.
- Ideal for prepped produce, storing seafood on ice, and defrosting and storing meats and poultry.
- Camwear flat covers, covers with handles and notched covers with handles fit on pans with colanders.







Drain hole dimension: 6 mm

13CLRCW with 14CW Food Pan



Rinse



Drain





CONFIGURATIONS	PAN CODE	COLANDER Depth	FITS CAMWEAR Pan Depth*
GN 1/1	13CLRCW	7,6 cm	10 cm
32,5 x 53 cm	15CLRCW	12,7	15
GN 1/2 26,5 x 32,5 cm	23CLRCW	7,6	10
	25CLRCW	12,7	15
GN 1/3 17,6 x 32,5 cm	33CLRCW	7,6	10
	35CLRCW	12,7	15
GN 1/6	63CLRCW	7,6	10
16,2 x 17,6 cm	65CLRCW	12,7	15
	On a Dark frankling	C *E'te th's and the the C design	The Paral contraction and



Case Pack for all Pans: 6 \*Fits this pan depth & deeper. Lids listed on previous page.



# **H-PAN<sup>™</sup> HIGH HEAT FOOD PANS**



Store, transport, and serve all in one pan. Precisely designed by Gastronorm GN specifications, with a large radius bottom to reduce food waste.

> Withstands temperatures from -40°C to 191°C

> > -40°C

191°C

# ONE PAN THAT DOES IT ALL

# **GOES FROM...**



PREP



**OVEN** 



TAKES THE

FREEZER



MICROWAVE



**STEAM TABLE** 

Pan edges are COOL to the touch for safe handling

> PANS Stack

# GASTRONORM HIGH HEAT H-PANS<sup>™</sup> CITES & ODDEDING INCODMATION



<u>ZES &amp;</u> ORDE	ERING INFORM	MATION			StaySafe
	CONFIGURATIONS	PAN Code	PAN Depth	APPROXIMATE Capacity	<b>Colors:</b> Amber (150), Black (110). <b>Drain Shelf Color:</b> Amber (150).
	GN 1/1	12HP	6,5 cm	8,5 L	•••••••••••••••••••••••••••••••••••••••
	32,5 x 53 cm	14HP	10	13	H-Pans are made of FDA approved materials and are designed to CEN
		16HP	15	19,5	Gastronorm Standard EN 631-1.
		10HPD		Drain shelf	Amber color may vary.
		<u></u>			Personalization available on non-food contact areas only. See cresting section for information and ordering.
	ON 1/0 L			2	Microwave safe.
	GN 1/2 Long 16,2 x 53 cm	22LPHP	6,5	3 5	
	10,2 % 00 0	24LPHP	10	Drain shelf	
		20LPHPD			(BPA) FREE
	GN 1/2	22HP	6,5	3,9	
	26,5 x 32,5 cm	24HP	10	5,9	Drain Shelf
		26HP	15	8,9	• Supports product and promotes
		20HPD		Drain shelf	drainage.
					• Available to fit all food pan sizes
	GN 1/3	32HP	6,5	2,4	
	17,6 x 32,5 cm	34HP	10	3,6	550
		36HP	15	5,3	1200 See
		<u>30HPD</u>		Drain shelf	A CONSTRUCTION
	GN 1/4	42HP	6,5	1,7	
	16,2 x 26,5 cm	44HP	10	2,5	
		46HP	15	3,7	AT A
		40HPD		Drain shelf	A LES
	GN 1/6	62HP	6,5	1	16 P
	16,2 x 17,6 cm	64HP	10	1,5	
		66HP	15	2,2	Com D
		60HPD		Drain shelf	
	GN 1/8	82HP	6,5	0,7	
	16,12 x 13,17 cm	84HP	10	1	States a state
		86HP	15	1,5	
		80HPD		Drain shelf	86HP Shown with Optional Drain Shelf.
$\sim$	GN 1/9	92HP	6,5	0,57	STOCK PRODUCTS & COLORS Available in our European
	10,8 x 17,6 cm	94HP	10	0,85	WAREHOUSE
		96PHP	15	1,4	
					36HP, 64HP, 66HP: (150)
		90HPD		Drain shelf	22LPHP, 24LPHP: (110)

# LIDS FOR GASTRONORM H-PAN<sup>™</sup> FOOD PANS AND ORDERING INFORMATION



NFO	RMATION			StaySafe 5
		FITS PANS	LID Code	DESCRIPTION
		GN 1/1	10HPC*	Flat cover
		32,5 x 53 cm	10HPCH*	Cover with handle
			10HPCHN*	Notched cover w/handle
		GN 1/2 Long 16,2 x 53 cm	20LPHPC	Flat cover
		GN 1/2	20HPC*	Flat cover
		26,5 x 32,5 cm	20HPCH*	Cover with handle
			20HPCHN*	Notched cover w/handle
			20HPL	Fliplid
			20HPLN	Notched FlipLid
		GN 1/3	30HPC*	Flat cover
		17,6 x 32,5 cm	30HPCH*	Cover with handle
			30HPCHN*	Notched cover w/handle
lote	ched FlipLid®		30HPL	FlipLid
lip Li	d with notch to rest spoon in ts with lid closed.		30HPLN	Notched FlipLid
		GN 1/4	40HPC*	Flat cover
		16,2 x 26,5 cm	40HPCH*	Cover with handle
			40HPCHN*	Notched cover w/handle
		GN 1/6	60HPC*	Flat cover
		16,2 x 17,6 cm	60HPCH*	Cover with handle
			60HPCHN*	Notched cover w/handle
			60HPL	Fliplid
	Flat Cover		60HPLN	Notched FlipLid
	Available in all pan sizes.	GN 1/8	80HPC*	Flat cover
		16,12 x 13,17 cm	80HPCH*	Cover with handle
			80CHPCHN*	Notched cover w/handle
		GN 1/9 10,8 x 17,6 cm	90HPC*	Flat cover
			Case pack: 6	*Includes peg hole.
		Color: Amber (150). Amber color may vary.		STOCK PRODUCTS & COLORS Available in our European Warehouse
	Notched Cover with Handle	FlipLids are covered by U. D 420,849, D 422,838, D 4 D 6,273,288 B1.		10HPC, 10HPCH, 20HPC, 20HPCH, 30HPC, 30HPCH, 30HPCHN, 60HPC, 60HPCH, 60HPCHN: (150)
		Microwave safe.		
	Easy access for ladles or spoons.			



FlipLid® Flat Flip up lid to easily access contents. Avail

Food can be held without getting dried out, increasing yields.



**Cover with Handle** Deep molded handle gives secure grip.





# H-PAN<sup>™</sup> HIGH HEAT COLANDER PANS



- Colanders drain liquids and grease away from hot foods, improving food quality.
- Ideal for reheating in microwaves and holding applications such as steam tables and buffet lines.
- Reduces handling and improves food safety.
- H-Pan High Heat Flat Covers, Covers with Handles and Notched Covers with Handles fit on pans with colanders.







#### Microwave/Steam



Hold Hot Foods



Drain

CONFIGURATIONS	PAN Code	COLANDER Depth	FITS H-PAN DEPTH*
GN 1/1	13CLRHP	7,6 cm	10 cm
32,5 x 53 cm	15CLRHP	12,7	15
GN 1/2	23CLRHP	7,6	10
26,5 x 32,5 cm	25CLRHP	12,7	15
GN 1/3	33CLRHP	7,6	10
17,6 x 32,5 cm	35CLRHP	12,7	15
GN 1/6	63CLRHP	7,6	10
16,2 x 17,6 cm	65CLRHP	12,7	15
	Case Pack for all Pans: 6	*Fits this pan depth & deeper.	Lids listed on previous page.



# HIGH HEAT H-PAN<sup>™</sup> WITH HANDLE(S)

- Flat base to maximize contact with heating element.
- High Heat Material withstands temperatures from -40° to 190°C.
- Fits all leading manufacturer's hot holding bins, including single-sided and pass-through models.
- Reinforced textured handle design with finger grip feature for a secure grasp.
- Handle designed with drain holes to avoid water build-up after warewashing process.
- Two handles allow employees to reach the pan from either side of the unit for safe handling.
- Can be used with high heat lids and drain shelves.

Color: Amber (150).



STOCK PRODUCTS & COLORS AVAILABLE IN OUR EUROPEAN WAREHOUSE 32HP1H, 32HP2H: (150)





PAN Code PAN Depth CONFIGURATIONS DESCRIPTION 1/3 17,6 x 32,5 cm 32HP1H Single Handle 6,5 cm 32HP2H **Double Handle** 6,5 34HP1H 10 Single Handle 34HP2H Double Handle 10

Case Pack: 6 Color: Amber (150).



CONFIGURATIONS	PAN Code	PAN Depth	APPROX. Capacity
1/1	12HPH	6,5 cm	8,42 L
32,5 x 53 cm		olor: Amber (150).	
	Lids listed on prev	/ious page.	



# TRANSLUCENT POLYPROPYLENE GASTRONORM FOOD PANS

StoreSa StaySafe

- An economical choice for storing food.
- Translucent polypropylene material provides content visibility and high chemical resistance.
- Withstands temperature ranges from -40° to 70°C.
- Meets Gastronorm GN food pan specifications EN-631-1.
- Non-stick smooth interior surface promotes easy cleaning.

Color: Translucent (190). Graduation marks and capacities are approximate. Translucent food pans are made of FDA approved materials. Translucent food pans interstack with other Cambro food pans. Translucent pans are not designed for steam table use.







Ideal for transporting in Cambro top loading carriers. (UPC100, UPCS140, 100MPC, UPC140, UPCS160, 240MPC, UPC160, EPP160SW, EPP180SW, EPP260SW, EPP280SW)



Seal covers protect food quality while eliminating the expense of plastic wrap.



Uniform 1,27 cm flange width ensures the right fit in prep tables and food bars.



Use Cambro StoreSafe® food rotation labels on translucent food pans to manage inventory and reduce waste.

# POLYPROPYLENE GASTRONORM COLANDER PANS

- Rinse, drain and store all in one pan.
- Liquids drain easily into the food pan below for enhanced food quality and reduced handling.
- Translucent Cover w/Handle and Notched Cover with Handle fit on pans with colanders.
- Drain hole diameter is approximately 6 mm.

**Color:** Translucent (190). Translucent colander pans are made of FDA approved materials. Translucent pans are not designed for steam table use.





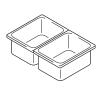
CONFIGURATIONS	PAN Code	COLANDER Depth	FITS Polypropylene Pan Depth*
GN 1/3	33CLRPP	7,6 cm	10 cm
17,6 x 32,5 cm	35CLRPP	12,7	15
GN 1/6	63CLRPP	7,6	10
16,2 x 17,6 cm	65CLRPP	12,7	15
	Case Pack for a	III Pans: 6 *Fits th	is pan depth & deeper.

**Case Pack for all Pans:** 6 \*Fits this pan depth & deeper. Lids listed on following page.

# **TRANSLUCENT FOOD PANS**







CONFIGURATIONS	PAN Code	PAN DEPTH	APPROXIMATE Capacity	<b>Color:</b> Translucent (190).
GN 1/1	12PP*	6,5 cm	8,5 L	All Translucent Gastronorm Food Pans are made of FDA approved materials.
32,5 x 53 cm	14PP	10	13	
	16PP	15	19,5	All polypropylene GN Food Pans are designed to CEN Gastronorm Standard
	18PP*	20	25,6	EN 631-1.
	10PPD		Drain shelf	
	22PP*	6,5	3	STOCK PRODUCTS & COLORS
	24PP	10	5,9	AVAILABLE IN OUR EUROPEAN Warehouse
	26PP	15	8,9	10PPD, 12PP, 14PP, 16PP, 18PP, 20PPD, 22PP,
	28PP*	20	11,7	24PP, 26PP, 28PP, 30PPD, 32PP, 34PP, 36PP,
	20PPD	—	Drain shelf	38PP, 40PPD, 42PP, 44PP, 46PP, 60PPD, 62PP, 64PP, 66PP, 90PPD, 92PP, 94PP: (190)
GN 1/3 17,6 x 32,5 cm	32PP 34PP 36PP 38PP* 30PPD	6,5 10 15 20 —	2,4 3,6 5,3 6,9 Drain shelf	<ul> <li>Drain Shelves</li> <li>Keeps products out of liquids and promotes drainage.</li> <li>Available for all pan sizes.</li> </ul>
GN 1/4 16,2 x 26,5 cm	42PP 44PP	<u>6,5</u> 10	<u> </u>	- Alexandre
-, -,	44FF 46PP	10	3,7	
	40PPD	15	 Drain shelf	
	40110			
GN 1/6	62PP	6,5	1	
16,2 x 17,6 cm	64PP	10	1,5	
	66PP	15	2,2	

# n Shelves





1/6 2 x 17,6 cm	62PP	6,5	1
	64PP	10	1,5
	66PP	15	2,2
	60PPD	—	Drain shelf



GN 1/9 10,8 x 17,6 cm	92PP	6,5	0,57
	94PP	10	0,85
	90PPD	_	Drain shelf
	Dava Davk C	*Only available from Combre Evenesce Logistics	

**Case Pack:** 6 \*Only available from Cambro European Logistics (CEL), Germany and Cambro Özay Turkey.

# **TRANSLUCENT FOOD PAN LIDS**



#### Seal Cover

Designed to fit Camwear® and translucent food pans, Seal Covers feature an inner seal that provides superior spill resistance and extends shelf life up to 3 days. Available for all food pan sizes.



		0
FITS PAN	LID Code	DESCRIPTION
GN 1/1	10PPCH	Cover with handle
32,5 x 53 cm	10PPCWSC	Seal cover
GN 1/2	20PPCH	Cover with handle
26,5 x 32,5 cm	20PPCWSC	Seal cover
GN 1/3	ЗОРРСН	Cover with handle
(17,6 x 32,5 cm)		Notched cover w/handle
	30PPCWSC	Seal cover
GN 1/4	40PPCH	Cover with handle
16,2 x 26,5 cm	40PPCWSC	Seal cover
GN 1/6	60PPCH	Cover with handle
16,2 x 17,6 cm	60PPCHN	Notched cover w/handle
	GN 1/1 32,5 x 53 cm GN 1/2 26,5 x 32,5 cm GN 1/3 (17,6 x 32,5 cm) GN 1/4 16,2 x 26,5 cm	FITS PAN         CODE           GN 1/1         10PPCH           32,5 x 53 cm         10PPCWSC           GN 1/2         20PPCH           26,5 x 32,5 cm         20PPCH           GN 1/2         20PPCH           26,5 x 32,5 cm         30PPCH           GN 1/3         30PPCH           (17,6 x 32,5 cm)         30PPCHN           30PPCHN         30PPCWSC           GN 1/4         40PPCH           16,2 x 26,5 cm         40PPCH           GN 1/6         60PPCH

# Notched Cover

with Handle

except 1/9.

**Cover with Handle** Deep molded handle gives secure grip. Available for all food pan sizes

Easy access for ladles or spoons. Available for 1/3 and 1/6 food pans.

# Flat Cover

Only available for 1/9 food pans.



	Case Pack: 6	
10,8 x 17,6 cm	90PPCWSC	Seal cover
GN 1/9	90PPC	Flat cover

**Color:** Translucent (190).

60PPCWSC

All Translucent Gastronorm Food Pan lids are made of FDA approved materials. All polypropylene GN Food Pans are designed to CEN Gastronorm Standard EN 631-1.

(R1)

K

#### STOCK PRODUCTS & COLORS AVAILABLE IN OUR EUROPEAN WAREHOUSE

Seal cover

20PPCH, 30PPCH, 40PPCH, 60PPCH, 10PPCWSC, 20PPCWSC, 30PPCWSC, 40PPCWSC, 60PPCWSC, 90PPCWSC: (190)



NSF.

BPA FREE

# COLDFEST<sup>®</sup> GASTRONORM FOOD PANS, <u>CROCKS</u>, COVERS & PUMPS

- Keeps contents chilled at or below HACCP guidelines of 4°C without the use of messy ice.
- Freeze upside down for eight hours or overnight before filling with pre-chilled product.
- Half and third-size pans hold contents cold for up to eight hours. Sixth size pans and crocks hold contents cold for up to six hours.
- Conforms to Gastronorm exterior dimensions to fit standard food bars or make tables.
- Stackable to save space when freezing and storing.
- Can be used for direct food contact with all types of food products.

Colors: Black (110), White (148). Flat Cover Color: Clear (135). Seal Cover Color: White (148). Pump with Cover Color: Clear (135).

Suggested holding times are based on tests with ambient room conditions of up to 23°C.

ColdFest is covered under U.S. Patent D 419,364.

\*Pumps and round covers not NSF listed. All ColdFest GN Food Pans are designed





#### STOCK PRODUCTS & COLORS AVAILABLE IN OUR EUROPEAN WAREHOUSE

66CF: (110) CFR18: (110), (148) 60CFC: (135)



Ideal for use with Cambro Versa Food Bars® to keep perishable items chilled.


Pans / Crock			Ŭ	
CODE	26CF‡	36CF‡	66CF‡	CFR18‡
CONFIGURATIONS	GN 1/2 - 26,5 x 32,5 cm	GN 1/3 – 17,6 x 32,5 cm	GN 1/6 – 16,2 x 17,6 cm	ø 17,3 cm
DEPTH	15 cm	15 cm	15 cm	17 cm
APPROX. CAPACITY	6 L	3,5 L	1,4 L	1,6 L
Case Pack-1				

Case Pack: 1

#### Covers

				$\bigcirc$	
CODE	20CFC	30CFC	60CFC	CFRC18*	CFRSC18
DESCRIPTION	Flat cover	Flat cover	Flat cover	Flat cover	Seal cover
FITS COLDFEST	GN 1/2	GN 1/3	GN 1/6	Crock	Crock
O Dl. O					

Case Pack: 2





ColdFest Food Pans are made with high-impact resistant ABS shells and

non-toxic refrigerant gel cores.



# **PIZZA DOUGH BOXES**





#### Polypropylene

- Ideal for storing, transporting, proofing and cooling dough.
- Lightweight, durable, and break resistant.
- Chemical resistant won't absorb odors and is easy to clean.
- Boxes nest tightly together to keep out dirt and contaminants, extending product freshness.
- Each box acts as a tight lid for the box below, reducing the need and expense of covers.
- Withstands temperatures from -40° to 70°C.
- Cover can be used as an 46 x 66 cm tray.
- Available in 7,6 cm depth only.

#### Color: White (148).

Camwear & Polypropylene dough boxes do not inter stack. CD1826PDB Color: Coffee Beige (157),

Brown(131), Black (110), Slate Blue (401), Grey (180).

\*Polypropylene dough boxes are safe for use in high temperature dishwashers.

**Camdolly Caster:** 12,7 cm Casters: 2 fixed, 2 swivel, 1 with brake.



STOCK PRODUCTS & COLORS AVAILABLE IN OUR EUROPEAN WAREHOUSE

DB18263P, DB18263CW: (148)

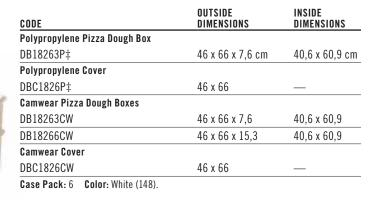


Weight Capacity: 136 kg

#### Camwear®

- Prevents crusting to increase the storage life of dough.
- Virtually unbreakable Camwear construction is reinforced on all sides.
- Boxes won't bend or lose their shape.
- Withstands temperatures from -40° to 99°C.
- Available in 7,62 and 15,24 cm depths.

DB18266CW



#### Camdolly® For Pizza Dough Boxes

 CD1826PDB\*\*
 50,5 x 71 x 26
 44,5 x 64,5

 Case Pack:
 \*\*Optional straps (400STP or UTHSTP) sold separately.

DB18263CW

# INGREDIENT BINS AND CAMWEAR® DRY SCOOPS



#### **Ingredient Bins**

- Store bulk dry ingredients such as flour and grain.
- Hygienic clear sliding lid reduces handling and allows for quick content identification.
- Bin made of FDA-accepted material so no liners are needed.
- Designed to fit under standard work tables.









CODE	DIMENSIONS W x L x H	LIQUID Capacity	LID TYPE	DRY Capacity (Sugar)	DRY Capacity (Flour)
IBS20	33 x 75 x 71 cm	81 L	Two Piece Sliding Lid	77 kg	63 kg
IBS27	42 x 75 x 71	102	Two Piece Sliding Lid	103	68
IBS37	55 x 75 x 71	140	Two Piece Sliding Lid	143	102
IBSF27	33 x 76,5 x 72,5	102	Two Piece Sliding Lid	98	68
IB32	56 x 61 x 58,5	121	Single Flat Lid	98	73
IB36	39 x 75 x 74	129	Single Flat Lid	114	82
IB44	47 x 75 x 74	161	Single Flat Lid	145	104
0 D I					

Case Pack: 1

#### **Camwear Dry Scoops**

- Virtually unbreakable Camwear will not dent, chip or rust.
- Molded-in sure grip handle includes a hole for hanging.
- Ideal for use with Cambro Ice Caddies and Ingredient Bins.

**Color:** Clear (135).





STOCK PRODUCTS & COLORS AVAILABLE IN OUR EUROPEAN WAREHOUSE All scoops: (135)

CODE	APPROX. Capacity	CASE Pack
SCP6CW	170 g	12
SCP12CW	340	12
SCP24CW	680	12
SCP64CW	1814	6



# SOAK AND BRINE TANK AND CAMCRISPER®



#### **Soak and Brine Tank**

- Designed for complete submersion of meats or poultry in brining solution for enhanced moisture retention, texture and flavor.
- Can also be used as a pre-soak tank for smallwares and dishes in sanitation solution to help reduce labor in pre-scrubbing.
- Clear sliding lid always stays on to help reduce the risk of cross-contamination.
- Withstands temperatures from -40° to 70°C.

7,6 cm Casters: 2 rear fixed, 2 front swivel. Colors: White (148), Yellow (229). Cover Color: Clear (135). Some assembly required.









Maneuverable drain elbow can be positioned in any direction as needed. Use with or without drain hose based on available access to floor drain.

Tank drains easily in 4 minutes when completely full and features an easy to turn  $45^{\circ}$  ball valve.

Maneuverable drain elbow and clear hose allow drainage even with hard to access drains.

CODE	DIMENSIONS W x L x H	CAPACITY	CUBIC Meter
IBSD37	54,6 x 74,9 x 71,7 cm	140 L	0,14
Case Pack: 1			

#### Camcrisper

- A self-contained system for brining or storing, washing and transporting bulk produce.
- Prevents cross contamination and minimizes unnecessary handling.
- Transfer dry produce out of cartons into bin, cover and roll into cooler for safe storage.
- Wash and rinse produce for easy and safe prep.

7,6 cm Casters: 2 rear fixed, 2 front swivel. Color: White (148). Cover Color: Clear (135).



#### STOCK PRODUCTS & COLORS AVAILABLE IN OUR EUROPEAN WAREHOUSE

CC32: (148)



CODE	DIMENSIONS W x L x H	CAPACITY	CUBIC Meter	LOAD Capacity
CC32	56 x 61 x 58,5 cm	121 L	0,123	24 lettuce heads (unfinished) 42 lettuce heads (finished)

# HIGH HEAT MEASURING CUPS AND CAMWEAR® MEASURING CUPS



#### High Heat Measuring Cups and Cover

- Use to heat liquids or sauces in the microwave, collect hot water from a dispenser, fill steam tables or chafing dishes or rehydrate food products.
- Withstands temperatures ranging from -40° to 190°C.
- Will not crack or shatter from regular use with hot liquids/ ingredients.
- Molded-in standard and metric graduations ensure accuracy and will hold up to the rigors of foodservice.

- Molded-in handle is positioned for both comfort and safety, and stays cool to the touch out of the microwave or oven.
- Optional Splatter-Proof Cover fits both 2 and 4 L measuring cups.

**Color:** Amber (150).





200MCH, 400MCH, MCCH: (150)

CODE	DESCRIPTION	DIMENSIONS H x DIA.
200MCH	2 L Measuring Cup	16,2 x 19,4 cm
400MCH	4 L Measuring Cup	26,4 x 19,4
МССН	Universal Cover (fits both cups)	19 x 2,4
Case Pack: 1		

Color: Clear (135).

(NSF.)

WAREHOUSE

Personalization available on non-food contact areas only. See cresting section

**STOCK PRODUCTS & COLORS** 

**AVAILABLE IN OUR EUROPEAN** 

100MCCW, 200MCCW, 400MCCW: (135)

for information and ordering.

#### Camwear Liquid Measuring Cups

- Externally marked graduations are molded in and imprinted in red for American standard and blue for metric for easy measurement.
- Durable, virtually unbreakable Camwear will not dent, ensuring an accurate measurement every time.
- Molded-in handle will not break off.

CODE	CAPACITY	CASE PACK
25MCCW	225 mL (dry measure)	12
50MCCW	0,5 L	12
100MCCW	1	12
200MCCW	2	12
400MCCW	4	1





Cups shown with Optional Universal Cover.

# **CAMWEAR® DINNERWARE**

- Durable Camwear resists stains, odors and scratches.
- Textured surface on salad and dinner plates for long wear.
- Ideal for schools, cafeterias, day care centers and healthcare facilities.
- Mug and stacking cup can be personalized.

Not recommended for microwave use.











5 YEAR PRORATED Warranty Against Breakage



#### **Oval Platters & Compartment Plates**

		$\bigcirc$	C	$\bigcirc$
CODE	90SPCW	120CWP	93CW	HK93BCW
DIAMETER	22,9 x <b>H</b> 4 cm	30,5 x 22,9 cm	22,9 cm	24,1 cm
DESCRIPTION	Round, soup bowl	Oval, narrow rim	Narrow rim	Narrow rim
CASE PACK	48	24	48	12

\*HK93BCW is available in Beige (133) only. Not recommended for microwave use.

#### STOCK PRODUCTS & COLORS

AVAILABLE IN OUR EUROPEAN WAREHOUSE

90SPCW, 10CWNR, 9CWNR, 825CWNR, 50CW, 60CW, 75CW: (148), (401) 96CW: (148), (401)

10CWL; (135) 725CWNR, 65CWNR, 10CW, 45CW, 100CW, 150CW; (148) 45CW, 100CW, 150CW; (148)

	$\bigcirc$	$\bigcirc$				$\bigcirc$
CODE	10CWNR	9CWNR	825CWNR	725CWNR	65CWNR	55CWNR
DIAMETER	25,4 cm	22,9 cm	21 cm	18,4 cm	16,5 cm	14 cm
DESCRIPTION	Narrow rim					
CASE PACK	48	48	48	48	48	48

Not recommended for microwave use.

**Plates** 

Bowls	9		1	9	-	91	2	7
CODE	10CW*	10CWL	35CW	45CW	50CW	60CW	100CW	150CW
APPROX. CAPACITY	278 mL	_	252 mL	150 mL	452 mL	322 mL	370 mL	494 mL
DESCRIPTION	Square bowl	Lid for 10CW bowl	Bouillon	Fruit cup	Nappie bowl	Grapefruit bowl	Nappie bowl	Square bowl
CASE PACK	48	48	48	48	48	48	48	48
SHAPE	Square	Square	Round	Round	Round	Round	Round	Top/round bottom/square
OUTSIDE DIAMETER	10,2 x 10,2 cm	ı —	9,8 cm	11,7 cm	13,3 cm	15,2 cm	12,5 cm	Top: 13,3 cm Bottom: 6,4 x 6,4 cm
HEIGHT	4,8 cm	2,2 cm	5,4 cm	3,3 cm	5,4 cm	4 cm	4,3 cm	5,7 cm
Not recommended for	microwave use	*Ontional lid available						

Not recommended for microwave use. \*Optional lid available.

#### Mug & Cup

	<b>D</b>	
CODE	75CW	96CW
APPROX. CAPACITY	239 mL	288 mL
DESCRIPTION	Stacking cup	Mug
CASE PACK	48	48
MAX DIA./HEIGHT	10,3* cm / 8 cm	10,6* cm / 9,5 cm
FULL SIZE CAMRACK®	16C414	16C414

\*Maximum diameter includes handles. Not recommended for microwave use.

#### **Heat Keepers**



6

DESCRIPTION	3 compartment	Heat Keeper base
	base and cover	and cover for
		22,9 cm plate

#### CASE PACK 6

HK93CW is available in Beige (133). HK39 is available in Antique White (148). Not recommended for microwave use.



НК93РМС

Camcarrier® for HK93CW available by special request. Call Cambro Customer Service for more information.

# **VERSA CAMCOVERS®**

Serve hot food hot with the Versa Camcover, an elegant and efficient alternative to traditional metal covers.

- Microwave safe plate covers withstands temperatures up to 149°C\*.
- Covers remain cool to the touch for easy handling.
- Lighter and quieter than metal covers.
- Elegant appearance without polishing.
- Keeps food warm longer than metal covers.

• Available in a variety of sizes in round and square.

• Made of fiberglass material.

Colors: Granite Gray (191), Antique Parchment (101). \*Can be used in heated carts. Microwave safe. For help selecting the correct size plate cover, refer to the Camcover Sizing Guide on our website at www.cambro.com. Or, send one of your plates to Cambro Customer Service for sizing.



			10
CODE	INSIDE DIAMETER	OUTSIDE Height	CASE Pack
Square			
85SFVS	20,91 cm	7 cm	12
978SFVS	25,4	7	12
Round			
68VS	16,5	5,6	12
86VS	21	6,7	12
91VS	23,2	6,8	12
913VS	24,9	6,8	12
95VS	23,7	6,8	12
99VS	24,3	6,7	12
911VS	24,6	7	12
100VS	25,4	6,8	12
103VS	25,9	6,8	12
105VS	26,2	6,8	12
106VS	26,4	7,2	12
1010VS	27	6,8	12
1012VS	27,3	6,8	12
1014VS	27,6	6,8	12
116VS	28,9	8,1	12
120VS	30,5	7,3	12
124VS	31,1	7,3	12



# CAMWEAR® CAMCOVERS®

- Food stays hot and appetizing without re-heating.
- Ideal for use in heated carts up to 99°C.\*
- Made of durable Camwear, will not dent or scratch.
- Lightweight for quiet service.
- Saves on labor with no polishing required.

Colors: Clear (152), Amber (153), Beige (133), Silver (486). MDCPC9CW Colors: Clear (135), Amber (153), Beige (133), Silver (486). For help selecting the correct size plate cover, refer to the Camcover Sizing Guide on our website at www.cambro.com. Or, send one of your plates to Cambro Customer Service for sizing. \*Not recommended for microwave use.



#### AVAILABLE IN OUR EUROPEAN WAREHOUSE

9011CW, 1000CW, 1007CW, 1013CW, 1101CW: (152)

CODE	INSIDE DIAMETER	OUTSIDE Height	CASE Pack
Camwear Camcov	vers		
806CW	21,4 cm	6,8 cm	12
900CW	23,2	7	12
901CW	23,7	7,2	12
905CW	24,1	7,2	12
909CW	24,8	7	12
9011CW	25,4	7,3	12
9013CW	25,4	7	12
1000CW	25,9	6,8	12
1005CW	26,8	7,2	12
1007CW	27	7	12
1013CW	27,5	6,8	12
1101CW	27,9	6,8	12
1202CW	30,8	7	12
Camwear Low Pro	file Camcovers		
MDCPC9CW	23,2	5	12



#### **PROMOTE YOUR BRAND** – PERSONALIZED TABLE SERVICE AND FOOD STORAGE PRODUCTS Look for this icon that identifies

items that can be personalized.

Personalize tumblers, barware, pitchers, decanters and dinnerware to promote a brand, business or enhance customer satisfaction. Use to identify inventory for multiple service locations. Personalize food storage products to identify contents, add fill lines with recipe instructions to ensure product quality and consistency. Personalized product orders are full case quantities only, no broken cartons.



Violet

#### PAD PRINT PERSONALIZATION

- One color. Two color available for table service products only.
- · Choose from 12 standard imprint colors.
- Print area is 6 mm to 10 cm, based on printable area specific to product. Order minimum 72 each.

#### PERSONALIZATION CHARGES

- Custom Personalization Plate Charge
- \*\*\* Net (one-time charge, billed on first purchase order)
- Set Up Charge \*\*\* Net per order
- Color Imprint Charge \*\*\* Net per side, per color

#### HOW TO ORDER A SAMPLE

#### 1. Request a Sample

Contact your local Cambro representative to complete and submit your sample request to Cambro. Form MUST BE submitted with artwork.

#### 2. Artwork

Must be ready to use, digital format only. Email to Cambro Representative or to Cambro at letsgetpersonal@cambro.com. Title email subject with logo name. Provide contact info. If artwork is incomplete, graphic services are available for \*\*\* per hour. File Dimensions: 100% reproduction size, 300 dpi resolution File Type: Adobe® Illustrator®, Photoshop® File Format: jpeg, tiff, eps

#### 3. Sample Turnaround

7-10 business days from approval of artwork.

#### 4. Sample Approval

Approval form included with each sample. Form must be completed and faxed to Cambro prior to processing purchase order.

5. Sample Charge (net)

\*\*\* per sample (charge billed on sample order, credited back on first purchase order).

6. Questions

Contact Kristie Patterson at 714-230-4125 direct, 800-854-7631 Ext. 4125 or

email kpatterson@cambro.com.

\*\*\*Contact your Cambro representative for pricing.

Due to the catalog printing process,

Black

White

rk	Green
ie	

Grey

Gold

Orange

Silver

# **CAMWEAR®** PITCHERS

- · Lightweight for easy handling.
- Exclusive ice-control contoured lip and pour spout reduce spills.
- · Slotted base allows for complete and sanitary drying.

Color: Clear (135). P600CW is also available in Amber (153). Capacities calculated to rim. . . . **.** . . . . . . **.** . . . . . . **.** . . Personalization available. See cresting section for information, ordering and pricing. PC34CW Stackable Pitcher is covered by the following U.S. Patent D 682,002 S. (BPA FREE



#### **STOCK PRODUCTS & COLORS** AVAILABLE IN OUR EUROPEAN WAREHOUSE P320CW, P34CW, P34LCW, P480CW,

P600CW, P60CW, PL60CW, PE600CW, P64CW, PC64CW: (135)

#### P320CW, P480CW and P600CW

An industry standard. Broad base for stability, prevents tipping.





P320CW CAPACITY: 0,95 L HEIGHT WITH SPOUT: 17 cm **DIAMETER WITH HANDLE:** 14,5 cm Case Pack: 6

P480CW CAPACITY: 1,4 L HEIGHT WITH SPOUT: 20 cm DIAMETER WITH HANDLE: 16 cm Case Pack: 6



P600CW (135) Only

P600CW CAPACITY: 1,8 L HEIGHT WITH SPOUT: 20,5 cm **DIAMETER WITH HANDLE:** 17 cm Case Pack: 6



P60CW CAPACITY: 1,8 L HEIGHT WITH SPOUT: 23 cm **DIAMETER WITH HANDLE:** 18,5 cm Case Pack: 6

Laguna® pitcher with hammered texture that hides scratches. Pour liquids from front or ice and liquid from sides. Matching tumblers available.

PL60CW



PL60CW CAPACITY: 1,8 L HEIGHT WITH SPOUT: 20 cm **DIAMETER WITH HANDLE:** 17 cm Case Pack: 6

PE600CW

Economy and lightweight design. Pour liquids from front or ice and liquid from sides.



PE600CW CAPACITY: 1.8 L HEIGHT WITH SPOUT: 20 cm DIAMETER WITH HANDLE: 18,7 cm Case Pack: 6

P64CW Tapered design and drip-proof spout.



P64CW CAPACITY: 1.9 L HEIGHT WITH SPOUT: 23,5 cm DIAMETER WITH HANDLE: 18,5 cm Case Pack: 6

PC64CW Three position lid can strain ice, free pour or close to protect contents.



PC64CW CAPACITY: 1,9 L HEIGHT WITH SPOUT: 24,8 cm with lid DIAMETER WITH HANDLE: 18,5 cm Case Pack: 6

PC34CW Stackable pitchers and lid with frosted design to hide scratches.



PC34CW
CAPACITY: 1 L
HEIGHT WITH SPOUT: 19 cm with lid
<b>DIAMETER WITH HANDLE:</b> 17 cm
Case Pack: 6

P34CW Stackable pitcher only.

P34LCW Stackable pitcher lid only.



P34CW / P34LCW CAPACITY: 1 L / -**HEIGHT WITH SPOUT:** 16,8 cm / 5,1 cm **DIAMETER WITH HANDLE:** 17 cm / 11,4 cm Case Pack: 6



# **CAMWEAR® DESSERT GLASS AND LIDO®** – **SAN TUMBLERS**

#### **Dessert Glass**

- Large, heavy bases for stability.
- Bases designed for fast draining and complete drying.
- Chill or frost barware without concerns of thermal shock damage.



Color: Clear (135).

Personalization available. See cresting section for information, ordering and pricing.



CODE	DG3CW
MAX DIAMETER	5,8 cm
MAX HEIGHT	7,7 cm
FULL SIZE CAMRACK®	49S318
CAPACITY TO RIM	100 mL
CASE PACK	72
Available for ordering in cas No broken cartons.	ses only.



#### Lido® – San Tumblers

- Easy to clean internal stacking ring promotes stable and space-efficient storage.
- Made of impact resistant SAN plastic that resists chips and breaks, minimizing replacement costs.

<b>Color:</b> Clear (152). <b>Disposable CamLid Color:</b> Translucent (190).								
Capacity is to the top fill-line.								
Lido Tumblers are covered by U.S. Patent D720,963 S.								
NSE V BPA								

\*177 and 266 mL. tumblers feature subtle graduation markings intended for use in healthcare operations.





	LDT5	LDT6	LDT9	LDT10	LDT12	LDT16	LDT22
ID	CLJ6	CLST6	CL900P	CLNT10	CLNT12	CLST9	CLSM8B5**

CODE	LDT5	LDT6	LDT9	LDT10	LDT12	LDT16	LDT22
FITS LID	CLJ6	CLST6	CL900P	CLNT10	CLNT12	CLST9	CLSM8B5**
DIAMETER	5,9 cm	6,8 cm	8,1 cm	7,3 cm	7,6 cm	8,4 cm	8,9 cm
HEIGHT	9,4 cm	9,4 cm	9,4 cm	11,4 cm	12,5 cm	13,5 cm	16,8 cm
FULL SIZE CAMRACK®	49\$318	36S318	25\$318	36S418	30\$434	25\$534	20\$638
CAPACITY TO RIM	150 mL	177 mL*	266 mL*	300 mL	355 mL	480 mL	650 mL
CASE PACK TUMBLER / LID	36 / 1,000	36 / 1,000	36 / 1,000	36 / 1,000	36 / 1,000	36 / 1,000	36 / 1,500

\*\*Excludes a cross-slot for straws.

# CAMWEAR<sup>®</sup> HUNTINGTON<sup>®</sup> & NEWPORT – SAN TUMBLERS

#### **Huntington Tumblers**

- Feature the elegant look and feel of glass without the high replacement costs.
- Made of durable Camwear.
- Lightweight.
- Stacking lugs to prevent sticking.
- Three sided drain bottom for easy washing and drying.

Colors: Azure Blue (196), Clear (135). Lid Color: Translucent (190). Capacities calculated to rim. Personalization available. See cresting section for information and ordering. Withstands temperatures from -40° to 99°C.



#### STOCK PRODUCTS & COLORS AVAILABLE IN OUR EUROPEAN WAREHOUSE

HT5CW, HT8CW, HT120CW, HT10CW, HT12CW: (135)





		A REAL PROPERTY AND A		1 1		1 1		
CODE	HT5CW	HT8CW	HT10CW	HT120CW	HT12CW	HT14CW	HT16CW	HT22CW
FITS LID .	_	CLNT8	_	CLNT12		_	CLAM8B5*	CLSM8B5*
MAX DIAMETER	6 cm	6,8 cm	7,1 cm	7,6 cm	8,6 cm	8,3 cm	8,4 cm	8,9 cm
MAX HEIGHT	9 cm	11,3 cm	12,2 cm	12,8 cm	9,5 cm	12,4 cm	14 cm	17 cm
FULL SIZE CAMRACK®	49S318	36S418	36\$434	25\$434	25S418	25\$434	25\$534	25\$638
CAPACITY TO RIM	148 mL	237 mL	296 mL	355 mL	355 mL	414 mL	473 mL	652 mL
CASE PACK TUMBLER / LID	36 / —	36 / 1,000	36 / —	36 / 1,000	36/—	36 / —	36 / 2,000	36 / 1,500

#### **Newport Tumblers**

- Fluted design features the upscale look of glass with the safety benefits and cost savings of plastic.
- Impact resistant SAN plastic resists chips and breaks.
- Stacking lugs prevent sticking.
- Sani-Rim lip provides a sanitary drinking surface.

**Colors:** Clear (152), Amber (153), Slate Blue (401). **Lid Color:** Translucent (190). Capacities calculated to rim.

Personalization available. See cresting section for information and ordering. Withstands temperatures from -20° to 85°C.

\*Excludes a cross-slot for straws. (71) 6 (BPA)

#### STOCK PRODUCTS & COLORS AVAILABLE IN OUR EUROPEAN WAREHOUSE

NT5, NT8, NT9, NT10, NT12: (152)



					I			
CODE	NT5	NT8	NT9	NT10	NT12	NT14	NT16	NT20
FITS LID	CLNT5	CLNT8	CLNT9	CLNT10	CLNT12	—	—	CLSM8B5*
MAX DIAMETER	6,4 cm	6,8 cm	8,3 cm	7,1 cm	7,6 cm	7,9 cm	8,3 cm	8,7 cm
MAX HEIGHT	9,4 cm	10,2 cm	8,4 cm	11,6 cm	13 cm	12,7 cm	14,6 cm	16,5 cm
FULL SIZE CAMRACK	36S318	36S418	25\$318	36S434	25\$434	25\$434	25\$534	25\$638
CAPACITY TO RIM	189 mL	228 mL	275 mL	300 mL	373 mL	414 mL	485 mL	650 mL
CASE PACK TUMBLER / LID	36 / 1,500	36 / 1,000	36 / 1,000	36 / 1,000	36 / 1,000	36 / —	36 /	36 / 2,000

I

# LAGUNA<sup>®</sup> – SAN & DEL MAR<sup>®</sup> TUMBLERS

#### Laguna Tumblers

- Hammered texture hides water spots and scratches.
- Made of impact resistant SAN.
- Lightweight and easy to carry.

#### STOCK PRODUCTS & COLORS AVAILABLE IN OUR EUROPEAN WAREHOUSE

LT8, LT10, LT12, LT22: (152)

Colors: Clear (152), Spanish Green (427). Lid Color: Translucent (190). Capacities calculated to rim. Personalization available. See cresting section for information, ordering and pricing. Withstands temperatures from -20° to 85°C.

\*Excludes a cross-slot for straws.



	ľ						
CODE	LT6	LT8	LT10	LT12	LT14	LT16	LT22
FITS LID	CLLT6	CLLT8	CLLT10	CLLT12		CLAM8B5*	_
MAX DIAMETER	6,3 cm	6,9 cm	7,4 cm	7,9 cm	8,3 cm	8,4 cm	9,3 cm
MAX HEIGHT	10,7 cm	10,9 cm	12,1 cm	12,7 cm	13,1 cm	14 cm	15,4 cm
FULL SIZE CAMRACK®	36\$418	36S418	30\$434	25\$434	25\$434	25\$534	16\$534
CAPACITY TO RIM	177,4 mL	236,6 mL	295,7 mL	354,9 mL	414 mL	473,2 mL	650,6 mL
CASE PACK TUMBLER / LID	36 / 1,500	36 / 2,000	36 / 1,000	36 / 1,000	36 / —	36 / 2,000	36 / —

#### **Del Mar Tumblers**

- Crackled glass look features the lightweight handling of plastic.
- Thick sturdy base and rolled rim edge for added stability.
- Made of impact resistant SAN plastic.

Colors: Clear (152), Ruby Red (156), Sapphire Blue (608), Light Amber (609). Lid Color: Translucent (190). Capacities calculated to rim. Personalization available. See cresting section for information, ordering and pricing.

Del Mar Tumblers are covered by the following U.S. Patent D 478,778 S. Withstands temperatures from -20° to 85°C.





6

CODE	D8	D12	D14	D16	D24
FITS LID	_	_	CLST9	_	_
MAX DIAMETER	6,7 cm	7,5 cm	8,3 cm	7,8 cm	8,7 cm
MAX HEIGHT	10,6 cm	12 cm	8,3 cm	15,1 cm	16,8 cm
FULL SIZE CAMRACK	36\$418	25\$434	25\$318	25\$534	25\$638
CAPACITY TO RIM	237 mL	355 mL	414 mL	473 mL	710 mL
CASE PACK TUMBLER / LID	36 / —	36 / —	36 / 1,000	36 / —	36 /

# COLORWARE – SAN TUMBLERS & COCA-COLA® TUMBLERS



- A classic value tumbler ideal for casual dining.
- Textured on the outside to resist scratching.
- Made of impact resistant SAN.
- Interior stacking lugs for easy storing.
- Sani-Rim lip provides a sanitary drinking surface.

**Colors:** Slate Blue (401), Clear (152), Amber (153), Ruby Red (156). **Lid Color:** Translucent (190).

Capacities calculated to rim.

Personalization available. See cresting section for information and ordering.

Withstands temperatures from  $-20^{\circ}$  to  $85^{\circ}$ C.



STOCK PRODUCTS & COLORS AVAILABLE IN OUR EUROPEAN WAREHOUSE

1200P: (152)



	1							
CODE (72 PACK)	500P	800P	900P	950P	1200P	1600P	2000P	—
CODE (24 PACK)	500P2	800P2	900P2	950P2	1200P2	1600P2	2000P2	3200P2
FITS LID	CLJ6	CL800P	CL900P	CL950P	—		—	
MAX DIAMETER	5,7 cm	6,7 cm	8,1 cm	7 cm	7,5 cm	8 cm	8,6 cm	10 cm
MAX HEIGHT	9,2 cm	10,2 cm	8,25 cm	11,1 cm	13,2 cm	14,6 cm	16,5 cm	18,4 cm
FULL SIZE CAMRACK®	49\$318	36S418	25\$318	36\$418	25\$434	25\$534	25\$638	16S738
CAPACITY TO RIM	154 mL	231 mL	287 mL	290 mL	373 mL	485 mL	650 mL	976 mL
P CODE-CASE PACK	72	72	72	72	72	72	72	
P2 CODE-CASE PACK	24	24	24	24	24	24	24	24
LID CASE PACK	1,000	1,000	1,000	1,000	_	_	_	_

#### Coca-Cola® Tumblers

- Colorware Tumblers featuring the Coca-Cola trademark logo in White.
- Available only to Coca-Cola fountain customers for foodservice use.

#### Color: Clear (152).

Coca-Cola Logo is imprinted in white only. These trademarked vessels may not be resold at retail and are available only for distribution to Coca-Cola Fountain customers for foodservice use.

Withstands temperatures from -20° to 85°C.





CODE	2000	3200
MAX DIAMETER	8,6 cm	10 cm
MAX HEIGHT	16,5 cm	18,4 cm
FULL SIZE CAMRACK	25\$638	16\$738
CAPACITY TO RIM	650 mL	976 mL
CASE PACK	72	24

# CAMWEAR® TUMBLERS AND CAMVIEW® CAMLITERS®

#### **Camwear Tumblers**

- The look and feel of glass but made of durable Camwear.
- Textured exterior surface resists scratching.
- Smooth interior promotes easy cleaning.
- Designed with a Sani-Rim lip for sanitary drinking.

Color: Clear (152).

Capacities calculated to rim. Personalization available. See cresting section for information and ordering. Withstands temperatures from



STOCK PRODUCTS & COLORS AVAILABLE IN OUR EUROPEAN WAREHOUSE

500CW, 800CW: (152)

# ROPEAN



#### CamView Camliter Beverage Decanters

- Ideal for serving beverages on buffet lines or table side.
- Spill-proof, snap tight flat lids included to protect content from cross contamination.
- Pour Spout Lid available to protect content while allowing free pour.
- Light-weight, dent and scratch resistant.
- Made of impact resistant material.
- NSF Listed- Camliter with Flat Lid.

WW250CW

#### STOCK PRODUCTS & COLORS AVAILABLE IN OUR EUROPEAN WAREHOUSE

WW1000, WW500, WW250: (135) WW1000L, WW1000LS: (148) Withstands temperatures from -40° to 71°C. Lids not NSF listed.

Personalization available. See cresting

section for information and ordering.

Color: Clear (135). Lid Color: White (148).

CODE	CAPACITY	HEIGHT
Camliters com	plete with lids: (WW1000L, WW250L)	
WW1500CW	1,5 L	25,4 cm
WW1000CW	1	24,8
WW500CW	0,5	20
WW250CW	0,25	15,9
Lids		
WW1000LS	(lid w/pour spout for 1,5 L, 1 L, and 0,5 L)	
WW1000L	(lid for 1,5 L, 1 L and 0,5 L)	
WW250L	(lid for 0,25 L)	
Case Pack: 12	Pour Spout Lid must be ordered separately.	







# **BEVERAGE DISPENSER, PAIL WITH BAIL & SWIRL BOWLS**<sup>®</sup>

CODE

DSPR6

#### 21 L Beverage Dispenser

- Perfect for mixing and serving concentrated beverages.
- Standard and metric graduations are printed on dispenser.
- Impact resistant polyethylene withstands temperatures from -40° to 70°C.

#### Pail with Bail – Poly

- A large, multi-purpose, 21 L pail, ideal for mixing, storing and transporting.
- Durable polyethylene withstands temperatures from -40° to 70°C, and is stain resistant.
- Snap-tight, thumb tab cover sold separately.

Case Pack: 1		ersonanzartion section for info
	CASE	
CODE	PACK	Color: White (
CODE PWB22		Color: White (

CAPACITY

21 L

#### Color: White (148).

Personalization available. See cresting section for information and ordering.





48).





All graduations are approximate.

DSPR6

#### Swirl Bowls

- Ideal for hot or cold side dishes. desserts, dips, or fruit.
- Fits on a plate or stacks in place on a buffet station.
- Available in durable Camwear® or break resistant SAN.





Disposable lid available



CODE	CAPACITY	CASE Pack
Camwear		
SRB5CW	148 mL	24
SRB13CW	384	24
SAN‡		
SRB5	148	24
SRB13	384	24
Disposable Lid		
CLSRB5	—	1,000
Dispession Lid Color, Clear (15	2)	

Disposable Lid Color: Clear (152).

SRB13CW SRB5CW

# CAMWEAR<sup>®</sup> WINE BUCKETS, PUNCH BOWLS & BUD VASE

#### Wine Buckets

- Chill and showcase wine or champagne.
- Tough Camwear won't crack or break and is easy to clean.

Color: Clear (135).

CODE WC100CW

WC100CWNH

(w/o handles) Case Pack: 1



DIMENSION DIA. x H

20,3 x 22,9

20,3 x 23,2 cm



WC100CW

#### **Bud Vase**

- Ideal for dining rooms, cafeteria tables and patient or room service trays.
- Made of durable Camwear.
- Fill with a fresh rose bud or a colorful faux flower.





CODE	DESCRIPTION	CASE Pack
BV6CW	15,24 cm bud vase	12

# **DELI CROCKS & PLATTER**

- Prep, store and serve all in one with contemporary style at an economical price.
- Crocks and platter are made of SAN, making them impact, stain and chip resistant.
- Ideal for supermarket delis, sandwich shops, buffets and catered events.
- Handled covers are made of crystal clear, virtually unbreakable Camwear®.

Crock and Platter Colors: Clear (152), Black (110), White (148), Red (404). Crock Cover Color: Clear (135). Deli Crocks are covered by the following U.S. Patents D 504,283 S, D 503,871 S & D 494,419 S. Scalloped Food Service Cover is covered by the following U.S. Patent D 509,705 S. DCC5, DCC10 are NSF Component.

#### STOCK PRODUCTS & COLORS AVAILABLE IN OUR EUROPEAN WAREHOUSE

DC5, DC10: (110), (148) DCC5, DCC10: (135)



Prep, stack, store and serve all in one.



Interstacking saves storage space.



Avoid cross contamination and keep food fresh by using clear cover with handle.



Lid can be used as a riser to provide additional height on the buffet table or in a deli display case.



Cover doubles as a false bottom for presentation and to reduce waste.

Crocks & BPA Platter		- COLER	
CODE	DC5	DC10	DP15
DESCRIPTION	Crock	Crock	Platter
DIMENSIONS L x D x H	26 x 17,5 x 8 cm	33,5 x 26,5 x 8 cm	40 x 30,5 x 5,5 cm
APPROXIMATE CAPACITY	2 L	4,6 L	3,2 L

Case Pack: 6



# SHOWFEST° DISPLAY BOWLS & TRAYS

- Showcase cold deli, buffet and salad bar items.
- Made from SAN for impact, stain, break & chip resistance.
- Variety of shapes & sizes to make the best use of display area.

Colors: Black (110). Personalization not available.





### **Scalloped Ovals**

SFV1015

-	
CODE	SFV1015
DIMENSIONS L x D x H	38 x 25,4 x 5 cm
APPROX. CAPACITY	2,8 L
Case Pack: 6	



Scalloped
Rectangles



CODE	SFR1012
DIMENSIONS L x D x H	31,8 x 25,4 x 7,6 cm
APPROX. CAPACITY	4,3 L
Case Pack: 6	

Octagonals	17.50 Mar		TE AND A	
CODE	SFG1012	SFG1015	SFG820	SFG1220
DIMENSIONS L x D x H	30,5 x 25,4 x 5 cm	38 x 25,4 x 5 cm	50,8 x 20,3 x 5 cm	50,8 x 30,5 x 5 cm
APPROX. CAPACITY	2,8 L	3,3 L	3,7 L	5,8 L

Case Pack: 6

# **CAMWEAR® BOWLS**

### **Round Pebbled Bowls**

- Textured on the outside for an elegant look, smooth on the inside for easy cleaning.
- Made of virtually unbreakable Camwear for years of dependable service.
- · Ideal for fruit, salads, snacks and desserts.

Color: Pebbled (176).

Capacities are calculated to rim.






### **Ribbed Bowls**

- Stylish, contemporary appearance for a dramatic presentation.
- Made of virtually unbreakable Camwear that won't break like glass.
- Bowls are durable and lightweight. Will not chip and crack like acrylic.
- Resistant to stains, acids and odors.

<b>Colors:</b> Clear (135), Black (110), White (148).
Rectangular Ribbed Bowls are not available in White (148).
Canacities are calculated to rim



С



Round Pebbled Bowls			
CODE	PSB15	PSB18	PSB23
INSIDE DIAMETER	38,1 cm	45,7 cm	58,4 cm
APPROXIMATE CAPACITY	10,6 L	19,1 L	37,8 L
CASE PACK	4	4	4
<b>0 I D I I I I I I I I I I</b>			

Color: Pebbled (176).

Rectangular Ribbed Bowls			
CODE	RSB912CW	RSB1014CW	RSB1419CW
DIMENSIONS L x D x H	30,8 x 22,9 x 7,6 cm	37 x 27,3 x 9 cm	49,2 x 36,2 x 12 cm
APPROXIMATE CAPACITY	2,7 L	4,7 L	11,3 L
CASE PACK	12	4	4

Rectangular Ribbed Bowls are not available in White (148).

Round Ribbed Bowls				a the state of the
CODE	RSB6CW	RSB8CW	RSB10CW	RSB12CW
INSIDE DIAMETER	15,2 cm	20,3 cm	25,4 cm	30,5 cm
APPROXIMATE CAPACITY	564 mL	1,6 L	3 L	5,5 L
CASE PACK	12	12	12	12

CODE	RSB15CW	RSB18CW	RSB23CW
INSIDE DIAMETER	38,1 cm	45,7 cm	58,1 cm
APPROXIMATE CAPACITY	10,6 L	19,1 L	37,8 L
CASE PACK	4	4	4

# **BUDGET & FIBERGLASS BOWLS**

### **Budget Salad Bowls**

- An economical serving choice for fruit, salads, snacks and desserts.
- Impact resistant FDA approved material resists stains, acids and odors.

Colors: Birch (174), Black (110). Personalization not available. Capacities are calculated to rim.

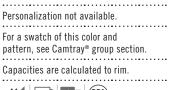




### **Fiberglass Bowls**

- Combines the look of warm wood grains with the durability of fiberglass.
- Colors won't fade even after years of service and washing.

Color: Dark Basketweave (301).







(			
CODE	6F	8F	
INSIDE DIAMETER	15,6 cm	20,3 cm	
APPROX. CAPACITY	425 mL	925 mL	
0 D 1 - 10			

Case Pack: 12

# CAMWEAR® DISPLAY COVERS & TRAYS

- Display covers protect freshness of pastries, breads and desserts.
- Virtually unbreakable Camwear features the upscale look of glass.
- Openings on side or end provide quick and easy access to contents without removing cover.‡

#### STOCK PRODUCTS & COLORS AVAILABLE IN OUR EUROPEAN WAREHOUSE

DT1220CW: (110) RD1200CW, DD1220ECW, DD1220BECW, DD1220SCW, RD1220CW: (135)



Personalization available. See cresting section for information and ordering. \*Dimensions include handle(s). Handle height is 2,06 cm.

#### 

Market Trays Colors: Salmon (149), Yellow (145), Blue (142), Green (140), White (148), Black (110). Colors NSF listed for food contact: White (148), Blue (142), Green (140). Display Tray Colors: Clear (135),

Personalization not available.

\*\*Special order item not carried in stock – non-returnable.

V (ワᠯ) | ⊉ .

Display Trays are stackable. Refer to Market Tray for information.



CODE	APPROXIMATE DIMENSIONS W x L x H*	DESCRIPTION	CASE Pack
Display Covers			
RD1200CW	30,5 x 30,5 x 20,9 cm	Cake cover	1
DD1220CW	55,6 x 37,5 x 20,3	Dome cover	1
DD1220ECW	55,6 x 37,5 x 20,3	Dome w/end cut	1
DD1220BECW	55,6 x 37,5 x 20,3	Dome w/2 ends cut	1
DD1220SCW	55,6 x 37,5 x 20,3	Dome w/side cut	1
DD1826CW	67,9 x 47,9 x 22,5	Dome cover	1
RD926CW	67,2 x 25,4 x 15,9	Rectangular cover	1
RD1220CW	55,6 x 35,9 x 14,9	Rectangular cover	1
RD1220CWH	55,6 x 35,9 x 12,7	Rectangular w/hinge	1
RD1826CW	67,2 x 47,9 x 15,9	Rectangular cover	1
RD1826CWH	67,9 x 47,6 x 13	Rectangular w/hinge	1
Display Tray – Fi	ts with all 1220 covers		
DT1220CW	32,5 x 53	Tray	1
Market Tray – Fi	ts with all 1826 covers		
1826MT**	65,3 x 45,2 x 2,7	Tray	6



RD1220CWH



DD1220BECW‡



Dome with side  $\mbox{cut}-\mbox{DD1220SCW}\ddagger$ 



Display Tray – DT1220CW



# **CROCKS & LADLES**

### Crocks

- Ideal for use with salad bars, on buffet tables or at food stations.
- Resists stains and odors caused by vinegar, salad oils, or mayonnaise.
- Made of high impact FDA accepted material.
- Smooth surface is easy-to-clean.
- Works in Salad Bar Holder SBH15 and Crock Holder CPH3.

Solid Color Crock Colors: Black (110), Beige (133), Reddish Brown (195). Clear Crock Color: Clear (152). Lid Color: White (148).

#### Personalization available.

See personalization section for details. \*Lids for Solid Color and Clear Crocks are not interchangeable.



### **Camwear® Ladles**

- Portion control bowls serve the perfect amount of dressing or food ingredient.
- Angled for easy handling.
- Designed with a side rest so ladles don't slip into crocks or serving bowls.
- Made of virtually unbreakable Camwear for years of dependable service.

**Colors:** Black (110), Beige (133), Clear (135), White (148).

\*Cambro's assortment pack is available in black only. It offers 8 imprinted ladles and 4 with no imprinting. The 8 imprints include: 1 Thousand Island, 1 French, 1 House, 1 Italian, 1 Bleu Cheese, 1 Ranch, 1 Low Cal, 1 Caesar. This makes a perfect start-up set for a salad bar.

Custom Order Ladle Imprints – See cresting section for information and ordering. Maximum imprint area is 2,5 x 1,2 cm. Six dozen minimum.

No broken cartons on assortment pack or imprinted ladles. Special order item not carried in stock, non-returnable.



STOCK PRODUCTS & COLORS AVAILABLE IN OUR EUROPEAN WAREHOUSE

LD85, LD105: (135), (110)



CODE	HEIGHT	TOP DIAMETER	CUT OUT Diameter
Solid Color Crock wit	h Lid		
CP12	13,2 cm	12,9 cm	12,1 cm
CP15	11	16,8	15,7
CP27	17,2	16,8	15,6
Clear Color Crock wit	th Lid		
CCP12	13,7	13,3	12,4
CCP15	11,1	17,2	15,9
CCP27	17,5	17,2	15,7
CODE	CAPACITY		CASE PACK
Solid Color Crocks			
CP12	1,1 L w/Lid		12
CP15	1,4 L w/Lid		6
CP27	2,4 L w/Lid		6
Lids for Solid Color C	rocks		
CPL12*	Fits Colored CP1	2 Crock	12
CPL27*	Fits Colored CP1	5 & CP27	12
Clear Crocks			
CCP12	1,1 L w/Lid		12
CCP15	1,4 L w/Lid		6
CCP27	2,4 L w/Lid		6
Lids for Clear Crocks			
CCPL12*	Fits Clear CCP12	2 Crock	12
CCPL27*	Fits Clear CCP1	5 & CCP27	12





Imprinted Ladles shown.

CODE	DESCRIPTION	LENGTH	CAPACITY	
LD85	Plain	21,6 cm	25 mL	
LD85A*	Assortment	21,6	25	
LD105	Plain	26,8	30	
LD105A*	Assortment	26,8	30	
LD130	Plain	33	30	
Case Pack: 1	2			

# CAMWEAR<sup>®</sup> SERVING SPOONS, TONGS & <u>HIGH HE</u>AT CAMTENSILS<sup>®</sup>

### **Serving Spoons**

- Made of virtually unbreakable Camwear, spoons won't tarnish, bend or dent.
- A wide handle and molded in thumb rest ensure a solid, ergonomic grip.
- Spoons feature a notched back to rest on pans.
- Spoon capacities are approximate and are not intended for measuring.

**Colors:** Black (110), Beige (133), Clear (135), Red (404), White (148). Personalization available. See cresting section for information, ordering and pricing.

\*Cannot be personalized.





### Perforated



DESCRIPTION: 25,5 cm Perforated buffet spoon DIMENSIONS: 26 x 4,3 cm Case Pack: 12

Solid

 SPOP11CW\*
 SPOP13CW\*

 DESCRIPTION: 28 cm
 DESCRIPTION: 33 cm

 Perforated deli spoon
 Perforated deli spoon

 DIMENSIONS: 28,3 x 7,3 cm
 DIMENSIONS: 33,3 x 7,3 cm

 Case Pack: 12
 Case Pack: 12



SP08CWSFDESCRIPTION: 20,5 cmDESalad spoonBLDIMENSIONS: 20,6 x 3,8 cmDICase Pack: 12Ca

SPOIDCW DESCRIPTION: 25,5 cm Buffet spoon DIMENSIONS: 26 x 4,3 cm Case Pack: 12 SPO11CW\* DESCRIPTION: 28 cm Deli spoon DIMENSIONS: 28,3 x 7,3 cm Case Pack: 12 SP013CW\* DESCRIPTION: 33 cm Deli spoon DIMENSIONS: 33,3 x 7,3 cm Case Pack: 12

**STOCK PRODUCTS & COLORS** 

AVAILABLE IN OUR EUROPEAN

SPO8CW, SPO10CW, SPOP11CW: (110)

SP011CW, SP013CW, SP0P13CW: (110), (135)

WAREHOUSE

### High Heat Camtensils, Spoons and Turners

- Ideal for preparing and serving hot and cold foods.
- Made of a durable high heat material that withstands temperatures from -40° to 190°C.
- Handle includes a hole for hanging when not in use and notches to rest on pans.



SP013 DESCRIPTION: 33 cm Solid spoon DIMENSIONS: 33,3 x 7,3 cm Case Pack: 12



DESCRIPTION: 35,5 cm Solid turner DIMENSIONS: 35,9 x 8,9 cm Case Pack: 12



 SPOP13
 PERFORATED

 DESCRIPTION:
 33 cm

 Perforated spoon

 DIMENSIONS:
 33,3 x 7,3 cm

 Case Pack:
 12



DESCRIPTION: 35,5 cm Slotted turner DIMENSIONS: 35,9 x 8,9 cm Case Pack: 12



**Colors:** Amber (150), Black (110).

Personalization not available.





SP013, SP0P13, SPA14: (150)

# LUGANO<sup>®</sup> TONGS

- Colored tongs are made from a durable heat resistant material that withstands temperatures up to 99°C.
- Clear tongs are made from virtually unbreakable Camwear, which is safe to 99°C.

### Lugano Flat and Scallop Grip Tongs

- Flat Tongs are ribbed to provide a secure hold.
- Scallop Tongs feature an ergonomic design and secure finger grip.

**Colors:** Black (110), Beige (133), Clear (135), Red (404), White (148).

# NSE V PRORATED

#### STOCK PRODUCTS & COLORS AVAILABLE IN OUR EUROPEAN WAREHOUSE

**6TGS, 12TGS, TG9:** (135), (110) **9TGS:** (135), (110), (148) **TG6:** (110)

### Lugano Angled and Easy-Grasp Tongs

- Angled tongs feature an ergonomic design that makes it easy to serve a variety of foods.
- Easy-Grasp Tongs provide a secure grip for hard to hold items.


Angled Tong Color: Black (110). Easy-Grasp Colors: Black (110), Beige (133), Clear (135), White (148).

Angled and Easy-Grasp Lugano Tongs are covered under U.S. Patent D 530,994 S.





TG6



LENGTH: 15 cm Case Pack: 12

SCALLOP GRIP





9TGS LENGTH: 23 cm Case Pack: 12

Case Pack: 12



ANGLED TONG



TGA8 LENGTH: 21 cm Case Pack: 12

EASY-GRASP



TGG6 LENGTH: 17 cm Case Pack: 12



LENGTH: 27,5 cm Case Pack: 12



TGG9 LENGTH: 24 cm Case Pack: 12







# **CAMVIEW® SHAKERS/DREDGES & CAMWEAR® CONDIMENT JARS**

### **CamView** Shakers/Dredges

- A staple in the kitchen, at the condiment station or on the dining table.
- Clear shatter-resistant CamView and color coded lids make it easy to identify contents.
- Dishwasher safe and unaffected by food acids.









96SKRLM Med. Ground



96SKRLP Parsley



CODE	LID COLOR		
Shakers complete with lids (approx. capacity 300 mL)			
96SKRP (w/parsley lid)	White (148)		
96SKRD (w/salt & pepper lid)	Beige (406)		
96SKRC (w/cheese lid)	Yellow (405)		
96SKRM (w/medium ground lid)	Rose (408)		
Shaker Replacement Lids (Shaker Lids are not interchangeable with Camliter® Lids)			
96SKRLP parsley lid	White (148)		
96SKRLD salt & pepper lid	Beige (406)		
96SKRLC cheese lid	Yellow (405)		
96SKRLM medium ground lid	Rose (408)		
Case Pack: 12			

### **Camwear Condiment Jar**

Cheese

- Use to hold condiments such as mustard, ketchup, dressings, jam or salsa.
- Made of clear, virtually unbreakable Camwear.
- Lids are slotted to hold serving spoons when not in use.

Color: Clear (135).

Personalization available. See cresting section for information, ordering and pricing. 





APPROXIMATE Code capacity		SIZE H x DIA.	CASE PACK
Condiment Jar	Set		
CJ80CW	240 mL	10,2 x 8,3 cm	24











# **CHOOSE THE RIGHT TRAY FOR YOUR BUSINESS**

Cambro is the global leader in manufacturing trays for the food service industry, offering the largest selection of materials, sizes, colors, shapes and personalization processes. Cambro's breadth of assortment provides the clear choice for the right tray for every need and budget.

# Consider the following to select the right tray for your operation:

#### Step 1: What Will the Tray Be Used For?

In order to choose the correct tray, first identify the correct application.

#### Service Tray

Used by employees to carry items to serve to guests:

#### Non-Slip Tray

Patron Tray

Used by customers to carry menu items:

Smooth Surface Tray

#### Step 2: Who Will Be Using the Tray?

To determine the appropriate tray material, it is critical to identify who will be using the tray.

Children Students Military Office Employees Wait Staff

#### Step 3: How Will the Tray Be Used and Washed?

Consider how the tray will be used, and whether it will endure mild or excessive use and abuse. Determine how often the trays will be washed per day.

#### Extensive:

Wash as often and as frequently as needed

#### Normal:

Wash up to 3 times per day

#### **Minimal:** Wash once per day

#### Step 4: Determine the Budget per Tray

Ensure that the correct tray has been selected for the right application. Selecting a low cost tray for a heavy application is not the most cost effective option. Tray pricing varies according to the following factors:

Manufacturing process Material type and grade Tray size Personalization options Warranty

#### Step 5: Personalization

Cambro offers high quality personalization on most of the trays that we manufacture. Look for the personalization logo throughout the brochure.

# Step 6: Additional Features to Consider

Evaluate the importance of the following features to determine the best tray for your operation.

Stacking lugs - Promote air circulation for fast drying and perfect stacking Surface impact resistance Edge breaking resistance Scratch and stain resistance Type of Warranty

#### **Technical test descriptions**

All Cambro trays are submitted to an array of tests described to the right. The results are indicated on each tray page under Technical Test Results.







Versa Trays Anitmicrobial



Versa Lite Trays



Laminated Capri Trays



Laminated Corfu Trays



Laminated Mykonos Trays



Fast Food Trays



Non-Slip Trays

### TESTS DESCRIPTIONS

Thermal Shock Resistance Test: Test consists of applying a radical temperature change during a short period of time to the tray, by taking out the tray from icy water (0°C) and placing it into boiling water (100°C) and measuring any deformation.

#### **Break Resistance Test:**

Test consists of dropping a metal ball from specific heights onto the tray and measuring any deformation.

#### Scratch Resistance Test:

Observe scratches and abrasions as a result of friction between porcelain dinnerware and the tray surface.

Test consists of moving a porcelain dish placed on tray from left to right under hand pressure and measuring any abrasion on tray surface.

#### DISHWASHER SAFE DESCRIPTIONS

**Extensive:** Wash as often and as frequently as needed.

Normal: Wash up to 3 times per day. Minimal: Wash once per day.

# PERSONALIZATION

### Value Added Personalization

Promote business to customers and employees alike by placing your custom logo, trademark, slogan or design on our trays.

#### How to Order

1) Select a tray size, color, pattern, or design.

2) Provide complete, camera-ready artwork and indicate positioning on the tray.

3) According to the tray type, Cambro can produce 1, 2, 3 and 4 color artwork as well as 4 color process artwork.

### **POLYESTER TRAYS**

#### Versa Trays VT/GP Versa Lite Trays VL/GL

• Only the following tray models are suitable for personalization:

#### Versa Trays:

VT1216, VT1418, VT2632, VT3253,

VT3343, VT3343C, VT3646C, VT3753, VT3853, GP0540, GP1070, GP1080, GP3074, GP3980, GP4002, GP4210, GP4004, GP4701, GP4709, GP4853

#### Versa Lite Trays:

VL1014, VL1216, VL1418, VL2632, VL3253, VL3343, VL3343C, VL3646C, VL3753, GL0540, GL1070, GL1080, GL3074, GL3980, GL4002, GL4210, GL4701, GL4709

- Minimum Quantity: 120 trays per size.
- Sample Production Time: 10 business days + delivery and transit time from receipt of camera ready artwork.
- Order Production Time: Up to 4-6 weeks + delivery and transit time from the date artwork is approved and the order is confirmed.
- Request for additional samples without a firm purchase order will be charged \*\*\* Net per sample. (Plus shipping cost.)

#### **Printing Process Applicable:**

**Digital Printing - Inside Trays Process:** allows printing of one color or multiple color artwork as well as photo reproduction.

**Tray Colors Recommended for Personalized Versa Trays VT/GP:** Speckled Mocha (A21), Sahara (A22), Light Grey (A27), Pearl White (A33), Terrazzo (A86).

For the following colors, please call Cambro Customer Service for artwork review: Magic Yellow (A25), Magic Mint (A26).

Tray Colors Recommended for Personalized Versa Lite Trays VL/GL: Speckled Smoke (A20), Speckled Mocha (A21),

Sahara (A22), Light Grey (A27), Pearl White (A33) and Terrazzo (A86).

**Printable Area:** The artwork can cover the flat surface of tray up to

1 cm from the internal tray edge.

#### Personalization Charges Per Tray:

QUANTITY EACH	ADDITIONAL NET CHARGES
120-300	***
312-996	***
1,008 and up	***

\*\*\*Contact your Cambro representative for pricing.

If you are using Thermo-Chemical Disinfection Equipment, please contact us. We will assist you finding the right tray for your application.

We require the following: a. Electronic artwork file provided on

CD-ROM for Mac or PC. We accept the following file formats: • Adobe Illustrator, Adobe Photoshop

- files in JPEG, TIFF or EPS formats.
- File dimensions must equal 100% of reproduction size at 300dpi resolution.

b. Illustration on paper: The quality of the art must be crisp and scannable. Please specify PANTONE number for each color or indicate if it is a four color process.

4) An artist's fee of \*\*\* per hour will be charged to any order submitted



without complete, camera-ready artwork. Cambro will contact you if this fee will be charged and will give you an estimated cost.

5) Sample process:

a. For any new project, a finished sample will be submitted for the customer's approval.

b. The first sample with a firm purchase order is free. (Plus shipping cost.)

c. Samples not accompanied by a firm purchase order or requests for more than one sample will be charged a flat rate of:

### FIBERGLASS TRAYS

#### Camtray® Trays

- All Camtray sizes can be personalized. (Except compartment trays shown in main Cambro catalog).
- Minimum Quantity: 144 trays per size.
- Sample Production Time: 10 business days + delivery and transit time from receipt of camera ready artwork.
- Order Production Time: Up to 4-6 weeks + delivery and transit time from the date artwork is approved and the order is confirmed.
- Request for additional samples without a firm purchase order will be charged \*\*\* Net per sample. (Plus shipping cost.)

#### **Printing Process Applicable:**

a. Digital Printing - Edge to Edge: allows printing of one color or multiple color artwork as well as photo reproduction.

**Printable area:** Print area covers 100% of surface, edge to edge on top and bottom of the tray. Available for Decor Series Camtrays and select Camtrays.

**b. Digital Printing - Inside Trays:** allows printing of one color or multiple color artwork as well as photo reproduction. This process can only be used on light color trays. Darker tray color will make the artwork colors go darker.

#### Tray Colors Recommended for Four Color Printing Process:

Antique Parchment (101), Light Peach (106), Dark Peach (117), White (148), Sky Blue (177), Key Lime (429), Lemon Chiffon (536), Cameo Yellow (537), Cottage White (538).

**Printable area:** The artwork can cover the flat surface of tray up to 3,5 cm from the internal tray edge.

**c. Silkscreen Printing Personalization:** allows up to four colors. This process is best used with light color artwork on dark tray color.

**Printable area:** covers 100% of surface, edge to edge on top and bottom of the tray.

#### Personalization Charges Per Tray:

QUANTITY EACH	ADDITIONAL NET CHARGES
144-299	***
300 and up	Free

\*\*\*Contact your Cambro representative for pricing.



- Polyester, Fiberglass and

Laminated Travs:

\*\*\* Net per sample.

(Plus shipping cost.)

\*\*\* Net per sample.

(Plus shipping cost.)

one sample.

- Polypropylene Fast Food Trays:

d. Upon receipt and shipment of a

firm purchase order, a credit will be

6) Personalization charges apply to

both original orders and returns.

applied to your account for the cost of

# PERSONALIZATION

### LAMINATED TRAYS

#### Corfu, Capri, Mykonos, Madeira

- All Laminated tray sizes can be personalized or produced in any custom color. Custom color matching is treated as a personalization.
- Top and bottom parts of trays can be personalized with the exception of Corfu trays that can only be personalized on the backside of the tray. Personalization cost is per side of the tray.
- Minimum Quantity: 120 trays per size.



- Sample Production Time: 10 business days + delivery and transit time from receipt of camera ready artwork.
- Order Production Time: Up to 4-6 weeks + delivery and transit time from the date artwork is approved and the order is confirmed.

• Request for additional samples without a firm purchase order will be charged \*\*\* Net per sample. (Plus shipping cost.)

Printing Process Applicable: Four color process and Custom Color Matching.

#### a. Digital Printing - Inside Trays Process: This process allows the

printing of one color or multiple color artwork as well as photo reproduction.

**b. Custom Color Matching:** Custom color matching is treated as a personalization. To produce any color tray provide Cambro with PANTONE number.

**Printable area:** The artwork can cover the total surface of tray from one edge to the other. Artwork dimensions must be 4 cm bigger than tray sizes on each side due to trimming. (example: Tray size: 36 x 46 cm – Artwork size: 40 x 50 cm)

#### Personalization Charges Per Tray: QUANTITY ADDITIONAL FACH NET CHARGES

Enton	ner onnu	
120 and up	***	
***Contact your Can	hro representati	Ve

for pricing.

### **POLYPROPYLENE TRAYS**

#### Fast Food Trays

- All Fast Food trays sizes manufactured in the United States can be personalized. All Fast Food tray sizes manufactured in Europe and China cannot be personalized.
- Minimum Quantity: 288 trays per size.
- Sample Production Time: 10 business days + delivery and transit time from receipt of camera ready artwork.



- Order Production Time: Up to 4-6 weeks + delivery and transit time from the date artwork is approved and the order is confirmed.
- Request for additional samples without a firm purchase order will be charged \*\*\* Net per sample. (Plus shipping cost.)

#### **Printing Process Applicable:**

Hot stamp 1 color process. Due to the application process onto textured tray surface, white can be selected but is not recommended.

**Printable area:** Artwork cannot exceed a maximum size of 15 x 15 cm.

Personalization Cost: One-time die charge:

\*\*\* Net per order

Additional Net Charges Per Tray:			
QUANTITY Each	ADDITIONAL Net Charges		
288-767	***		
768-1,199	***		
1,200-5,999	***		
6,000-11,999	***		
12,000 and up	***		

\*\*\*Contact your Cambro representative for pricing.

### **CAMTREAD TRAYS**

Tray Back Personalization and Rubber Surface Embossing

- Camtread From USA: Tray Back Personalization only on 1600CT. Rubber surface embossing all Camtread sizes.
- Camtread From Europe: Sizes Available: 1100CT, 1400CT, 1600CT and 1800CT.
- Sample Production Time: 10 business days + delivery and transit time from receipt of camera ready artwork.
- Order Production Time: Up to 4-6 weeks + delivery and transit time from the date artwork is approved and the order is confirmed.

 Request for additional samples without a firm purchase order will be charged \*\*\* Net per sample. (Plus shipping cost.)

# Tray Back Personalization Printing Process Applicable:

Four Color Printing Process allows printing of one color or multiple color artwork as well as photo reproduction.

Camtread From USA: White trays are recommended for tray back personalization.

**Printable area:** The artwork can cover the flat surface of tray up to 2,54 cm from the external tray edge.

Personalization Charges Per Tray:				
QUANTITY Each	ADDITIONAL Net charges			
Camtread From USA				
72-144	***			
145-288	***			
289-432	***			
433 and up Free				
Camtread From Europe				
120 and up	***			

#### **Rubber Surface Embossing**

• Electronic File Format: Adobe Illustrator EPS formats.

**Embossing Process Printable Area:** The artwork can cover the surface of the tray up to 2,54 cm from the internal tray of edge.

Embossing Personalization Charge Per Tray:				
QUANTITY ADDITIONAL EACH NET CHARGES				
Camtread From USA				
72 and up	***			
Camtread From Europe				
156 and up ***				

\*\*\*Contact your Cambro representative for pricing.

	POLYESTER TRAYS					
RECOMMENDED USE						
	<b>(b)</b>		€ €	<b>60</b>		$\mathbf{\hat{+}}$
TRAY DESCRIPTION	<b>Century™</b> <b>Textured</b> <b>Wood Trays</b> Page 216	Century <sup>™</sup> Fun Trays: Versa Trays VT/GP Versa Lite Trays VL/GL Page 217	<b>Versa Trays Ecologic Series</b> Page 215	<b>Versa Tray Plus</b> Page 215	<b>Versa Trays VT/GP</b> Pages 218-219	<b>Versa Lite Trays VL/GL</b> Pages 220-221
MATERIAL	SMC-High Performance Fiberglass	SMC-High or Standard Performance Fiberglass Reinforced Polyester	Natural Material + SMC-High Performance Fiberglass Reinforced Polyester	SMC-High Performance Fiberglass Reinforced Polyester	SMC-High Performance Fiberglass Reinforced Polyester	SMC-Standard Performance Fiberglass Reinforced Polyester
SURFACE	Textured / Textured Non-Slip	Smooth	Smooth	Smooth	Smooth	Smooth
PERFORMANCE	Excellent	Excellent	Excellent	Excellent	Excellent	Excellent
PERSONALIZATION	No	Yes ∆ Heat resistance: 90°C	Yes ∆ Heat resistance: 90°C	No	Yes ∆ Heat resistance: 90°C	Yes ∆ Heat resistance: 90°C
YEARS WARRANTIED**	5	3	5	5	5	3
STACKING LUGS*	Yes	Yes	Yes	Yes	Yes	Yes
DISHWASHER SAFE	Yes – Extensive	Yes – Normal	Yes – Extensive	Yes – Extensive	Yes – Extensive	Yes – Normal
CHEMICAL RESISTANCE	Excellent	Good	Excellent	Excellent	Excellent	Good
DRYING TEST	Excellent	Excellent	Excellent	Excellent	Excellent	Excellent
THERMAL SHOCK RESISTANCE	Excellent	Good	Excellent	Excellent	Excellent	Good
BREAK RESISTANCE	Excellent	Good	Excellent	Excellent	Excellent	Good
SCRATCH RESISTANCE	Excellent	Good	Excellent	Excellent	Excellent	Good
STAIN RESISTANCE	Excellent	Good	Excellent	Excellent	Excellent	Good
HEAT RESISTANCE	-40° to +90°C ‡	-40° to +90°C ‡	-40° to +140°C ‡	-40° to +140°C ‡	-40° to +140°C ‡	-40° to +130°C ‡
NUMBER OF SIZES	4	2	5	5	22	15
NUMBER OF SHAPES	1	1	4	4	9	7
NUMBER OF COLORS	7	4	2	1	12	7

\*Stacking lugs allow free air circulation and perfect stacking.

\*\*Prorated warranty against manufacturer's defects.

‡Not recommended for heated cart.

 $\Delta$ Contact your Cambro representative for pricing.

If you are using Thermo-Chemical Disinfection Equipment, please contact us. We will assist you finding the right tray for your application.

#### **POLYESTER TRAYS**

- Versa Tray Ecologic Series
- Versa Tray Plus
- Versa Trays
- Century™ Textured Wood Trays
- Versa Century Fun

High performance polyester trays are made of rugged reinforced mat with long fibers and additional fiberglass to provide extremely high shock-resistance. Colored isophthalic polyester resin offers high chemical and UV-resistance.

(1) Personalized Versa Trays and Versa Trays with Décor have a Melamine Resin Layer on top increasing protection against stains, abrasions and scratches.

#### **VERSA LITE TRAYS**

- VL/GL Century Fun

- VL/GL Trays
- VL/GL Trays with Non-Slip Surface

Standard performance polyester trays are made of fiberglass and standard polyester resin.







Educational









Military



Canteens / Cafeterias / Self-serve

Catering / **Banquet Service** 

		I



	POLYESTER TRAYS			FIBERGLASS TRAY	S	
RECOMMENDED USE						
TRAY DESCRIPTION	Versa Lite Trays with Non-Slip Rubber Surface VL/GL Page 222	Decór Series Camtrays Pages 223	<b>Camtray®</b> Pages 224-227	<b>EpicTread™ Trays</b> Page 228	<b>Dietary Trays</b> Page 229	<b>Camlite® Trays</b> Page 229
MATERIAL	SMC-Standard Performance Fiberglass Reinforced Polyester + Non-Slip Rubber Surface	Fiberglass Layers + Polyester Resin	Fiberglass Layers + Polyester Resin	Fiberglass Layers + Non-Slip, Water Repellent Surface	Fiberglass Layers + Polyester Resin	Fiberglass Layers + Polyester Resin
SURFACE	Non-Slip Rubber	Smooth	Smooth	Non-Slip	Smooth	Smooth
PERFORMANCE	Excellent	Excellent	Excellent	Good	Excellent	Excellent
PERSONALIZATION	No	Yes ∆ Heat resistance: 100°C	Yes ∆ Heat resistance: 100°C	No	No	No
YEARS WARRANTIED**	3	5	5	2	1	3
STACKING LUGS*	Yes	Yes	Yes	Yes	Yes	Yes
DISHWASHER SAFE	Yes – Normal	Yes – Extensive	Yes – Extensive	Yes – Normal	Yes – Extensive	Yes – Extensive
CHEMICAL RESISTANCE	Good	Good	Good	Good	Good	Good
DRYING TEST	Excellent	Excellent	Excellent	Good	Excellent	Excellent
THERMAL SHOCK RESISTANCE	Good	Excellent	Excellent	Good	Excellent	Excellent
BREAK RESISTANCE	Good	Excellent	Excellent	Good	Good	Good
SCRATCH RESISTANCE	Good	Excellent	Excellent	Good	Good	Good
STAIN RESISTANCE	Good	Excellent	Excellent	Good	Excellent	Excellent
HEAT RESISTANCE	-40° to +100°C ‡	-10° to +100°C ‡	-10° to +100°C ‡	-10° to +90°C ‡	-10° to +100°C ‡	-10° to +100°C ‡
NUMBER OF SIZES	7	3	40	6	6	6
NUMBER OF SHAPES	3	1	7	2	1	2
NUMBER OF COLORS	2	4	52	6	52	9

\*Stacking lugs promote air circulation and perfect stacking.

\*\*Prorated warranty against manufacturer's defects.

 $\Delta$ Contact your Cambro representative for pricing.

‡Not recommended for heated cart.

#### **VERSA LITE TRAYS**

- VL/GL Century Fun
- VL/GL Trays
- VL/GL Trays with Non-Slip Surface
- VL/GL Trays with Non-Slip Rubber Surface

Standard performance polyester trays are made of fiberglass and standard polyester resin.

#### **FIBERGLASS TRAYS**

– Camtray

- Decór Series Camtrays
- EpicTread Trays
- Dietary Trays
- Camlite Trays

Made of rugged fiberglass interior to provide a tough inner foundation and smooth surface, coupled with polyester resin to resist impact and stains.









Hospitals









Canteens / Cafeterias / Self-serve

Educational

Food courts / Snack shops / Quick serve

Catering / Banquet Service

Hotel / Room service

Military

Restaurants /Cafes / Brasseries / Pubs / Bars / Clubs

	CAMWE	AR® TRAYS	FIBERGL	ASS TRAYS	POLYPROPYLENE
RECOMMENDED USE					
TRAY DESCRIPTION	<b>Camwear Trays</b> Page 230	Camwear Trays with Non-Slip Surface Page 230	<b>Camtread® Trays</b> Page 232	<b>Treadlite™ Trays</b> Page 233	<b>Polytread® Trays</b> Page 233
MATERIAL	Camwear	Camwear + Non-Slip Surface	Fiberglass Layers + Polyester Resin + Non-Slip Rubber Surface	Fiberglass Layers + Polyester Resin + Non-Slip Rubber Surface	Polypropylene + Non-Slip Rubber Surface
SURFACE	Textured	Non-Slip	Non-Slip Rubber	Non-Slip Rubber	Non-Slip Rubber
PERFORMANCE	Excellent	Excellent	Excellent	Good	Good
PERSONALIZATION	No	No	Yes ∆	No	No
YEARS WARRANTIED**	3	3	5	1	1
STACKING LUGS*	Yes	Yes	Yes	Yes	Yes
DISHWASHER SAFE	Yes — Extensive	Yes — Extensive	Yes – Extensive	Yes — Extensive	Yes – Minimal
CHEMICAL RESISTANCE	Good	Good	Good	Good	Good
DRYING TEST	Excellent	Excellent	Excellent	Good	Good
THERMAL SHOCK RESISTANCE	Excellent	Excellent	Excellent	Good	Good
BREAK RESISTANCE	Excellent	Excellent	Good	Good	Good
SCRATCH RESISTANCE	Very Good	Good	Excellent	Good	Good
STAIN RESISTANCE	Very Good	Good	Good	Good	Good
HEAT RESISTANCE	-40° to +99°C ‡	-40° to +82°C ‡	-10° to +100°C ‡	-10° to +80°C ‡	-10° to +80°C ‡
NUMBER OF SIZES	2	2	16	2	6
NUMBER OF SHAPES	3	2	5	1	2
NUMBER OF COLORS	5	3	3	3	2

\*Stacking lugs promote air circulation and perfect stacking. \*\*Prorated warranty against manufacturer's defects.

∆Contact your Cambro representative for pricing.

‡Not recommended for heated cart.

#### **CAMWEAR TRAYS**

#### - Camwear Trays

Made of highly durable, virtually unbreakable Camwear.

- Camwear Trays with Non-Slip Surface

Made of highly durable, virtually unbreakable Camwear. The non-slip, clear textured, surface is scratch resistant.

### **FIBERGLASS TRAYS**

- Camtread Trays
- Treadlite Trays

Made of rugged fiberglass interior to provide a tough inner foundation and smooth surface, coupled with polyester resin to resist impact and stains.

#### **POLYPROPYLENE TRAYS**

#### - Polytread Trays

Polytread trays have non-slip rubber surface bonded directly into the tray.



Canteens / Cafeterias / Self-serve





Snack shops /

Quick serve

Hospitals



Catering /

Banquet Service

Hotel /

Room service





Restaurants /Cafes / Brasseries / Pubs / Bars / Clubs

	W00	D TRAYS		LAMINA	TED TRAYS	
RECOMMENDED USE						
TRAY DESCRIPTION	<b>Wood Trays with Smooth Surface</b> Page 234	<b>Wood Trays with Non-Slip Surface</b> Page 235	Corfu Laminated Trays with Non-Slip Rubber Surface Page 235	Capri Laminated Trays with Smooth Surface Pages 236-237	Mykonos Laminated Trays with Non-Slip Surface Page 238	Madeira Laminated Trays with Textured Wood Surface Page 239
MATERIAL	Veneer Beechwood	Veneer Beechwood Mahogany + Non-Slip Surface	Laminate + Non-Slip Rubber Surface	Laminate	Laminate + Non-Slip Surface	Laminate
SURFACE	Smooth	Non-Slip	Non-Slip Rubber	Smooth	Non-Slip	Textured
PERFORMANCE	Good	Good	Excellent	Good	Good	Good
PERSONALIZATION	No	No	Yes†	Yes	Yes	No
YEARS WARRANTIED**	3	3	3	3	3	3
STACKING LUGS*	No	No	No	No	No	No
DISHWASHER SAFE	Yes – Normal	Yes – Minimal	Yes – Minimal	Yes – Minimal	Yes – Minimal	Yes – Minimal
CHEMICAL RESISTANCE	Excellent	Good	Excellent	Excellent	Good	Excellent
DRYING TEST	Good	Good	Good	Good	Good	Good
THERMAL SHOCK RESISTANCE	Good	Good	Good	Good	Good	Good
BREAK RESISTANCE	Good	Good	Good	Good	Good	Good
SCRATCH RESISTANCE	Good	Good	Good	Good	Good	Good
STAIN RESISTANCE	Good	Good	Good	Excellent	Good***	Excellent
HEAT RESISTANCE	-10° to +100°C ‡	-10° to +100°C ‡	-10° to +100°C ‡	-10° to +100°C ‡	-10° to +100°C ‡	-10° to +100°C ‡
NUMBER OF SIZES	14	7	8	22	15	11
NUMBER OF SHAPES	4	3	2	5	3	4
NUMBER OF COLORS	1	1	1	13	6	5

\*Stacking lugs allow free air circulation and perfect stacking.

\*\*Prorated warranty against manufacturer's defects.

\*\*\*Limited stain resistance for Birch (E75).

‡Not recommended for heated cart.

†Only back side of Corfu trays can be personalized.

#### LAMINATED TRAYS

- Smooth Surface
- Clear Non-Slip Surface

Made of several layers of genuine beechwood veneer / mahogany combined with synthetic resin molded under high pressure and temperature. The surface is sealed with a double layer of high pressure melamine to allow regular washing.

#### LAMINATED TRAYS

- Corfu\*
- Capri
- Mykonos
- Madeira

Made of compressed layers of melamine saturated paper combined with synthetic resin molded under high pressure and temperature. The surface is sealed with a double layer of high pressure melamine to allow regular washing.

\* Laminated trays have a non-slip rubber surface bonded directly into the tray.

**Note:** All laminated trays must be dried before stacking.



Canteens /

Cafeterias /

Self-serve



Catering / Banquet Service

Hotel / Room service

Restaurants /Cafes / Brasseries / Pubs / Bars / Clubs





TRAY DESCRIPTION	Fast Food Trays Page 240	<b>Camwear® Trays</b> Pages 241-244	<b>ABS</b> Page 241	Heat Resistant Trays Page 244	<b>Co-Polymer Trays</b> Pages 245	<b>Market Trays</b> Page 245
MATERIAL	Polypropylene	Camwear	ABS	Heat Resistant Plastic	Co-Polymer	Fiberglass Layers + Polyester Resin
SURFACE	Textured	Textured	Textured	Textured	Textured	Smooth
PERFORMANCE	Good	Excellent	Excellent	Excellent	Excellent	Excellent
PERSONALIZATION	Yes ∆ Heat Resistance: 80°C	No	No	No	No	No
YEARS WARRANTIED**	3	3	2	2	2	3
STACKING LUGS*	Yes	Yes	Yes	Yes	Yes	Yes
DISHWASHER SAFE	Yes – Minimal	Yes – Extensive	Yes – Extensive	Yes — Extensive	Yes – Minimal	Yes – Extensive
CHEMICAL RESISTANCE	Excellent	Good	Excellent	Very Good	Excellent	Good
DRYING TEST	Good	Excellent	Excellent	Very Good	Excellent	Excellent
THERMAL SHOCK RESISTANCE	Good	Excellent	Good	Very Good	Good	Excellent
BREAK RESISTANCE	Good	Excellent	Good	Very Good	Good	Good
SCRATCH RESISTANCE	Good	Very Good	Very Good	Very Good	Very Good	Good
STAIN RESISTANCE	Good	Very Good	Very Good	Very Good	Very Good	Excellent
HEAT RESISTANCE	-10° to +80°C ‡	-40° to +99°C ‡	-10° to +82°C ‡	-40° to +149°C	-10° to +80°C ‡	-10° to +100°C ‡
NUMBER OF SIZES	4	8	1	1	4	19
NUMBER OF SHAPES	2	7	1	1	3	2
NUMBER OF COLORS	14	10***	6	1	7	5

\*Stacking lugs promote air circulation and perfect stacking.

\*\*Prorated warranty against manufacturer's defects.

\*\*\*Not available for all tray styles.

 $\Delta$ Contact your Cambro representative for pricing.

‡Not recommended for heated cart.

#### POLYPROPYLENE TRAYS

#### - Fast Food Trays

Fast food trays have a textured surface to hide scratches and provides an additional grip to prevent slipping.

### – Camwear Trays

**COMPARTMENT TRAYS** 

Made of highly durable, virtually unbreakable Camwear.

#### – ABS Trays

Made of high impact resistance and heat and chemical resistance ABS.

#### - Co-Polymer Trays

Made of economical pliable and break-resistant co-polymer.

– **Heat resistant Trays** Made of heat resistant material.

#### **DISPLAY TRAYS**

#### - Market Trays

Made of high-impact resistant fiberglass that resists odors.





Deli / Buffet displays

Educational



Snack shops /

Quick serve

Home meal delivery



Military



Prisons / Corrections

# **CENTURY<sup>™</sup> TEXTURED WOOD TRAYS**

### **SPECIFICATIONS**

X

Material	SMC - high performance fiberglass
Surface Characteristic	Textured / Textured Non-Slip
Performance	Excellent
Stacking Lugs	Yes
Dishwasher Safe	Yes — Extensive
Chemical Resistance	Excellent
Drying Test	Excellent
Shock Resistance	Excellent
Break Resistance	Excellent
Scratch Resistance	Excellent
Stain Resistance	Excellent
Heat Resistance	-40° to +90°C‡
NSE 💜 🗔 🕅 (5) 🛤	‡Not for use in heated carts.

If you are using Thermo-Chemical

your application.

Disinfection Equipment, please contact us.

We will assist you finding the right tray for



High Traffic / I	Frequent Use
– Hospitals	

- Schools
- Universities

- Canteens / Cafeterias / Self-Serve

— Military

– Hotel Room Service

Only available from Cambro European Logistics (CEL), Germany.

Minimum quantity order from CEL: Non-stock item 288 pieces. No broken carton. Light Oak (F86)

Brown Oak (F87)

Dark Oak

Light Olive (F89)

Brown Olive (F90)

Gray Oak (F91)

Black Mat

(110)

(F88)

CODE	SIZE	

PRORATED

CODE	SIZE	CASE Pack
<b>Century Textured S</b>	mooth Surface	
VTC2632T	26,5 x 32,5 cm	12
VTC3343T	33 x 43	12
VTC3646T	35,5 x 45,7	12
VTC3253T	32,5 x 53	12
VTC3753T	37 x 53	12

#### Century Textured Clear Non-Slip Surface

VTC2632TNS	26,5 x 32,5 cm	12
VTC3343TNS	33 x 43	12
VTC3646TNS	35,5 x 45,7	12
VTC3253TNS	32,5 x 53	12
VTC3753TNS	37 x 53	12

#### Century Tread Textured Non-Slip Surface

VTCT2632T	26,5 x 32,5 cm	12
VTCT3343T	33 x 43	12
VTCT3646T	35,5 x 45,7	12
VTCT3253T	32,5 x 53	12
VTCT3753T	37 x 53	12
Color: Black Mat (110).		

#### Century Plus Textured Surface

VTC2632T	26,5 x 32,5 cm	12
VTC3343T	33 x 43	12
VTC3646T	35,5 x 45,7	12
VTC3253T	32,5 x 53	12
VTC3753T	37 x 53	12

Color: Solid Black (S60).





#### STOCK PRODUCTS & COLORS AVAILABLE IN OUR EUROPEAN WAREHOUSE VTC2632T, VTC3343T, VTC3646T, VTC325

VTC2632T, VTC3343T, VTC3646T, VTC3253T, VTC3753T: (F86), (F87), (F88), (F89), (F90), (F91). VTCT3343T, VTCT3646T: (110). For non-stock items, minimum order per size: 288 pieces.

#### VTC2632T, VTC3343T, VTC3646T, VTC3253T: (S60). For non-stock items, minimum order per size: 300 pieces.

# **CENTURY<sup>™</sup> FUN TRAYS** – CREATE A VIBRANT TABLE TOP WITH COLOURFUL TRAYS

SPECIFICATIONS	Versa 1	Iray	Versa Lite Tray	
laterial	SMC — hig	n performance fiberglass	SMC – standard performance	High Traffic / Frequent Use
			reinforced polyester fiberglass	– Hospitals
urface Characteristic	Smooth		reinforced polyester Smooth	— – Schools
erformance	Excellent		Excellent	— – Universities
tacking Lugs	Yes		Yes	— – Canteens / Cafeterias / Self-Serve
ishwasher Safe	Yes – Exter	ive	Yes – Normal	— — Military
hemical Resistance	Excellent	15170	Good	
rying Test	Excellent		Excellent	
hock Resistance	Excellent		Good	Only available from Cambro European Logistics (CEL), Germany.
reak Resistance	Excellent		Good	
cratch Resistance	Excellent		Good	Minimum quantity order from CEL:
tain Resistance	Excellent		Good	Stock item one case, Non-stock item 120
eat Resistance*	-40° to +90	)°C‡	-40° to +90°C‡	pieces. No broken carton.
tNot for use in heated carts. Personalization, see page 20 *Personalization Heat Resist	8.	RORATED	V D ORATED	<b>Personalization</b> Possibility to personalize to any PMS colors of your choice. Minimum quantity: 120 pieces. Please refer to personalization procedure and color availability in the Personalization section. For assistance please contact your Cambro representative.
corners provide superior corner and edge protection	VT3646C			Raspberry on White Tray (F02)
corners provide superior corner and agginst impact. Century Fun Trays are mad ntensive use. Scratch, sta chemical and break-resist Century Fun trays are avai pure white tray. Match the co your décor (dishes, furn	le for ain, ant, ilable on a tray colour	Stacking lugs keep trays stacked securely in place and ensure proper air flow.	Innovative low profile and low corner design increases space utilization of tray surface and customer comfort while eating.	Raspberry on White
Reinforced polyester corners provide superior corner and edge protection against impact. Century Fun Trays are mad ntensive use. Scratch, sta chemical and break-resist Century Fun trays are avai bure white tray. Match the to your décor (dishes, furn walls, etc.).	le for ain, ant, ilable on a tray colour	stacked securely in place	and low corner design increases space utilization of tray surface and customer	Raspberry on White Tray (FO2) Pearl Grey on White
orners provide uperior corner and dge protection gainst impact. entury Fun Trays are mad ntensive use. Scratch, sta hemical and break-resist entury Fun trays are avai ure white tray. Match the b your décor (dishes, furn ralls, etc.). <u>ODE</u> ersa Trays	le for ain, ant, ilable on a tray colour iture,	stacked securely in place and ensure proper air flow.	and low corner design increases space utilization of tray surface and customer	Raspberry on White Tray (FO2) Pearl Grey on White Tray (FO4) Light Oak
orners provide uperior corner and dge protection gainst impact. entury Fun Trays are mad itensive use. Scratch, sta hemical and break-resist entury Fun trays are avai ure white tray. Match the b your décor (dishes, furn ralls, etc.). <u>ODE</u> ersa Trays T1418	le for ain, ant, lable on a tray colour iture, <b>DIMENSIONS</b>	stacked securely in place and ensure proper air flow. CASE PACK	and low corner design increases space utilization of tray surface and customer	Raspberry on White Tray (FO2) Pearl Grey on White Tray (FO4) Light Oak
orners provide uperior corner and dge protection gainst impact. entury Fun Trays are mad itensive use. Scratch, sta hemical and break-resist entury Fun trays are ava ure white tray. Match the o your décor (dishes, furn alls, etc.). ODE ersa Trays T1418 T3343C	le for ain, ant, lable on a tray colour iture, <b>DIMENSIONS</b> 35,5 x 45,7 cm	stacked securely in place and ensure proper air flow. CASE PACK	and low corner design increases space utilization of tray surface and customer	Raspberry on White Tray (FO2) Pearl Grey on White Tray (FO4) Light Oak (F86)
orners provide uperior corner and dge protection gainst impact. entury Fun Trays are made ntensive use. Scratch, sta hemical and break-resist entury Fun trays are avai ure white tray. Match the b your décor (dishes, furn valls, etc.). ODE ersa Trays T1418 T3343C T3646C	le for ain, ant, lable on a tray colour iture, <u>DIMENSIONS</u> <u>35,5 x 45,7 cm</u> 33 x 43	stacked securely in place and ensure proper air flow. CASE PACK 12 12	and low corner design increases space utilization of tray surface and customer	Raspberry on White Tray (FO2) Pearl Grey on White Tray (FO4) Light Oak (F86)
orners provide uperior corner and dge protection gainst impact. entury Fun Trays are made itensive use. Scratch, sta hemical and break-resist entury Fun trays are avai ure white tray. Match the by your décor (dishes, furn 'alls, etc.). ODE ersa Trays T1418 T3343C T3646C ersa Lite Trays	le for ain, ant, lable on a tray colour iture, <u>DIMENSIONS</u> <u>35,5 x 45,7 cm</u> 33 x 43	stacked securely in place and ensure proper air flow. CASE PACK 12 12	and low corner design increases space utilization of tray surface and customer comfort while eating. STOCK PRODUCTS & COLORS AVAILABLE IN OUR EUROPEAN	Raspberry on White Tray (FO2) Pearl Grey on White Tray (FO4) Light Oak (F86)
orners provide uperior corner and dge protection gainst impact. eentury Fun Trays are mad ntensive use. Scratch, sta hemical and break-resist century Fun trays are avai ure white tray. Match the o your décor (dishes, furn valls, etc.).	de for ain, ant, ilable on a tray colour iture, <u>DIMENSIONS</u> <u>35,5 x 45,7 cm 33 x 43 35,5 x 45,7</u>	stacked securely in place and ensure proper air flow. CASE PACK 12 12 12 12	and low corner design increases space utilization of tray surface and customer comfort while eating.	Raspberry on White Tray (FO2) Pearl Grey on White Tray (FO4) Light Oak (F86)

### POLYESTER VERSA TRAYS-ECOLOGIC SERIES **SPECIFICATIONS**

PRORATED

Material	Natural material + polyester
Surface Characteristic	Smooth
Performance	Excellent
Stacking Lugs	Yes
Dishwasher Safe	Yes — Extensive
Chemical Resistance	Excellent
Drying Test	Excellent
Shock Resistance	Excellent
Break Resistance	Excellent
Scratch Resistance	Excellent
Stain Resistance	Excellent
Heat Resistance	-40° to +140°C‡
V 🗆 🖉 🕲 🕉 🗶	‡Not for use in heated carts.

Only available from Cambro

Non-stock item 240 pieces.

No broken carton.

European Logistics (CEL), Germany.

Minimum quantity order from CEL:

# POLYESTER VERSA TRAYS PLUS

### **SPECIFICATIONS**

Material	SMC – high performance fiberglass reinforced polyester
Surface Characteristic	Smooth
Performance	Excellent
Stacking Lugs	Yes
Dishwasher Safe	Yes — Extensive
Chemical Resistance	Excellent
Drying Test	Excellent
Shock Resistance	Excellent
Break Resistance	Excellent
Scratch Resistance	Excellent
Stain Resistance	Excellent
Heat Resistance	-40° to +140°C‡
	‡Not for use in heated carts.



#### **RECOMMENDED USE**

ŀ	ligh	Traffic	/	Frequent	Use
---	------	---------	---	----------	-----

- Hospitals
- Schools
- Universities
- Canteens / Cafeterias / Self-Serve – Military

# 240 pieces. No broken carton.

#### **STOCK PRODUCTS & COLORS AVAILABLE IN OUR EUROPEAN** WAREHOUSE

Only available from Cambro

European Logistics (CEL), Germany.

Minimum quantity order from CEL:

Stock item one case, Non-stock item

VT3646C, GP1070, GP4002, GP4004, VT1418: (S60)



RECOMMENDED USE

Hospitals

High Traffic / Frequent Use



Light Grey CODE Versa Travs – High Profile Shane

Terrazzo

versa rrays – nigir rrunne snape	
VTE1418	35,5 x 45,7 cm
VTE3343	33 x 43
Versa Trays – Low Profile Shape	
VTE3253	32,5 x 53
VTE3753	37 x 53
Versa Century™– Low Profile Design Shape	
VTE3646C	35,5 x 45,7
Versa Trays – Flat Edge Shape	
GPE0540	34,4 x 46
GPE3980	37 x 53
GPE4002*	32,5 x 53
GPE4004**	32,5 x 53

Long Lasting

S60

SIZE



Black CODE SIZE Versa Trays - High Profile Shape VT1418 35,5 x 45,7 cm n VT3343 33 x 43 Versa Trays - Low Profile Shape VT2632 32,5 x 26,5 VT3253 32,5 x 53 VT3753 37 x 53 Versa Century<sup>™</sup>- Low Profile Design Shape VT3646C 35,5 x 45,7 Versa Trays - Flat Edge Shape GP1070 32.5 x 26.5 GP3980 37 x 53 GP4002\* 32,5 x 53 GP4004\*\* 32,5 x 53 Case Pack: 12 \*Designed with reinforced corners for automatic off-stacking onto

Case Pack: 12 \*Designed with reinforced corners for automatic off-stacking onto conveyor belt dishwashers. \*\*Textured top surface to reduce sliding of dishes.

conveyor belt dishwashers. \*\*Textured top surface to reduce sliding of dishes.

# POLYESTER VERSA TRAYS WITH SMOOTH SURFACE

### **SPECIFICATIONS**

Material	SMC – High Performance Fiberglass Reinforced Polyester
Surface Characteristic	Smooth
Performance	Excellent
Stacking Lugs	Yes
Dishwasher Safe	Yes – Extensive
Chemical Resistance	Excellent
Drying Test	Excellent
Shock Resistance	Excellent
Break Resistance	Excellent
Scratch Resistance	Excellent
Stain Resistance	Excellent
Heat Resistance*	-40° to +140°C ‡
♥ □ Ø 8 ×	‡Not for use in heated carts. Personalization, see page 208.

Personalization, see page 208. \*Personalization Heat Resistance: 90°C.

### **RECOMMENDED USE**

### High Traffic / Frequent Use – Hospitals Schools Universities


- Canteens / Cafeterias / Self-Serve – Military

#### **STOCK PRODUCTS & COLORS AVAILABLE IN OUR EUROPEAN** WAREHOUSE

VT1418, VT2632: (A72), (A83) VT3253: (A72), (A83), (A86) VT3343, VT3646C: (A72)

Minimum quantity order from CEL: Stock item one case, Non-stock item 120 pieces. No broken carton.

Versa Trays - High Profile Shape



Low Profile Shape



Low Profile **Design Shape**  Flat Edge Shape

Only available from Cambro European Logistics (CEL), Germany.

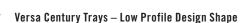
CODE	SIZE	CASE Pack
Versa Trays – High Profile Sł	iape	
VT1216	30,5 x 41,5 cm	12
VT1418	35,5 x 45,7	12
VT1418TR – Trapezoid	35,5 x 45,7	12
VT1520	38 x 51,5	12
VT1520TR – Trapezoid	38 x 51,5	12
VT3343	33 x 43	12

PRORATED

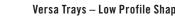
	VT.	1418
	300	

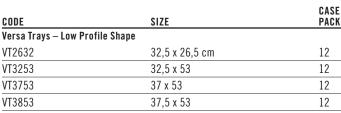
#### Versa Trays - Low Profile Shape











CODE	SIZE	CASE Pack
Versa Century™ Trays -		
VT3646C	35,5 x 45,7 cm	12
VT3343C	33 x 43	12



Innovative low profile and low corner design increases space utilization of tray surface and customer comfort while eating.

### POLYESTER VERSA TRAYS WITH SMOOTH SURFACE

CODE	SIZE	CASE Pack
Versa Trays – Flat Edge	e Shape	
GP0540*	46 x 34,4 cm	12
GP1070*	32,5 x 26,5	12
GP1080*	37 x 26,5	12
GP3074	45 x 32	12
GP3788	39 x 51	12
GP3980*	53 x 37	12
GP4002*	53 x 32,5	12
GP4004**	53 x 32,5	12
GP4701	42,5 x 32,5	12
GP4709	46 x 32,5	12
GP4856*	34,5 x 23	12

\*Designed with reinforced corners for automatic

off-stacking onto conveyor belt dishwashers.

\*\*Textured top surface to reduce sliding of dishes. Not available in (A72).

#### STOCK PRODUCTS & COLORS AVAILABLE IN OUR EUROPEAN WAREHOUSE

GP0540: (A22), (A83), GP1070, GP4709: (A27), GP3980, GP4210: (A86) GP4002: (A27), (A72), (A83), GP4701: (A33)

#### Minimum quantity order from CEL:

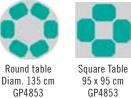
Stock item one case, Non-stock item 120 pieces. No broken carton.

CODE	SIZE	CASE Pack
Versa Trays – Café Trays		
GP55653	40 x 27 cm	12
GP55702	26 x 20	12
GP55703	29 x 21	12

#### Only available from Cambro European Logistics (CEL), Germany.

CODE	SIZE	CASE Pack
Versa Trays – Space Saver	Trays	
GP4210 – Trapezoid	48 x 34 cm	12
GP4410 – Trapezoid	32,5 x 42,5	12
GP4853	42,4 x 32,5	12





Versa Trays – Flat Edge Shape



GP55653

GP55703

**Tray Colors:** 







Sahara



Magic Yellow



A27

Light Grey

A33 Pearl White



Speckled Blue



Charcoal\*



Granite



Polyester Versa Trays VT/GP are not recommended for use in heated meal delivery carts. Please contact Cambro Customer Service or Presswerk Köngen GmbH, with any questions related to proper usage or any special application. Cambro will provide you with clear instructions on correct usage of our trays to ensure you get the maximum life out of our products.

\*Colors Pebbled Grey A19 and Charcoal A72 will show scratches if not handled properly.

### Versa Trays – Space Saver Trays

GP55702

Versa Trays – Café Trays



# POLYESTER VERSA LITE TRAYS WITH SMOOTH SURFACE

### **SPECIFICATIONS**

Material	SMC – standard performance fiberglass reinforced polyester	
Surface Characteristic	Smooth	
Performance	Excellent	
Stacking Lugs	Yes	
Dishwasher Safe	Yes – Normal	
Chemical Resistance	Good	
Drying Test	Excellent	
Shock Resistance	Good	
Break Resistance	Good	
Scratch Resistance	Good	
Stain Resistance	Good	
Heat Resistance*	-40° to +130°C‡	
V 🗆 🖉 🕄 💥	‡Not for use in heated carts. Personalization, see page 208.	

Personalization, see page 208. \*Personalization Heat Resistance: 90°C.

### **RECOMMENDED USE**

Moderate Traffic / Economic Priority

- Schools
- Universities

- Canteens / Cafeterias / Self-Serve - Military

- Hotel Room Service

#### Only available from Cambro European Logistics (CEL), Germany.

#### **STOCK PRODUCTS & COLORS AVAILABLE IN OUR EUROPEAN** WAREHOUSE

GL0540: (A22), GL1070: (A27), GL3980: (A20) GL4002: (A20), (A83), (A86)

Versa Lite Trays - Flat Edge Shape

Minimum quantity order from CEL: Stock item one case, Non-stock item 120 pieces. No broken carton.



Low Profile Shape



Flat Edge Shape

Low Profile

Design Shape



Low Profile Flat Edge Shape

CODE	SIZE
Versa Lite Trays – Flat Edge Shape	
GL0540†	46 x 34,4 cm
GL1070†	32,5 x 26,5
GL1080†	37 x 26,5
GL3074	45 x 32
GL3980†	53 x 37
GL4002†	53 x 32,5
GL4060	40 x 60
GL4701	42,5 x 32,5
Case Pack: 12 *Designed with reinforced corners for au	tt:.

†Designed with reinforced corners for automatic off-stacking onto conveyor belt dishwashers.

PRORATED



Versa Lite Trays – Space Saver Trays

CODE SIZE Versa Lite Trays – Space Saver Trays GL4210 - Trapezoid Case Pack: 12

48 x 34 cm



Hexagonal table Lateral side: 70 cm GL4210





# **POLYESTER VERSA LITE TRAYS WITH SMOOTH SURFACE**

CODE	SIZE
Versa Lite Trays – High Profile Shape	
VL1014	27 x 35 cm
VL1216	30,5 x 41,5
VL3343	33 x 43
VL1418	35,5 x 45,7
VL1418TR — Trapezoid	35,5 x 46
VL1520	38 x 51,5
VL1520TR — Trapezoid	38 x 51,5
Case Pack: 12	

Versa Lite Trays - High Profile Shape



#### Versa Lite Trays - Low Profile Flat Edge Shape



Only available from Cambro European

#### **STOCK PRODUCTS & COLORS AVAILABLE IN OUR EUROPEAN** WAREHOUSE

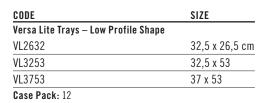
Logistics (CEL), Germany.

VL1418: (A20), (A21), (A22), (A27), (A86) VL3253: (A20), (A86), VL3343: (A20), (A21) VL3343C: (A20), VL3646C: (A27) VL1014: (A20), (A27)

Minimum quantity order from CEL: Stock item one case, Non-stock item 120 pieces. No broken carton.

CODE	SIZE		
Versa Lite Trays – Low Profile Flat Edge Shape			
GL220P	32,5 x 53 cm		
GL210P	37 x 53		
Case Pack: 12			

#### Versa Lite Trays - Low Profile Shape



CODE	SIZE	
Versa Lite Century™ Trays – Low Profile Design Shape		
VL3646C	35,5 x 45,7 cm	
VL3343C	33 x 43	
Case Pack: 12		



corner design increases space utilization of tray surface and customer comfort while eating.







#### Versa Lite Century Trays - Low Profile Design Shape



#### **Tray Colors:**



#### Speckled Smoke



# A22 Sahara









A86

Terrazzo

### **POLYESTER VERSA LITE TRAYS WITH NON-SLIP RUBBER SURFACE SPECIFICATIONS**

#### Material

Material	SMC – standard performance fiberglass reinforced polyester + non-slip rubber
Surface Characteristic	Non-Slip Rubber
Performance	Excellent
Stacking Lugs	Yes
Dishwasher Safe	Yes — Normal
Chemical Resistance	Good
Drying Test	Excellent
Shock Resistance	Good
Break Resistance	Good
Scratch Resistance	Good
Stain Resistance	Good
Heat Resistance	-40° to +100°C‡

#### **RECOMMENDED USE**

#### Moderate Traffic / Economic Priority

- Banquet Service
- Restaurant / Cafes
- Bars / Clubs / Pubs
- Catering
- Brasseries

#### Only available from Cambro European Logistics (CEL), Germany and Cambro Özay Bulgaria.

Minimum quantity order from CEL: Stock item one case, Non-stock item 120 pieces. No broken carton.



High Profile Shape

Flat Edge Shape

#### **STOCK PRODUCTS & COLORS AVAILABLE IN OUR EUROPEAN** WAREHOUSE

GL4002RNS: (A83)



12

12 12





\*Designed with reinforced corners for automatic off-stacking onto conveyor belt dishwashers.

21 x 29

ø 32

ø 36

Versa Lite Tray – Cafe Trays

VL2129RNS

VL3200RNS

**VL3600RNS** 

‡Not for use in heated carts.



# DÉCOR SERIES CAMTRAYS®

- Woodgrain textured surface creates the look feel of real wood.
- Durability of the classic Camtray.
- Ideal for upscale employee feeding, restaurant, cafeteria, schools, food courts and hospitals.
- Personalize a portion or an entire tray surface with a full color logo or design.
- Commercial dish washer safe.



Personalization with a minimum order of 144 trays.





Charcoal Grey (815)

DIMENSIONS	CASE PACK
30,5 x 41,5 cm	12
35,5 x 45,7	12
38 x 51	12
	30,5 x 41,5 cm 35,5 x 45,7

# DÉCOR SERIES EPICTREAD<sup>™</sup> CAMTRAYS

- The Décor Series design and texture with our clear EpicTread non-slip surface.
- Perfect for busy cafeterias to reduce food and dish spills.
- An excellent solution for hospital foodservice to provide a beautiful patient tray presentation without a paper tray mat.
- Personalize a portion or an entire tray surface with a full color logo or design.
- Commercial dish washer safe.

**Colors:** Charcoal Grey (815), Light Olive (820), Dark Oak (825), Light Oak (830). Personalization with a minimum order of 144 trays.





CODE	DIMENSIONS	PACK
1216DCET	30,5 x 41,5 cm	12
1418DCET	35,5 x 45,7	12
1520DCET	38 x 51	12

Light Olive (820)

Dark Oak (825)

Light Oak (830)

# CAMTRAYS® FIBERGLASS TRAYS WITH SMOOTH SURFACE

### SPECIFICATIONS

Material	Fiberglass layers + polyester resin
Surface Characteristic	Smooth
Performance	Excellent
Stacking Lugs	Yes
Dishwasher Safe	Yes — Extensive
Chemical Resistance	Good
Drying Test	Excellent
Shock Resistance	Excellent
Break Resistance	Excellent
Scratch Resistance	Excellent
Stain Resistance	Excellent
Heat Resistance	-10° to +100°C‡

†Available in Group I colors and patterns and Group III patterns.

Available in Group I colors and patterns

\*Special order item not carried in stock -

.....

. . . . . . .

PRORATED

except Doily.

•••••

(NSE)

X

non-returnable.

‡Not for use in heated carts. Personalization, see page 208.

#### **RECOMMENDED USE**

#### High Traffic / Frequent Use

- Hospitals
- Schools
- Universities
- Canteens / Cafeterias / Self-Serve
- Military
- Hotel Room Service

#### STOCK PRODUCTS & COLORS AVAILABLE IN OUR EUROPEAN WAREHOUSE

1216: (204)

High Profile Shape Low Profile Shape



CODE		SIZE	CASE Pack
Rectangula	ır – High Profile Shape		
810†		20,5 x 25 cm	12
915†		22 x 38	12
926*†		22,5 x 65 x 2,5	12
1014†	Made in USA/China	27 x 35	12
1015*		26 x 38	24
1116*		27,5 x 40,5	24
1216†	Made in USA/China	30,5 x 41,5	12
1313†		33 x 33	12
1318*†		32 x 45 x 3	12
1418†	Made in USA/China	35,5 x 45,7	12
1520†	Made in USA/China	38 x 51,5	12
1622†		40,5 x 56	12
16225*†		42 x 57	12
1826†		45,5 x 65,5	6
Rectangula	ır – Low Profile Shape		
46†		11 x 15	12
57*†		12,5 x 18	12
2025*†		53 x 65	6
3253	Made in USA/China	32 x 53	12



# CAMTRAYS® FIBERGLASS TRAYS WITH SMOOTH SURFACE

CODE	SIZE	CASE Pack		
Metric Rectangu	ılar – High Profile Shape			
3242	31,9 x 41,9 cm	12		
3853*	37,5 x 53	12		
Metric Rectangu	Metric Rectangular – Low Profile Shape			
2632*	26,5 x 32,5	12		
3046*	30 x 46	12		
3343	33 x 43	12		
3753*	37 x 53	12		
Camtray with Handles				
1418H*�	35,5 x 45,7	12		
1520H*�	38 x 51,5	12		

#### **Metric Rectangular**



**Camtray with Handles** 



Available in Group I colors only. . . . **. .** . . . . . . . 1418H and 1520H available in Group I colors only and covered by 2 Year prorated warranty against manufacturer's defects. ..... NSF listed for non-direct food contact only. ] 🖉 🚉 5 \* (NSF.) PRORATED X

. . . . . . . . . . . . . . . . . .

\*Special order item not carried in

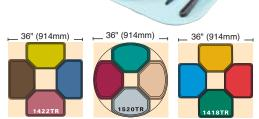
Personalization, see page 208. 1418H and 1520H available in four color printing process only. Please refer to Fiberglass Tray Personalization section for details.

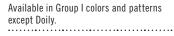
#### **STOCK PRODUCTS & COLORS** AVAILABLE IN OUR EUROPEAN WAREHOUSE

3242: (110)



CODE	DIA / SIZE	CASE Pack	
Trapezoid – High Profi		TAUK	
1418TR*†	35,5 x 45,7 cm	12	
1422TR*†	35,5 x 56	12	
Trapezoid – Low Profil	e Shape		
1520TR*†	37 x 49,5	12	
Oval – Low Profile Sha	pe		
2500*	49 x 61	6	
2700*	56 x 68,5	6	
Round – High Profile S	hape		
900*	ø 23	12	
1000*	ø 25,5	12	
1100	ø 28	12	
1200*	ø 30,5	12	
1300*	ø 33	12	
1400	ø 35,5	12	
1600	ø 40,5	12	
Round – Low Profile Shape			
1550*	ø 40,5	12	
1950*	ø 49,5	12	






†Available in Group I colors and patterns

and Group III patterns.

\*Special order item not carried in stock non-returnable.





# **CAMTRAY® GROUP I COLORS**

Colors listed alphabetically. See numerical reference on following page.



Teal

Tuscan Gold

White

# **CAMTRAY® GROUP I PATTERNS**

#### Galaxy



(526 Gold), (531 Silver)



Antique Parchment 🕡

Trays are non-returnable.



270 Black & Gold



Tan

214 NR







### **CAMTRAY GROUP III** - wood



### **CAMTRAY GROUP I COLORS** – NUMERICAL REFERENCE BY COLOR CODE

Antique Parchment (101), Desert Tan (104), Horizon Blue (105), Light Peach (106), Pearl Gray (107), Black (110), Lime-ade (113), Brazil Brown (116), Dark Peach (117), Sherwood Green (119), Amazon Blue (123), White (148),

Tuscan Gold (171), Sky Blue (177), Taupe (199), Citrus Orange (220), Ever Red (221) Orange Pizazz (222), Slate Blue (401), Blush (409), Raspberry Cream (410), Teal (414), Olive Green (428), Key Lime (429), Real Rust (501),

Mustard (504), Cherry Red (505), Suede Brown (508), Signal Red (510), Bayleaf Brown (513), Earthen Gold (514), Robin Egg Blue (518), Cambro Red (521), Burgundy Wine (522),

Lemon Chiffon (536), Cameo Yellow (537), Cottage White (538), Grape (551).

Due to the catalog printing process, the colors & patterns shown may not be exact. Contact Cambro or a Cambro representative for a color chip.

# **EPICTREAD<sup>™</sup> TRAYS**

PRORATED



### **SPECIFICATIONS**

Material	Fiberglass Layers + Non-Slip, Water Repellent Surface
Surface Characteristic	Non-Slip Surface
Performance	Good
Stacking Lugs	Yes
Dishwasher Safe	Yes – Normal
Chemical Resistance	Good
Drying Test	Good
Shock Resistance	Good
Break Resistance	Good
Scratch Resistance	Good
Stain Resistance	Good
Heat Resistance	-10° to +90°C‡
	‡Not for use in heated carts. Made in China

### **RECOMMENDED USE**

Mild Use / Emphasis on style with limited washing	
– Banquet Service	
– Restaurants / Cafes	
– Bars / Clubs / Pubs	
– Catering	
– Brasseries	



Black (110)

Dark Brown (167)

Dark Green (206)

Dark Burgundy Wine (207)

Spanish Blue (503)

Cambro Red (521)

CODE	DIA / SIZE	CASE Pack
Rectangular		
1014ET	27 x 35 cm	12
1216ET	30,5 x 41,5	12
1418ET	35,5 x 45,5	12
1520ET	38 x 51,5	12
Round		
1400ET	ø 39	12
1600ET	ø 43,7	12

1520ET

# **DIETARY TRAYS**

# **CAMLITE® TRAYS**

### **SPECIFICATIONS**

Fiberglass layers + polyester resin	
Smooth	
Excellent	
Yes	
Yes — Extensive	
Good	
Excellent	
Excellent	
Good	
Good	
Excellent	
-10° to +100°C‡	

### **SPECIFICATIONS**

Material	Fiberglass layers + polyester resin
Surface Characteristic	Smooth
Performance	Excellent
Stacking Lugs	Yes
Dishwasher Safe	Yes — Extensive
Chemical Resistance	Good
Drying Test	Excellent
Shock Resistance	Excellent
Break Resistance	Good
Scratch Resistance	Good
Stain Resistance	Excellent
Heat Resistance	-10° to +100°C‡
Heat Resistance	

‡Not for use in heated carts.

 $\ddagger Not for use in heated carts.$ 



CODE	SIZE	PACK
Dietary Trays – Low P	rofile Shape	
1216D*	30,5 x 41,5 cm	12
1219D*	30,5 x 48,3	12
1220D*	30,5 x 51	12
1222D*	30,5 x 56	12
1418D*	35,5 x 45,7	12
1520D*	38 x 51,3	12

SIZE	CASE Pack
s – High Profile Shape	
27 x 35 cm	12
30,5 x 41,5	12
35,5 x 45,7	12
38 x 51,5	12
45,5 x 65,5	12
s – Low Profile Shape	
32,5 x 53	12
	s – High Profile Shape 27 x 35 cm 30,5 x 41,5 35,5 x 45,7 38 x 51,5 45,5 x 65,5 s – Low Profile Shape

# **CAMWEAR® TRAYS**

### **SPECIFICATIONS**

Material	Camwear
Surface Characteristic	Textured
Performance	Excellent
Stacking Lugs	Yes
Dishwasher Safe	Yes — Extensive
Chemical Resistance	Good
Drying Test	Excellent
Shock Resistance	Excellent
Break Resistance	Excellent
Scratch Resistance	Very Good
Stain Resistance	Very Good
Heat Resistance	-40° to +99°C‡
(NSE) 💞 🛄 🖪 🚉 💥	‡Not for use in heated carts.



Material	Camwear
Surface Characteristic	Non-Slip
Performance	Excellent
Stacking Lugs	Yes
Dishwasher Safe	Yes — Extensive
Chemical Resistance	Good
Drying Test	Excellent
Shock Resistance	Excellent
Break Resistance	Excellent
Scratch Resistance	Good
Stain Resistance	Good
Heat Resistance	-40° to +82°C‡
	+Nat far use in bastad sorts



‡Not for use in heated carts.

Dark Cranberry (488).

contact only.

NSF listed for non-direct food

Colors: Black (110), Smoked Metal (485),

#### **RECOMMENDED USE**

Moderate Traffic / Economic Priority

PRORATED

- Schools
- Universities
- Canteens / Cafeterias / Self- Serve
- Military
- Quick Serve Restaurants
- Food Courts / Snack Shops

1418CW, 1520CW, 1418TRCW Colors: Blue (168), Beige (133). . . . . . . . . . . . .

1520CWH Colors: Black (110), Smoked Metal (485), Dark Cranberry (488). NSF listed for non-direct food contact only.

### **RECOMMENDED USE**

#### Moderate Traffic / Economic Priority

- Schools / Universities

- Canteens / Cafeterias / Self-Serve - Military
- Quick Serve Restaurants
- Food Courts / Snack Shops
- Restaurants / Cafes
- Brasseries
- Hotels / Room Service
- Hospitals



CASE

PACK

12

12

12

12

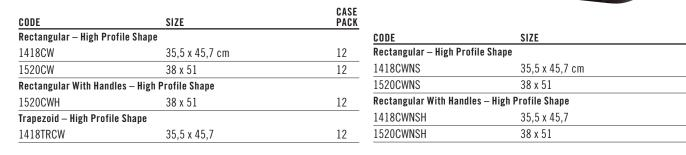
Dark Cranberry (488)

Black

(110)

Smoked Metal (485)







# ‡Not for use in heated carts.



# **CAMTREAD® FIBERGLASS TRAYS WITH NON-SLIP RUBBER SURFACE**



SPECIFICATIONS		RECOMME	
		High Traffic	/ Frequent Use
Material	Fiberglass layers	+ polyester resili +	
	edge-to-edge	irface molded from – Banquet S ————————————————————————————————————	
Surface Characteristic	Non–Slip Rubber		
Performance	Excellent	— Bars / Clu	High Profile Shape Low Profile
Stacking Lugs	Yes	- Catering	
Dishwasher Safe	Yes – Extensive	– Brasseries	
Chemical Resistance	Good		UCTS & COLORS
Drying Test	Excellent		I OUR EUROPEAN
Shock Resistance	Excellent	WAREHOUSE	
Break Resistance	Good	1014CT, 1100CT, 2500CT, 2900CT,	1216CT, 1800CT, 1826CT,
Scratch Resistance	Excellent		<b>1600CT, 2700CT:</b> (110), (138) Low Profile
Stain Resistance	Good		Oval
Heat Resistance	-10° to +100°C‡		
Orders for non-standard Car Tray colors will be handled b quotation only.	y special	ed carts.	
*Special order item not carri – non-returnable.	ed in stock		
Not for use in heated carts.		A CONTRACT OF A	
Personalization see page 20 and detail. NSE V I I V I V P	O tor size       Image: Solution of the size <th>1216CT</th> <th>1950CT 1014CT</th>	1216CT	1950CT 1014CT
		1100CT	2700CT Tray Colo
		CASE	Black Satin
CODE Dound - Wish Drofile Chon	DIA / SIZE	PACK	
Round – High Profile Shap		10	138
900CT*	ø 23 cm	12	Tavern Tan
1100CT	ø 28	12	
		10	
1400CT	ø 35,5	12	
1400CT 1600CT	ø 40,5	12	522
1400CT 1600CT 1800CT	ø 40,5 ø 45		522 Burgundy W
1400CT 1600CT 1800CT <b>Round – Low Profile Shape</b>	ø 40,5 ø 45	<u>12</u> 6	
1400CT 1600CT 1800CT <b>Round – Low Profile Shape</b> 1550CT*	ø 40,5 ø 45 ø 40,5	$ \begin{array}{c} 12\\ 6\\ 12 \end{array} $	
1400CT 1600CT 1800CT <b>Round – Low Profile Shape</b> 1550CT* 1950CT*	ø 40,5 ø 45	<u>12</u> 6	
1400CT 1600CT 1800CT <b>Round – Low Profile Shape</b>	ø 40,5 ø 45 ø 40,5	$ \begin{array}{c} 12\\ 6\\ 12 \end{array} $	

2700CT 56 x 68,5 6 2900CT 73,5 x 60 6 Rectangular – High Profile Shape 1014CT\* 27 x 35 12 1216CT 30,5 x 41,5 12 1418CT 35,5 x 45,7 12 1520CT\* 38 x 51,5 12 1622CT\* 40,5 x 56 12 1826CT 45 x 65 6 Rectangular - Low Profile Shape 3253CT 32,5 x 53 12



# **TREADLITE<sup>™</sup> TRAYS**



**Tray Colors:** 

110 Black Satin

138 Tavern Tan

Burgundy Wine

# **POLYTREAD® TRAYS**



### **SPECIFICATIONS**

(NSF.)

Material	Fiberglass layers + polyester resin + Non-slip rubber surface
Surface Characteristic	Non-Slip rubber surface
Performance	Good
Stacking Lugs	Yes
Dishwasher Safe	Yes — Extensive
Chemical Resistance	Good
Drying Test	Good
Shock Resistance	Good
Break Resistance	Good
Scratch Resistance	Good
Stain Resistance	Good
Heat Resistance	-10° to +80°C‡
	‡Not for use in heated carts.

X

PRORATED

Moderate Traffic / Economic Priority

**RECOMMENDED USE** 

- Restaurants / Cafes

- Bars / Clubs / Pubs

- Brasseries

**SPECIFICATIONS** 

Material	Polypropylene + Non-Slip rubber surface
Surface Characteristic	Non-Slip rubber surface
Performance	Good
Stacking Lugs	Yes
Dishwasher Safe	Yes – Minimal
Chemical Resistance	Good
Drying Test	Good
Shock Resistance	Good
Break Resistance	Good
Scratch Resistance	Good
Stain Resistance	Good
Heat Resistance	-10° to +80°C‡



‡Not for use in heated carts.

### **RECOMMENDED USE**

- Brasseries

PT1014

PT1216

PT1418

- Restaurants / Cafes
- Bars / Clubs / Pubs





CODE	DIA	CASE Pack
Round – High Profile Shape		
1400TL	ø 35,5 cm	12
1600TL	ø 40,5	12

		PT1014	T1216
	PT1418	PT1100 PT1400	Tray Colors: 110 Black 167 Brown
	CODE	DIA / SIZE	CASE Pack
	Round – High Profile Shape		
	PT1100	ø 28 cm	12
	PT1400	ø 35,5	12
ASE	PT1600	ø 40,5	12
ACK	Rectangular – High Profile St	nape	

27 x 34,5

30 x 41,5

36 x 46

24

24

12

### BEECHWOOD TRAYS WITH SMOOTH SURFACE SPECIFICATIONS

Material	Veneer Beechwood
Surface Characteristic	Smooth
Performance	Good
Stacking Lugs	No
Dishwasher Safe	Yes – Normal
Chemical Resistance	Good
Drying Test	Good
Shock Resistance	Good
Break Resistance	Good
Scratch Resistance	Good
Stain Resistance	Good
Heat Resistance	-10° to +100°C‡
	+Not for use in boated carts



‡Not for use in heated carts.

### RECOMMENDED USE

Mild Use / Emphasis on style with limited washing

- Banquet Service
- Restaurants / Cafes
- Catering



## BEECHWOOD TRAYS WITH NON-SLIP SURFACE SPECIFICATIONS

Material	Veneer Beechwood
Surface Characteristic	Non-Slip Surface
Performance	Good
Stacking Lugs	No
Dishwasher Safe	Yes – Minimal
Chemical Resistance	Good
Drying Test	Good
Shock Resistance	Good
Break Resistance	Good
Scratch Resistance	Good
Stain Resistance	Good
Heat Resistance	-10° to +100°C‡

‡Not for use in heated carts.

### RECOMMENDED USE

Mild Use / Emphasis on style with limited washing

- Banquet Service
- Restaurants / Cafes
- Bars / Clubs / Pubs
- Catering
- Brasseries

Only available from Cambro European Logistics (CEL), Germany.

#### STOCK PRODUCTS & COLORS AVAILABLE IN OUR EUROPEAN WAREHOUSE PH556056: (000)

Minimum quantity order from CEL: Stock item one case, Non-stock item 120 pieces. No broken carton.



Tray Color:

# 000 Beechwood

CASE Pack CODE DIA / SIZE Rectangular - 60 Series PH556010 45 x 32 cm 12 12 PH556020 58 x 38 PH556030 63 x 40 12 PH556040 70 x 45 12 PH556050 75 x 48 12 Rectangular - 65 Series PH556510 27 x 20 12 PH556520 33 x 23 12 Oval PH557010 23 x 16 24 PH557020 26 x 20 24 PH557030 29 x 21 24 PH557040 33 x 24 24 **Round Beer Tray** PH558510 ø 32 12 PH558520 ø 36 12 PH558530 ø 42 12

CODE	DIA / SIZE	CASE Pack
Rectangular – 60 Series		
PH556016	45 x 32 cm	12
PH556026	58 x 38	12
PH556036	63 x 40	12
PH556046	70 x 45	12
PH556056	75 x 48	12
Rectangular – 65 Series		
PH556516	27 x 20	12
PH556526	33 x 23	12
Oval		
PH557016	23 x 16	24
PH557026	26 x 20	24
PH557036	29 x 21	24
PH557046	33 x 24	24
Round Beer Tray		
PH558516	ø 32	12
PH558526	ø 36	12
PH558536	ø 42	12









### MAHOGANY WOOD TRAYS WITH **NON-SLIP SURFACE SPECIFICATIONS**

Material	Mahogany Veneer
Surface Characteristic	Non-Slip Surface
Performance	Good
Stacking Lugs	No
Dishwasher Safe	Yes – Minimal
Chemical Resistance	Good
Drying Test	Good
Shock Resistance	Good
Break Resistance	Good
Scratch Resistance	Good
Stain Resistance	Good
Heat Resistance	-10° to +100°C‡
NSF. 💜 🗀 🐹	‡Not for use in heated carts.

## **CORFU** – LAMINATED TRAYS WITH **NON-SLIP RUBBER SURFACE SPECIFICATIONS**

Material	Laminate + non-slip rubber surface
Surface Characteristic	Non-Slip rubber surface
Performance	Excellent
Stacking Lugs	No
Dishwasher Safe	Yes — Minimal
Chemical Resistance	Excellent
Drying Test	Good
Shock Resistance	Good
Break Resistance	Good
Scratch Resistance	Good
Stain Resistance	Good
Heat Resistance	-10° to +100°C‡
	What for was in basetad south

(NSE) 🗳 🛄 🧬 (3) 🔉 PRORATED

### **RECOMMENDED USE**

Normal Use / Emphasis on style with limited washing

- Canteens / Cafeterias /

- Self-Serve
- Banquet Service
- Restaurants / Cafes
- Bars / Clubs / Pubs
- Catering

Only available from Cambro European Logistics (CEL), Germany and Cambro Özay Bulgaria.

‡Not for use in heated carts. Note: All laminated trays must be dried before stacking.

Personalization, see page 209.

Minimum quantity order from CEL: Stock item one case, Non-stock item 120 pieces. No broken carton.

#### **STOCK PRODUCTS & COLORS** AVAILABLE IN OUR EUROPEAN WAREHOUSE

CO3800, CO4300, CO3646: (D01)



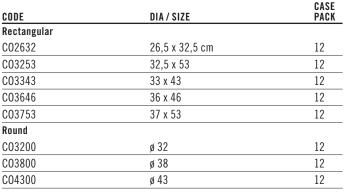


Black on Grey



CODE	DIA / SIZE	CASE Pack
Rectangular		
MW3245	32 x 45 cm	12
MW3858	37,5 x 57,5	12
MW3646	36 x 46	12
Oval		
MW2129	21 x 29	12
Round Beer Tray		
MW3200	ø 32	12
MW3600	ø 36	12
MW4200	ø 42	12

(W02)



## Brasseries Only available from Cambro European Logistics (CEL), Germany and Cambro

RECOMMENDED USE

limited washing

- Catering

Özay Bulgaria.

Banquet Service

- Restaurants / Cafes

- Bars / Clubs / Pubs

Mild Use / Emphasis on style with





## **CAPRI** – LAMINATED TRAYS WITH SMOOTH SURFACE

### SPECIFICATIONS

Material	Laminate
Surface Characteristic	Smooth
Performance	Good
Stacking Lugs	No
Dishwasher Safe	Yes – Minimal
Chemical Resistance	Excellent
Drying Test	Good
Shock Resistance	Good
Break Resistance	Good
Scratch Resistance	Good
Stain Resistance	Excellent
Heat Resistance	-10° to +100°C‡
	‡Not for use in heated carts.

Note: All laminated trays must be dried

Personalization, see page 209.

before stacking.

#### **RECOMMENDED USE**

#### Moderate Traffic / Economic Priority

Canteens / Cafeterias / Self-Serve
Hotel Room Service
Restaurants / Cafes
Bars / Clubs / Pubs
Catering
Brasseries

Minimum quantity order from CEL: Stock item one case, Non-stock item 120 pieces. No broken carton. Only available from Cambro European Logistics (CEL), Germany and Cambro Özay Bulgaria.

#### STOCK PRODUCTS & COLORS AVAILABLE IN OUR EUROPEAN WAREHOUSE

CA3646: (E73), (E76), (E78), (E82) CA3343: (E73), (E75), (E76), (E82) CA3253: (E76), (E82) CA3753: (E76)







Capri – Round



CODE	DIMENSIONS	CASE Pack
Rectangular		
CA2028	20 x 28 cm	24
CA2632	26,5 x 32,5	24
CA2738	27 x 38	24
CA2836	28 x 36	24
CA3244	32 x 44	24
CA3253	32,5 x 53	24
CA3343	33 x 43	24
CA3446	34 x 46	24
CA3646	36 x 46	24
CA3748	37 x 48	24
CA3753	37 x 53	24
CA3952	39 x 52	24
CA4361	43 x 61	12
Round		
CA1300	ø 13	24
CA3200	ø 32	24
CA3800	ø 38	24
CA4300	ø 43	24
Trapezoid		
CA3247TR	32 x 47	24
Oval		
CA1623	16 x 23	24
CA2026	20 x 26,5	24
CA2129	21 x 29	24
Rectangular with Handle	es	
CA4064H*	40 x 64	12

\*Only available in Walnut (E76), Venge (E84) and Brushed Steel (E85).

## **CAPRI** – LAMINATED TRAYS WITH SMOOTH SURFACE



## **MYKONOS** – LAMINATED TRAYS WITH NON-SLIP SURFACE



### SPECIFICATIONS

Material	Laminate + Non-Slip Surface
Surface Characteristics	Non-Slip Surface
Performance	Good
Stacking Lugs	No
Dishwasher Safe	Yes – Minimal
Chemical Resistance	Good
Drying Test	Good
Shock Resistance	Good
Break Resistance	Good
Scratch Resistance	Good
Stain Resistance	Good*
Heat Resistance	-10° to +100°C‡

### **RECOMMENDED USE**

Moderate Use / Emphasis on Style with Limited Washing

Banquet Services

Restaurants / Cafes
Bars / Clubs / Pubs

Catering

Minimum quantity order from CEL: Stock item one case, Non-stock item 120 pieces. No broken carton.

#### STOCK PRODUCTS & COLORS AVAILABLE IN OUR EUROPEAN WAREHOUSE

Only available from Cambro European Logistics (CEL), Germany and Cambro Özay Bulgaria.



‡Not for use in heated carts.
Note: All laminated trays must be dried before stacking.
\*Limited stain resistance for Birch (E75).



CODE	DIA / SIZE	CASE Pack
Rectangular		
MY2632	26,5 x 32,5 cm	24
MY2738	27 x 38	24
MY3244	32 x 44	24
MY3253	32,5 x 53	24
MY3343	33 x 43	24
MY3446	34 x 46	24
MY3646	36 x 46	24
MY3753	37 x 53	24
MY3952	39 x 52	24
MY4361	43 x 61	12
Oval		
MY2026	20 x 26,5	24
MY2129	21 x 29	24
Round		
MY3200	ø 32	24
MY3800	ø 38	24
MY4300	ø 43	24
	r · -	



## **MADEIRA** – LAMINATED TRAYS WITH TEXTURED WOOD SURFACE

Note: All laminated trays must be dried

before stacking.

### **SPECIFICATIONS**

Personalization,

see page 209.

Material	Laminate
Surface Characteristics	Textured – Top and Bottom
Performance	Good
Stacking Lugs	No
Dishwasher Safe	Yes – Minimal
Chemical Resistance	Excellent
Drying Test	Good
Shock Resistance	Good
Break Resistance	Good
Scratch Resistance	Good
Stain Resistance	Excellent
Heat Resistance	-10° to +100°C‡
	‡Not for use in heated carts.

PRORATED

### **RECOMMENDED USE**

### Moderate Traffic / Economic Priority

- Canteens / Cafeterias /
- Self-Serve
- Hotel Room Service
- Restaurants / Cafes
- Bars / Clubs / Pubs

Only available from Cambro European Logistics (CEL), Germany and Cambro Özay Bulgaria.

Minimum quantity order from CEL: Stock item one case, Non-stock item 120 pieces. No broken carton.

#### STOCK PRODUCTS & PATTERNS AVAILABLE IN OUR EUROPEAN WAREHOUSE

MA2028, MA2435, MA3343, MA3646, MA3753: (E86), (E87), (E88), (E89), (E90), (E91)



CODE	DIA / SIZE	CASE Pack
Rectangular		
MA2028	20 x 28 cm	24
MA2435	24 x 35	24
MA3343	33 x 43	24
MA3646	36 x 46	24
MA3753	37 x 53	24
MA4361	43 x 61	12
Rectangular with I	andle	
MA3142H	31 x 42	24
Trapezoid		
MA3652TR	36 x 52	24
Round		
MA3200	ø 32	24
MA3800	ø 38	24
MA4300	ø 43	24



## Tray Colors:





Brown Oak







Brown Olive

# **FAST FOOD TRAYS**

### **SPECIFICATIONS**

Material	Polypropylene
Surface Characteristic	Textured
Performance	Good
Stacking Lugs	Yes
Dishwasher Safe	Yes-Minimal**
Chemical Resistance	Excellent
Drying Test	Good
Shock Resistance	Good
Break Resistance	Good
Scratch Resistance	Good
Stain Resistance	Good
Heat Resistance	-10° to +80°C‡



Moderate Traffic / Economic Priority

 Quick Serve Restaurants - Food Courts / Snack Shops

#### **STOCK PRODUCTS & COLORS AVAILABLE IN OUR EUROPEAN** WAREHOUSES

**1216FF:** (110), (119), (163), (167), (168), (186) 1418FF: (107), (110), (119), (163), (167), (168), (186) 1217FFH: (110), (119), (166), (167), (416) 1014FF: (107), (110), (163), (167), (416)



High Profile Shape

High Profile Shape with handles

1418FF



‡Not for use in heated carts. \*\*Wash once per day for 60 seconds at a maximum temperature of 80°C.



### **Available Colors:**



Cranberry

CODE	SIZE	CASE Pack
Rectangular – High Profile Sh	ape	·
1014FF	26,5 x 34,5 cm	24
1216FF	30 x 41	24
1418FF	35,5 x 45,7	12
Rectangular – High Profile Sh	ape with Handles	
1217FFH*	30 x 43	24

\*Available in the following colors: Black (110), Sherwood Green (119), Orange (166), Brown (167), Cranberry (416). All Fast Food trays sizes manufactured in the United States can be personalized. All Fast Food trays sizes manufactured in Europe and China cannot be personalized.



Teal

# **COMPARTMENT TRAYS**

### **SPECIFICATIONS**

Code	10146CW	BCT1014	PS1014
Material	Camwear®	ABS	Co-Polymer
Surface Characteristic	Textured	Textured	Textured
Performance	Excellent	Excellent	Excellent
Stacking Lugs	Yes	Yes	Yes
Dishwasher Safe	Yes — Extensive	Yes — Extensive	Yes – Minimal
Chemical Resistance	Good	Excellent	Excellent
Drying Test	Excellent	Excellent	Excellent
Shock Resistance	Excellent	Good	Good
Break Resistance	Excellent	Good	Excellent
Scratch Resistance	Very Good	Very Good	Very Good
Stain Resistance	Very Good	Very Good	Very Good
Heat Resistance	-40° to +99°C‡	-10° to +82°C‡	-10° to +80°C‡

‡Not for use in heated carts.



Moderate Traffic / Economic Priority	/
	_

- School
  - Universities
  - Military

ABS and Co-Polymer trays are not NSF listed.



#### Camwear

































Cranberry

mer



161

Tan

Teal







Navy Blue



Cranberry

		Topicans	PS1014	119Sherwood Gre145145Yellow416Cranberry
35CW, 10CW reusable bow	ls fit in this tray sed to serve cereal,			ABS PRORATED 119 Sherwood Gree
F			BCT1014	161 Tan 186 Navy Blue Co-Polymer
		PS1014 on OETR314 Open End Tray Rack.		PRORATED 437
ODE	SIZE	CASE PACK		Grass Green
amwear			183,4 mL 183,4 mL 150,8 mL	

CODE Camw 10146CW 25,4 x 36,5 cm 24 ABS - BPA FREE BCT1014 25,4 x 36,5 24 Co-Polymer - BPA FREE PS1014 25,4 x 36,5 24 357,8 mL

BCT1014, PS1014 & 10146CW



416













# **COMPARTMENT TRAYS**

### **SPECIFICATIONS**

Material	Camwear®	Co-Polymer
Surface Characteristic	Textured	Textured
Performance	Excellent	Excellent
Stacking Lugs	Yes	Yes
Dishwasher Safe	Yes — Extensive	Yes – Minimal
Chemical Resistance	Good	Excellent
Drying Test	Excellent	Excellent
Shock Resistance	Excellent	Good
Break Resistance	Excellent	Excellent
Scratch Resistance	Very Good	Very Good
Stain Resistance	Very Good	Very Good
Heat Resistance	-40° to +99°C‡	-10° to +80°C‡

#### ‡Not for use in heated carts.

### **RECOMMENDED USE**

Moderate Traffic / Economic Priority

- School
- Universities
- Military
  - winntary

100CW, SRB13CW and 50CW bowls fit in round compartment. 10CW and 150CW bowls fit in square compartment. See Dinnerware and Swirl Bowl sections.

ABS and Co-Polymer trays are not NSF listed.





# **MEAL DELIVERY TRAYS**

- Three deep-dish food compartments for large portions.
- Snap-on cover fits securely.
- Textured surface minimizes scratching.

**Camwear Colors:** Beige (133), Teal (414). Lid Color: Clear (135). **Co-Polymer Colors:** Teal (414), Brown (167), Tan (161). Lid Color: White (148). Co-Polymer is not NSF Listed. Not for use in heated carts.

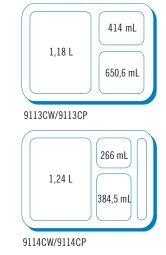






Teal





CODE	DESCRIPTION	DIMENSIONS W x L x D
Camwear		
9113CW	3 Compartments	22,8 x 27,9 x 6,8 cm
9114CW	4 Compartments	22,8 x 27,8 x 6,7
911CWC	Lid fits both trays	22,9 x 28 x 1,4
Co-Polymer - BPA FREE		
9113CP	3 Compartments	22,5 x 27,2 x 6,6
9114CP	4 Compartments	22,6 x 27,2 x 6,6
911CPC	Lid fits both trays	22,6 x 27,4 x 1,4
Case Pack: 24		

# SEPARATOR® COMPARTMENT TRAYS

- Six compartment tray designed specifically for in-cell feeding programs.
- Serve both hot and cold food from the same tray.
- Tray with cover separates each compartment to retain food temperature and reduce spills.
- Locking ridges on top of cover and bottom of tray ensure more secure stacking.

Camwear Color: Beige (133). Lid Color: Clear (135).				
<b>Co-Polymer Colors:</b> Teal (414), Brown (167), Tan (161). <b>Lid Color:</b> Translucent (190).				
Co-Polymer is not NSF Listed.				
Not recommended for heated cart.				
V 🗋 🛤 🐹				



Camwear (NSF.) 3 PRORATED





2 PRORATED





Teal

$( \square )$	$\bigcap$	$\bigcap$	
239,5 mL	239,5 mL	239,5 mL	
	$\sim$	$\leq$	
417 mL	532	.,3 mL	

10146DCW/10146DCP

CODE	DESCRIPTION	DIMENSIONS W x L x D
Camwear		
10146DCW	6 Compartments	25,4 x 36,1 x 3,3 cm
10146DCWC	Lid fits 10146DCW	26 x 36,2 x 3,5
Co-Polymer - BPA FRI	EE	
10146DCP	6 Compartments	25,4 x 36 x 2,9
10146DCPC	Lid fits 10146DCP	25,6 x 35,6 x 3,6
Case Pack: 24		



# TRAY ON TRAY MEAL DELIVERY SYSTEM

### **Base Tray**

**Camwear**<sup>®</sup>

- Combine hot and cold food portions into a reusable, single service unit.
- Works as a tray or for in-cell feeding with the insert tray.
- Base tray has 5 compartments with 1 compartment for resting the insert tray.



198 mL

198 mL

698 mL

349 mL

349 mL

1411CW/1411CP



1411CW base tray with 853FH insert tray



CODE	DESCRIPTION	DIMENSIONS W x L x D
Camwear		
1411CW	Compartments	26,8 x 36,5 x 3,3 cm
Co-Polymer - BPA FREE		
1411CP	Compartments	26,8 x 36,5 x 3,3
Case Pack: 24		

### **Insert Tray**

• Eight trays efficiently fit on a standard sheet pan or in an 45,5 x 65,5 cm wire rack.

Camwear (NSE) 3 PRORATED 133 Beige **Co-Polymer** 2 PRORATED 167 161 Tan Brown

**Heat Resistant Plastic** 



Camwear Color: Beige (133). Lid Color: Clear (135). . . . . . . . . . . . . . **Co-Polymer Colors:** Brown (167), Tan (161). Lid Color: Translucent (190). Heat Resistant Plastic Tray and Lid Color: Amber (150). Co-Polymer is not NSF Listed. Not for use in heated carts.







853FCW/853FCP/853FH

CODE	DESCRIPTION	DIMENSIONS W x L x D
Camwear		
853FCW	Compartments	16 x 22,1 x 4,8 cm
853FCWC	Lid for 853FCW	17,1 x 22,4 x 0,6
Co-Polymer		
853FCP	Compartments	16 x 22,1 x 4,8
853FCPC	Lid for 853FCP	17,1 x 22,4 x 0,6
Heat Resistant Plastic		
853FH	Compartments	16 x 22,1 x 4,8
853FHC	Lid for 853FH	17,1 x 22,4 x 0,6
Case Pack: 24		



# **COMPARTMENT SERVING TRAYS**

# MARKET TRAYS AND PANS

- For cafeteria-style feeding in high security environments.
- Compartment configurations designed to meet all menu requirements.
- Trapezoid Compartment Trays space saving for self serve correctional facility feeding.

**Camwear 6-Compartment Colors:** Navy (186), Cranberry (416), Yellow (145), Sherwood Green (119), Beige (133), Black (110). 5-Compartment Color: Beige (133).

Co-Polymer Color: Tan (161). 14105CP is not NSF Listed.

...... Trapezoid Compartment Trays are covered by the following U.S. Patent D 508,634.



### **SPECIFICATIONS**

Material Fiberglass layers + poly	
Surface Characteristic	Smooth
Performance	Excellent
Stacking Lugs	Yes
Dishwasher Safe	Yes — Extensive
Chemical Resistance	Good
Drying Test	Excellent
Shock Resistance	Excellent
Break Resistance	Good
Scratch Resistance	Good
Stain Resistance	Excellent
Heat Resistance	-10° to +100°C‡
	What fay use in based a sub-

‡Not for use in heated carts.

Colors: Yellow (145)\*\*. Blue (142). Green (140), White (148), Black (110).

#### **RECOMMENDED USE**

830MT

8302MT

1030MT

Moderate Traffic /
Economic Priority
– Deli / Buffet Displays

\*Special order item not carried in stock - non-returnable. \*\*NSF listed for non-direct food contact only. (NSF.) \* (3) 🚉 🚿 6302M1 PRORATED 630MT

1030MT

-			
CODE	DIMENSIONS W x L x D	CASE Pack	
Market Trays			
630MT*	16,4 x 76,2 x 1,9 cm	12	
826MT*	21,6 x 64,1 x 1,9	12	
830MT*	21,4 x 76,2 x 1,9	12	
913MT*	22 x 31,6 x 2,1	12	
918MT*	22 x 45,7 x 2,1	12	
926MT*	22,5 x 64,9 x 2,5	12	
1015MT*	25,7 x 38,1 x 1,9	24	
1030MT*	26,5 x 76,2 x 1,9	12	
1218MT*	29,2 x 45,1 x 2,5	12	
1224MT*	31,6 x 61 x 1,9	12	
1230MT*	31,6 x 76,2 x 1,9	12	
1318MT*	32,1 x 45,1 x 2,7	12	
1826MT*	45,2 x 65,2 x 2,7	6	
2025MT*	52,7 x 64,9 x 2,1	6	
Market Pans			
6302MT*	16,7 x 76,2 x 5,1	12	
8262MT*	21,5 x 64,1 x 5,1	12	
8302MT*	21,4 x 76,2 x 5,1	12	
92615MT*	22,5 x 64,8 x 3,8	12	
10302MT*	26,5 x 76,2 x 5,1	12	


(NSF.) (3)PRORATED

### **Co-Polymer**

**Camwear**<sup>®</sup>







10145CW

10146CW



14105CW / 14105CP

CODE	DESCRIPTION	DIMENSIONS W x L x D	CASE Pack
Camwear			
10146CW	6 compartments	25,4 x 36,8 x 2,4	24
14105CW	5 compartments	27,2 x 35,2 x 2,9	24
10145CW	5 compartments	25,4 x 36,8 x 2,4	24
Co-Polymer -	BPA FREE		
14105CP	5 compartments	27,2 x 35,2 x 2,9	24

## **CAMDUCTION<sup>®</sup> COMPLETE HEAT SYSTEM** – HOT MEAL DELIVERY SYSTEM



Camduction innovative hot meal delivery system is fast and efficient. Camduction is perfect for any facility with a hot tray line system. One charger can accommodate up to 300 meals per service. Camduction Charger covered by U.S. Patent 8,263,906 B2. Camduction Base covered by U.S. Patent D630,897 S. Camduction Charger comes with 1 year warranty.

 $(\mathbf{1})$ 

STOCK PRODUCTS & COLORS AVAILABLE IN OUR EUROPEAN WAREHOUSES MDSCDC9X5EU24V: (000) MDSCDB9EU24V: (487), (497)

Camduction charger is made of high-grade, durable stainless steel that remains Quickly and efficiently heats cool to the touch. up to 20 Camduction bases at one time. Initial start-up takes approximately 4 - 6 minuets. Easy to operate: amber slot LED indicates bases are heating. Green light indicates ready. Supports up to 5 trays per minute, improving operational efficiency. Independent functionality of each compartment reduces the risk of service interruption. Holds hot foods safe at 60°C or higher for up to 60 minutes. Based on voltage supply. Specify cord and plug for country of usage. Energy efficient unit turns off after 60 minutes of inactivity.

### **Camduction Charger and Base**



The Camduction Base provides reliable hot temperature retention.

CODE	MDSCDC9X5EU24V
DESCRIPTION	Camduction base charger, three phase
CAPACITY	20 Bases
OVERALL DIMENSIONS W x D x H	76,2 x 47,9 x 87,9 cm
VOLTAGE / PHASE	PE AC 380-480V, three phase
AMPS / HERTZ	16, 50/60
PLUG TYPE	Available in multiple plug types
ELECTRICAL CORD	2 m
INITIAL HEAT UP TIME	4 - 6 minuets
ALL INDICATOR LIGHTS	LED
UNIT WEIGHT	52,6 kg
CASE PACK	1
Color: Stainless Steel (000)	

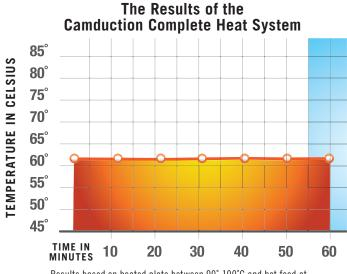
CODEMDSCDB9EU24VDESCRIPTIONCamduction base holds 22,86 cm plateOUTSIDE DIAMETER24,31 cmOUTSIDE HEIGHT2,26 cmFULL-SIZE CAMRACK®PR59314CASE PACK12

Color: Stainless Steel (000).

## **CAMDUCTION<sup>®</sup> COMPLETE HEAT SYSTEM** – HOT MEAL DELIVERY SYSTEM

StaySafe StoreSafe

- Cool rims are safe to touch.
- Bases are durable and dishwasher safe.
- Resistant to chips, cracks, and breaks.
- Bases and Domes are available in navy blue and cranberry.
- Energy Efficient Unit goes in to heat retention mode. Keeps bases hot and saves energy.



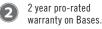
Results based on heated plate between 90°-100°C and hot food at approximately  $85^\circ\text{C}.$ 

NOTE: Operator results may vary based on menu items and starting temperatures.

### The Camduction Base System

A heated Camduction Base, combined with a properly heated 22,8 cm Cambro Ceramic Plate, covered with a Cambro Shoreline Insulated Dome will hold hot food at safe temperatures 65°C or higher for up to 60 minutes.







Cranberry

Navy Blue



Safe to the touch even when fully charged.

# **TEMPERATURE RETENTION SYSTEMS**

Cambro offers an array of products that support a variety of temperature retention systems. As each facility has its own separate needs and challenges, different serving solutions are needed. **MDSCDB9, HK39B, MDSD9 and MDSL9 Colors:** Meadow (447), Wheat (457), Speckled Gray (480), Cranberry (487), Navy Blue (497), Black (110), Smoked Metal (485)\*.

MDSPC9 Color: Black (110). MDSP9 Color: Dark Gray (477).



\*Only available for Harbor Dome and Camduction Base.

MDSPL not NSF listed.

MDSCDB9 is covered by U.S. Patent D 630, 8975 S and 8,263,906 B2.



STOCK PRODUCTS & COLORS AVAILABLE IN OUR EUROPEAN WAREHOUSES

MDSCDB9EU24V: (487), (497)

### **Camduction**®



A. Insulated DomeB. 22,86 cm Ceramic PlateC. Camduction Base

### Insulated Base



- A. Insulated Dome
- B. 22,86 cm Ceramic Plate
- C. Heat Keeper Insulated Base



A. Insulated Dome B. 22,86 cm Ceramic Plate C. Hot Thermal Pellet D. Underliner





- A. Insulated Dome
- B. 22,86 cm Ceramic Plate
- C. Cold Pellet
- D. Underliner

### Camduction Complete Heat System

The most efficient heat retention solution, holds hot food at safe temperatures 65°C or higher for up to 60 minutes.

- Camduction Bases are durable and dishwasher safe.
- Resistant to chips, cracks and breaks.
- Revolutionary technology eliminates errors or issues with spikes in voltage.



MDSCDB9EU24V

Camduction base holds 22,86 cm plate OUTSIDE DIAMETER: 24,31 cm OUTSIDE HEIGHT: 2,26 cm FULL-SIZE CAMRACK®: PR59314 Case Pack: 12

### Heat Keeper Insulating Base System

The cost-effective solution for heat retention, holds temperature for 20 minutes or more.

• Resists stains, odors and scratches.



HK39B Insulating base holds 22,86 cm plate OUTSIDE DIAMETER: 24,48 cm OUTSIDE HEIGHT: 4,07 cm FULL-SIZE CAMRACK: PR59314 Case Pack: 12



# **MEAL DELIVERY WARE SYSTEM** – THE HARBOR COLLECTION

- Attractive design provides a pleasant dining experience.
- Supports temperature maintenance.
- Available in six popular colors to complement any decor.
- Mugs and bowls fit existing line of Cambro disposable CamLids® for Shoreline Collection.
- Made of polypropylene, won't chip or break.

- High temperature dishwasher safe.
- Dome fits 22,86 cm plate.
- Works with all Cambro Temperature Retention Systems, Camduction<sup>®</sup> Complete Heat System, Camtherm® Thermal Pellet System, Heat Keeper Insulating Base System and Camchiller® Pellet System.

Cambro insulated ware is not recommended for use in a microwave oven as this will increase the likelihood of staining and cracking, neither of which is covered under the manufacturers warranty.

. . . . . . Insulated Harbor bowl is covered by U.S. Patent D795,017 S. . . . . **.** . . . . . . .







CODE	MDSHD9	MDSHB5	MDSHB9	MDSHM8
DESCRIPTION	Insulated dome covers 22,86 cm plate	Insulated small bowl	Insulated large bowl	Insulated mug
LID CODE	_	CLSM8B5, CLRSM8B5	CLSB9, CLRSB9	CLSSM8B5, CLSM8B5, CLRSM8B5
APPROX. CAPACITY		150 mL	270 mL	240 mL
OUTSIDE DIAMETER	25,94 cm	8,89 cm	11,11 cm	11,43 cm
HEIGHT	8,17 cm	6,1 cm	6,1 cm	10,16 cm
FULL-SIZE CAMRACK®	PR59314	16C414	9\$318	16C414
CASE PACK	12	48	48	48

### Harbor Meal Delivery Ware Colors:

Meadow













148 White



Cranberry

# **MEAL DELIVERY WARE SYSTEM** – THE SHORELINE COLLECTION

- Classic design, high performance, and unequalled safety at a budget-friendly price.
- Works with all Cambro Temperature Retention Systems, Camduction<sup>®</sup> Complete Heat System, Camtherm® Thermal Pellet System, Heat Keeper Insulating Base System and Camchiller® Pellet System.
- Mugs and bowls fit Cambro disposable CamLids®.
- Domes and delivery ware are made of durable polypropylene.

Cambro insulated ware is not recommended for use in a microwave oven as this will increase the likelihood of staining and cracking, neither of which is covered under the manufacturers warranty.



**STOCK PRODUCTS & COLORS** AVAILABLE IN OUR EUROPEAN WAREHOUSES MDSB9, MDSLD9, MDSB16, MDSD9, MDSM8,

MDSB5: (487), (497)

### **Insulated Meal Delivery Ware**

		6				
CODE	MDSD9	MDSLD9	MDSM8	MDSB5	MDSB9	MDSB16
DESCRIPTION	Insulated dome covers 22,86 cm plate	Low profile insulated dome covers 22,86 cm plate	Insulated mug	Insulated sm. Bowl	Insulated Ig. Bowl	Insulated entree bowl
LID CODE	—	_	CLSSM8B5, CLSM8B5, CLRSM8B5	CLSSM8B5, CLSM8B5, CLRSM8B5	CLSB9, CLRSB9	CLRSB16
APPROX. CAPACITY		_	240 mL	150 mL	270 mL	500 mL
OUTSIDE DIAMETER	25,94 cm	25,94 cm	8,89 cm*	8,89 cm	11,11 cm	13,65 cm
HEIGHT	8,17 cm	6,99 cm	10,16 cm	6,1 cm	6,1 cm	6,1 cm
FULL-SIZE CAMRACK®	PR59314	PR59314	16C414	16C414	9\$318	9\$318
CASE PACK	12	12	48	48	48	48

\*MDSM8 Diameter 11,43 cm with Handle.

### Shoreline Meal Delivery Ware Colors:



Meadow



487 Speckled Gray Cranberry



### **Disposable Lids for** Meal Delivery Ware

LID CODE	CLSM8B5	CLSB9	CLSSM8B5
DESCRIPTION	Sm. disp. lid	Lg. disp. lid	Disp. sip lid
FITS	MDSB5, MDSM8, MDSHB5	MDSB9, MDSHB9	MDSB5, MDSM8, MDSHM8
OUTSIDE DIAMETER	9,1 cm	11,28 cm	9,1 cm
HEIGHT	0,76 cm	0,76 cm	1,9 cm
CASE PACK	1,500	1,000	1,000

480

CLSM8B5, CLSB9 Color: Translucent (190). CLSSM8B5 Color: White (148). Sold in full cases only. No broken cartons.



# **TEMPERATURE RETENTION SYSTEMS**

### Camtherm® Thermal Pellet System

The perfect choice for maximum heat retention, holds temperature for 60 minutes or more.

- Holds heat at its core to keep hot foods at safe temperatures.
- Stays 11°C cooler on the edge than metal pellets to protect staff and patients from burns.
- Is a high-density plastic material that won't dent like metal pellets.



MDSP9
Thermal pellet holds 22,86 cm plate
OUTSIDE DIAMETER: 24 cm
OUTSIDE HEIGHT: 4,45 cm
FULL-SIZE CAMRACK®: PR59314
Case Pack: 12



MDSL9 Pellet underliner holds 24,13 cm pellet OUTSIDE DIAMETER: 24,29 cm OUTSIDE HEIGHT: 4,6 cm FULL-SIZE CAMRACK: PR59314 Case Pack: 12



MDSPL Camtherm thermal pellet lifter OUTSIDE DIAMETER: 8 cm OUTSIDE HEIGHT: 7,6 cm Case Pack: 1

### Camchiller® Pellet System

Keeps cold food below or at 4°C for up to 45 minutes when used with a chilled plate and insulated dome.

- Shatter-resistant at freezing temperature.
- Stackable for easy transport and storage.
- Can be used with or without an underliner.
- High-temperature dishwasher safe.



MDSPC9 Camchiller pellet holds 22,86 cm plate OUTSIDE DIAMETER: 24,31 cm OUTSIDE HEIGHT: 3,42 cm FULL-SIZE CAMRACK: PR59314 Case Pack: 12



### MDSL9

Pellet underliner holds 24,13 cm pellet
OUTSIDE DIAMETER: 24,29 cm
OUTSIDE HEIGHT: 4,6 cm
FULL-SIZE CAMRACK: PR59314

Case Pack: 12

STOCK PRODUCTS & COLORS AVAILABLE IN OUR EUROPEAN WAREHOUSE MDSP9: (477) MDSL9: (487), (497)

### Domes, Plate Cover and Plate for all Cambro Temperature Retention Systems

STOCK PRODUCTS & COLORS AVAILABLE IN OUR EUROPEAN WAREHOUSE

MDSD9, MDSLD9: (487), (497) MDSPLT9: (148)

CODE	MDSD9 NSE	MDSLD9 NSE	MDSHD9 (NSE)	909CW NSE	MDSPLT9
DESCRIPTION	Insulated dome covers 22,86 cm plate	Low profile insulated dome covers 22,86 cm plate	Insulated dome cover for 22,86 cm plate	Camwear Camcover	Ceramic plate
OUTSIDE DIAMETER	25,94 cm	25,94 cm	25,94 cm	26,2 cm	22,86 cm
OUTSIDE HEIGHT	8,17 cm	6,99 cm	8,17 cm	6,99 cm	2,54 cm
FULL-SIZE CAMRACK	PR59314	PR59314	PR59314	PR59314	PR314
CASE PACK	12	12	12	12	24

MDSD9, MDSLD9 and MDSHD9 Colors: Meadow (447), Wheat (457), Speckled Gray (480), Cranberry (487), Navy Blue (497), Black (110), Smoked Metal (485)\*. 909CW Colors: Clear (152), Amber (153), Beige (133), Silver (486). MDSPLT9 Color: White (148). \*Smoked Meal (485) only available for Harbor Dome. MDSPLT9 Sold in full cases only.



# **REUSABLE CAMLIDS® FOR MEAL DELIVERY SYSTEMS**

- Save up to 75% in lid costs each year.
- Reduce your waste-stream significantly each year when you switch from disposables to reusables.
- Dishwasher safe.
- Made of durable polypropylene.
- Fits both Shoreline and Harbor Collection mugs and bowls.
- Contact your Cambro Sales Representative for a Customized Savings Calculator!

Reusable CamLid Color: White (148). Camrack Wash and Store Rack Color: Kelly Green (452). 

Camrack Base Full Size Color: Soft Grey (151).  Full Rack Cover Color: Grey (180). CLRWSR36 is covered under U.S. patent D 617,069. 

Full Rack Cover not NSF certified. ) (NSE)

#### **STOCK PRODUCTS & COLORS** AVAILABLE IN OUR EUROP EAN WAREHOUSE

CLRSB9: (490) CLRWSR36: (452) **BR578**: (110), (163), (167), (168), (184), (186), (414), (416), (119), (151) DRC2020: (180) E3: (151) CRPHDG2878: (000)



### Camrack® Wash and Store Rack

- Designed for safe and secure washing and storing of Reusable CamLids, CLRSB9 and CLRSM8B5 only.
- Each Camrack Wash and Store Rack holds 36 Reusable CamLids.
- 2 Wash and store Racks fit in a Full Size Base Rack.



CODE	DESCRIPTION	DIMENSIONS	CASE Pack
Reusable CamLids		H x Dia.	
CLRSM8B5	Fits 240 mL mug and 150 mL bowl	0,71 x 9,05 cm	240
CLRSB9	Fits 270 mL bowl	0,71 x 11,32	240
CLRSB16	Fits 500 mL bowl	0,71 x 13,97	240
Accessories for CLRSM8B5 and CLRSB9		L x W x H	
CLRWSR36	Camrack wash and store rack to wash 36 reusable lids	20,96 x 45,4 x 13,97	4
BR578	Camrack full size base rack with 2 extenders	50 x 50 x 18,4	4
DRC2020	Full rack cover	50 x 50 x 2,4	1
Accessories for CLRSB16		L x W x H	
PR500	9 x 9 peg rack with 1 extender	50,17 x 50,17 x 14,29	5
E3	Full size open extender	50,17 x 50,17 x 2	12
CRPHDG2878	Full size square hold down grid	46,67 x 46,67	6
Pousable Cambids cold in cases only No	brokan cartans		

Reusable CamLids sold in cases only. No broken cartons

# HEALTHCARE TUMBLER, SWIRL BOWL AND DISPOSABLE CAMLIDS®

Lido® Tumblers with Disposable Lids		
TUMBLER CODE	LDT6	LDT9
LID CODE	CLST6	CL900P
TUMBLER CAPACITY	177 mL	266 mL
CASE PACK TUMBLER / LID	36 / 1,000	36 / 1,000

**Color:** Translucent (190). Sold in full cases only. No broken cartons.



The 6 & 9 ounce Lido tumblers are marked with 2 ounce increments from the top down for easy patient liquid intake recording.

Laguna® Tumblers with Disposable Lids	9		
TUMBLER CODE	LT6	LT10	LT12
LID CODE	CLLT6	CLLT10	CLLT12
TUMBLER CAPACITY	177,4 mL	295,7 mL	354,9 mL
CASE PACK TUMBLER / LID	36 / 1,500	36 / 1,000	36 / 1,000

Color: Translucent (190). Sold in full cases only. No broken cartons.

# Swirl Bowl with Disposable Lids



SWIRL BOWL CODE	SRB5CW / SRB5
LID CODE	CLSRB5
SWIRL BOWL CAPACITY	148 mL
CASE PACK BOWL / LID	24 / 1,000
<b>Color:</b> Clear (152). Made of (P.E. Sold in full cases only. No broker	

Tumblers with Disposable Lids	
TUMBLER CODE 500P / 500P2 800P / 800P2 900P / 900P2 950P / 950	P2
LID CODE CLJ6 CL800P CL900P CL950P	
TUMBLER CAPACITY         154 mL         236,6 mL         287 mL         290 mL	
CASE PACK TUMBLER / LID         72 / 24 / 1,000         72 / 24 / 1,000         72 / 24 / 1,000         72 / 24 / 1,000	,000

Color: Translucent (190). Sold in full cases only. No broken cartons.

Newport Tumblers with Disposable Lids					
TUMBLER CODE	NT5	NT8	NT9	NT10	NT12
LID CODE	CLNT5	CLNT8	CLNT9	CLNT10	CLNT12
TUMBLER CAPACITY	189 mL	228 mL	266 mL	300 mL	373 mL
CASE PACK TUMBLER / LID	36 / 1,500	36 / 1,000	36 / 1,000	36 / 1,000	36 / 1,000

Color: Translucent (190). Sold in full cases only. No broken cartons.

# **CAMSHELVING® HYGIENIC DRYING RACKS**

- Keep tray line and warewashing areas organized and prevent wet stacking by storing newly washed products upright for faster drying before storing.
- Non-corrosive, break resistant and easy to assemble.
- · Mobile racks allow for easy floor clean up and maneuverability.
- Drying cradles are removable and are high temperature dishwasher safe.
- Combine individual drying cradles to build custom drying racks on 600 mm deep Camshelving units.

- · Lifetime warranty against rust and corrosion on posts and traverses.
- Drying Cradles are made of high impact ABS material.

\*Camshelving Premium Series Color: Speckled White (490). \*\* Drying Cradle Color: Soft Gray (151).

Casters:

4 Premium Casters: (2 swivel with total locking brake, 2 swivel with no brake).



### **Vertical Drying and Storage Rack**

- · Securely holds various sizes of trays, cutting boards, baking sheet pans, lids and plates 20,5 to 34,3 cm.
- Drying Cradles are installed directly onto shelf traverses.
- Fits 600 mm shelves.

7-Slot Drying Cradle is covered by U.S. Patent D 663,912 S. . . . . . . . . . . 

(NSE)	**	Ĺ	₽₿ R
COMPONENT			

**STOCK PRODUCTS & COLORS AVAILABLE IN OUR EUROPEAN** WAREHOUSE CSDR7. CSDR73: (151) MPMU61117DRPKG, MPMU61317DRPKG: (490)



7-Slot Drying Cradle Width Per Slot: 3,3 cm

DESCRIPTION	DIMENSIONS D x L x H	HOLDING Capacity	CASE Pack
Vertical drying rack	600 x 1180 x 1790 mm	84 Trays	1
Vertical drying rack	600 x 1380 x 1790	105	1
7-Slot drying cradle	597 x 260 x 95	_	1
7-Slot drying cradle	597 x 260 x 95	—	3
	Vertical drying rack Vertical drying rack 7-Slot drying cradle	DESCRIPTIOND x L x HVertical drying rack600 x 1180 x 1790 mmVertical drying rack600 x 1380 x 17907-Slot drying cradle597 x 260 x 95	DESCRIPTION         D x L x H         CAPACITY           Vertical drying rack         600 x 1180 x 1790 mm         84 Trays           Vertical drying rack         600 x 1380 x 1790         105           7-Slot drying cradle         597 x 260 x 95         —

Drying Cradles fit on Camshelving Premium Series, mobile or stationary 600 mm deep shelves.

Package Includes: Pre-assembled mobile post kits, 6 traverses for each model, 12 or 15 drying cradles and premium swivel casters with total locking brake. Assembly required.



Camshelving Premium



# CAMSHELVING® HYGIENIC DRYING RACKS

### Angled Drying and Storage Rack

- Securely holds up to 128 meal delivery Pellets/Bases or a variety of food pan sizes, pots and kitchen wares.
- Drying Cradles are installed directly onto shelf traverses.
- Fits 600 mm shelves.

\*Camshelving Premium Series Color: Speckled White (490).

\*\***Drying Cradle Color:** Soft Gray (151). 8-Slot Drying Cradle is covered by U.S. Patent D739,989 S.



STOCK PRODUCTS & COLORS AVAILABLE IN OUR EUROPEAN WAREHOUSE CSDR8, CSDR84: (151) MPMU61217PDPKG: (490) CSDR8 8-Slot Drying Cradle **Width Per Slot:** 6 cm

CODE	DESCRIPTION	DIMENSIONS D x L x H	HOLDING Capacity	CASE Pack
Camshelving Premiur	n*			
MPMU61217PDPKG	Angled drying rack	600 x 1280 x 1790 mm	128 pellets and bases or 16 GN 1/1 food pans	1
Drying Cradles**				
CSDR8	8-Slot drying cradle	592 x 263 x 160	_	1
CSDR84	8-Slot drying cradle	592 x 263 x 160	—	4

Individual Drying Cradles fit on Camshelving Premium Series 600 mm deep shelves only, mobile or stationary. **Package Includes:** Units ship complete with 2 mobile post kits, 8 traverses, 16 angled drying cradles and premium swivel casters with total locking brake. Assembly required.

\*Camshelving Premium Series Color:

\*\*Drying Cradle Color: Soft Gray (151).

10-Slot Drying Cradle is covered by

**STOCK PRODUCTS & COLORS** 

**AVAILABLE IN OUR EUROPEAN** 

Speckled White (490).

U.S. Patent D 736,488 S.

(NSF.)

COMPONENT

WAREHOUSE CSDDC24, CSDDC245: (151) MPMU6917DDPKG: (490)

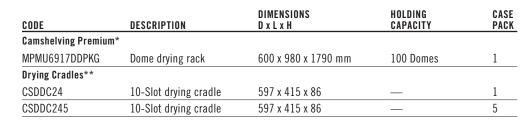


MPMU61217PDPKG Camshelving Premium



### Dome Drying and Storage Rack

- Securely holds 100 meal delivery domes.
- Drying Cradles are installed directly onto shelf traverses.
- Fits 600 mm shelves.



Individual Drying Cradles fit on Camshelving Premium Series 600 mm deep shelves only, mobile or stationary. **Package Includes:** Pre-assembled mobile post kits, 10 traverses, 10 drying cradles and premium swivel casters with total locking brake. Assembly required.



MPMU6917DDPKG Camshelving Premium



# TABLOTHERM CAM GOBOX® MEAL DELIVERY SYSTEM

The Tablotherm Cam GoBox is the cost-effective solution for delivering single-served meals. This lightweight insulated tray separates hot and cold foods, keeping meals at safe temperatures for up to 60 minutes. Extra compartments can be used for beverages and snacks for a convenient and complete meal delivery. Lids 122701118, 122700021 and 122700023 are BPA Free.

Made of expanded polypropylene.

Excellent insulation and temperature retention.

Stackable, lightweight individual meal delivery system for easy transportation and storage.

Maintains hot and cold foods safe in one unit for up to 60 minutes.

## TABLOTHERM CAM GOBOX<sup>®</sup> MEAL DELIVERY SYSTEM



ITENEPP EPP Tablotherm without dishes EXTERIOR DIM. L x W x H: 37 x 53 x 11,8 cm UNIT WEIGHT: 0,55 kg Case Pack: 1 Color: Grey (107).



ITENEPP1118 EPP Tablotherm with dishes -2 rectangular dishes 11 x 18 cm, 2 bowls 14 cm, reusable covers EXTERIOR DIM. L x W x H: 37 x 53 x 11,8 cm UNIT WEIGHT: 2,53 kg Case Pack: 1 Color: Grey (107).



ITENEPP21 EPP Tablotherm with dishes -1 plate 21 cm, 2 bowls 14 cm,

reusable covers
EXTERIOR DIM. L x W x H:

37 x 53 x 11,8 cm UNIT WEIGHT: 2,27 kg

Case Pack: 1 Color: Grey (107).



#### ITENEPP23

EPP Tablotherm with dishes -1 two-compartment plate 23 cm, 2 bowls 14 cm, reusable covers

**EXTERIOR DIM.** L x W x H: 37 x 53 x 11,8 cm

UNIT WEIGHT: 2,32 kg

Case Pack: 1 Color: Grey (107).



#### ITENEPP1118H

EPP Tablotherm with dishes - 2 rectangular dishes 11 x 18 cm, 2 Shoreline bowls MDSB16 (13,6 cm) (500 mL), 2 reusable covers CLRSB16

<b>EXTERIOR DIM</b> . L x W x H: 37 x 53 x 11,8 cm	
UNIT WEIGHT: 1,82 kg	

 $\label{eq:CasePack:1} \textbf{Color:} \ \text{Grey} \ (107).$ 



#### ITENEPP21H

EPP Tablotherm with dishes - 1 plate 21 cm, 2 Shoreline bowls MDSB16 (13,6 cm) (500 mL), 2 reusable covers CLRSB16

EXTERIOR DIM. L x W x H: 37 x 53 x 11,8 cm UNIT WEIGHT: 1,57 kg Case Pack: 1 Color: Grey (107).



#### ITENEPP23H

EPP Tablotherm with dishes - 1 two-compartment plate 23 cm, 2 Shoreline bowls MDSB16 (13,6 cm) (500 mL), 2 reusable covers CLRSB16

EXTERIOR DIM. L x W x H: 37 x 53 x 11,8 cm UNIT WEIGHT: 1,62 kg Case Pack: 1 Color: Grey (107).

#### STOCK PRODUCTS & COLORS AVAILABLE IN OUR EUROPEAN WAREHOUSE

AII TABLOTHERM CAM GOBOXES: (107) 122401118, 122601118, 122400021, 122600021, 122400023, 122600023, 122500014, 122700014: (000) MDSB16: (480)

### Ceramicware













CODE	122401118	122701118	122400021	122700021	122400023	122700023	122500014	122700014	MDSB16
DESCRIPTION	Porcelain rectangular dish	Rectangular dish cover for 122400018	Porcelain plate	Plate cover for 122400021	2-compartment porcelain plate	Plate cover for 122400023	Porcelain bowl 14 cm	Bowl cover	Insulated Shoreline bowl - 500 mL
EXTERIOR DIM. (CM)	11 x 18	11 x 18	Ø 21	Ø 21,5	Ø 23	Ø 23,5	Ø 14 x 0,7	Ø 14,5	Ø 13,6 x 6
UNIT WEIGHT (KG)	0,45	0,06	0,58	0,18	0,6	0,2	0,44	0,04	0,13
Case Pack-1 Co	lor. (000)								

Case Pack: 1 Color: (000).

# TABLOTHERM MEAL DELIVERY SYSTEM

### The ideal single-serve meal delivery system for in-home service


- Transport and serve hot and cold food in one complete unit.
- Maintain safe food temperatures for over 1 hour.\*
- Lightweight design makes transportation easy and convenient.
- Two sizes accommodate a variety of meal options.
- Dishwasher safe.

Molded-in dimples secure the sealed lids on dishware to prevent spills and enhances temperature retention.

Compact design makes transport easy.



Meal set-up is convenient with Tablotherm trays and dishes.



Tablotherms stack for easy transportation and storage.

## **TABLOTHERM INSULATED TRAYS**

Minimum Food & Plate Temperature before Plating: 85° - 90°C



### Only available from Cambro European Logistics (CEL), Germany.

#### STOCK PRODUCTS & COLORS AVAILABLE IN OUR EUROPEAN WAREHOUSE

IT3253, IT3753T, ITPD3253, ITPD3753T, ITPD3753TH, 112 430 000, 122 400 050, 122 450 050, 122 500 050, 122 600 050, 122 650 050, 122 700 050, 122 201 050, 122 200 050, 122 260 050: (000) MDSB16, MDSB9: (480) CLRSB9T, CLRSB16T: (490) 165PW: (A42)



ITPD3753T - Euronorm size



Light gray polypropylene lid with integrated rubber seal. Lids cannot be used in microwave oven.

CODE	DESCRIPTION	DIMENSIONS W x L x H
Tablotherm – Insulate	ed Tray with Porcelain Dishes, seal covers and pellet	
ITPD3753T	<b>Euronorm insulated tray including:</b> 1 ea. two-compartment plate (122 400 050), 1 ea. reusable cover (122 600 050), 1 ea. Pellet (165PW), 3 ea. multi-purpose bowls: 2 ea. 400 mL (122 500 050), 1 ea. 500 mL (122 450 050) and 3 ea. reusable covers: 2 ea. (122 700 050) and 1 ea. (122 650 050)	37 x 53 x 10,5 cr
Tablotherm – Insulate	ed Tray without porcelain dishes, seal covers and pellet	
IT3753T	Euronorm insulated tray – empty	37 x 53 x 10,5
Porcelain dishes		
122 400 050	Two compartment plate. Outside ø 254 mm capacity 750 mL (white)	_
122 450 050	Multi-purpose bowl. Outside ø 142,2 mm capacity 500 mL (white)	_
122 500 050	Multi-purpose bowl. Outside ø 120 mm capacity 400 mL (white)	_
Reusable polypropyle	ene covers, light gray with integrated rubber seal	
122 600 050	For two compartment plate	_
122 650 050	For multi-purpose bowl — 500 mL	—
122 700 050	For multi-purpose bowl – 400 mL	_
Pellet System		
165PW	SMC pellet ø 16,5 cm	_
Menu card		
112 430 000	Yellow menu cards 100 x 70 mm	—
Latches		
122 201 050	Latches with menu card holder (IT3753T, ITPD3753T)	—
122 200 050	Latches without menu card holder (IT3753T, ITPD3753T)	—
122 260 050	Latches and screw kit: 1 ea. latch, 4 ea. screws (IT3753T, ITPD3753T)	_
Tablotherm with Insu	lated Dishware	
ITPD3753TH	1 ea. two-compartment plate (122 400 050), 1 ea. reusable cover (122 600 050), 1 ea. Pellet (165PW), 3 ea. multi-purpose bowls: 2 ea. 270 mL (MDSB9), 1 ea. 500 mL (MDSB16) and 3 ea. reusable covers: 2 ea. (CLRSB9T) and 1 ea. (CLRSB16T)	37 x 53 x 10,5
Insulated Dishware fo	or ITPD3753TH	
MDSB9	Insulated large bowl. Outside ø 111,1 mm $-$ 270 mL	
MDSB16	Insulated entree bowl. Outside ø 136,5 mm – 500 mL	_
CLRSB9T	Reusable CamLid®– 270 mL	_
CLRSB16T	Reusable CamLid – 500 mL	
ITPD3753T, IT3753T,	ITPD3753TH Color: Gray and Blue. ITPD3253, IT3253 Color: Two Tone Gray. 165PW Color: (A42).	

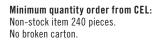
ITPD3753T, IT3753T, ITPD3753TH Color: Gray and Blue. ITPD3253, IT3253 Color: Two Tone Gray. 165PW Color: (A42). MDSB16, MDSB9 Color: Speckled Gray (480). CLRSB16T, CLRSB9T Color: Speckled White (490). 165PW Case Pack: 1 Each.

For a complete guide to maximizing heat retention, contact your Cambro representative.


# ANTIMICROBIAL CAMGUARD® VERSA TRAYS

- High performance polyester tray for ultra-intensive use.
- Built-in antibacterial protection eliminates bacteria between tray washings and will not wash off or wear away for the life of the tray.
- Reinforced polyester corners provide superior corner and edge protection against impact.
- Stacking lugs allow air circulation for fast drying and perfect stacking.
- Temperature range resistance from -40° to 140°C. ‡
- Dishwasher safe Wash as often and as frequently as needed.





Only available from Cambro European Logistics (CEL), Germany.



Low Profile Design Shape



Flat Edge Shape



VT1418AB


CODE	DIMENSIONS
Versa Trays – High Profile Shape	
VT1418AB	35,5 x 45,7 cm
VT3343AB	33 x 43
Versa Century™ Trays – Low Profile Design Shape	
VT3646CAB	35,5 x 45,7
VT3343CAB	32,9 x 42,9
Versa Trays – Flat Edge Shape	
GP1070AB*	26,5 x 32,5
GP1080AB*	26,5 x 37
GP3980AB*	37 x 53
GP4002AB*	32,5 x 53
Oana Daak 10	

#### Case Pack: 12

\*Designed with reinforced corners for automatic off-stacking onto conveyor belt dishwashers.



Innovative low profile and low corner design increases space utilization of tray surface and customer comfort while eating.



Reinforced polyester corners provide superior corner and edge protection against impact.



Stacking lugs keep trays stacked securely in place and ensure proper air flow.





Granite



Trays have built-in antimicrobial properties to protect against mildew growth and bacterial odors. This protection will not wash or wear off.

#### Unprotected Surface versus Camguard Protected Surface 24 Hour Test.

Unprotected	Protected with Camguard

# POLYESTER DECORATED VERSA TRAYS WITH SMOOTH OR NON-SLIP SURFACE

- Reduce waste, save money and provide a stable tray surface for meal delivery.
- Switching from paper tray mats will generate annual savings of over 50%.
- Your Green Initiatives will get rapid results with the elimination of up to 10 tons of trash each year.
- High performance polyester tray for ultra-intensive use.

- Reinforced polyester corners provide superior corner and edge protection against impact.
- Stacking lugs allow air circulation for fast drying and perfect stacking.
- Dishwasher safe Wash as often and as frequently as needed.

‡ Not for use in heated carts.

\*Designed with reinforced corners for automatic off-stacking onto conveyor belt dishwashers.

If you are using Thermo-Chemical Disinfection Equipment, please contact us. We will assist you finding the right tray for your application

**Personalization:** Contact your Cambro representative for pricing.



Minimum quantity order from CEL: Stock item one case, Non-stock item 120 pieces. No broken carton.



Flat Edge Shape

Only available from Cambro European Logistics (CEL), Germany.



Non-Slip Trays grip firmly providing safer meal delivery service.



CODE	SIZE	CASE Pack
Smooth surface – Flat	Edge Shape	
GP0540*	46 x 34,4 cm	12
GP3980*	53 x 37	12
GP4002*	53 x 32,5	12
GP4004	53 x 32,5	12
Tomporatura rango racio	stance from 10° to 00°C ±	

Temperature range resistance from -40° to 90°C. $\ddagger$ 

#### 5 PRORATED

CODE	SIZE	CASE PACK
Non-slip surface – Flat	Edge Shape	
GP3980NS*	53 x 37 cm	12
GP4002NS*	53 x 32,5	12
GP0540NS*	46 x 34,4	12
GP1080NS*	37 x 26,5	12
Only evailable in colors	D22 D02 D00 D100	

**Only available in colors:** B22, B93, B99, B100. Temperature range resistance from -40° to 80°C.‡



Patterns and Tray Base Colors:



Pebbled White on Light Grey Tray



Sahara on Sahara Tray





Titan on Granite Tray



Pebbled Black on Light Grey Tray



B100

Pebbled Black on Terrazzo Tray



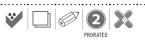
Pebbled White on Terrazzo Tray

# **POLYESTER NON-SLIP VERSA LITE TRAYS**

- Non-Slip surface provides a better grip for safer meal delivery.
- Reduce your environmental wastestream each year when you switch from paper tray mats to Non-Slip Versa Lite Trays.
- Standard performance polyester tray for intensive use.
- Reinforced polyester corners provide superior corner and edge protection against impact.
- Stacking lugs allow air circulation for fast drying and perfect stacking.
- Temperature range resistance from -40° to 80°C.‡
- Dishwasher safe Wash up to 3 times per day.

Colors: Sahara on Sahara Tray (B22), Titan on Speckled Smoke Tray (B14), Sahara on Pearl White Tray (B11), Pebbled Black on Light Grey Tray (B99). Personalization: Contact your Cambro

representative for pricing. ‡ Not for use in heated carts.



STOCK PRODUCTS & COLORS AVAILABLE IN OUR EUROPEAN WAREHOUSE GL4002NS: (B22)

Minimum quantity order from CEL: Stock item one case, Non-stock item 120 pieces. No broken carton.

Only available from Cambro European Logistics (CEL), Germany.



Low Profile Design Shape

High Profile

Shape



Flat Edge Shape





Versa Lite Century Trays have low edges and ergonomic corners that enhance comfort.



Stacking lugs keep trays stacked securely in place and ensure proper air flow.



Reinforced polyester corners provide superior corner and edge protection against impact.

CODE	DIMENSIONS
Versa Lite Trays – High Profile Shape	
VL1418NS	35,5 x 45,7 cm
VL3343NS	33 x 43
Versa Lite Century™ Trays – Low Profile Design Shape	
VL3646CNS	35,5 x 45,7
VL3343CNS	33 x 43
Versa Lite Trays – Flat Edge Shape	
GL3980NS*	37 x 53
GL4002NS*	32,5 x 53

Case Pack: 12

\*Designed with reinforced corners for automatic off-stacking onto conveyor belt dishwashers.



Non-Slip Trays grip firmly providing safer meal delivery service.

### **Tray Colors:**



Sahara on Sahara Tray



Pebbled Black on Light Grey Tray

# NON-SLIP VERSA CAMTRAYS<sup>®</sup>

- Non-Slip Trays reduce waste, save money and provide a stable tray surface for meal delivery.
- Switching from paper tray mats will generate annual savings of over 50%.
- · Green Initiatives will get rapid results with the elimination of tons of trash each year.
- Non-Slip Camtrays provide a better grip for safer meal delivery.
- · Dishwasher safe in low and high temperatures.
- · Stacking lugs keep trays in place and ensure proper airflow between trays.
- Temperature range resistance from -40° to 80°C.‡

CODE

1418VC

1520VC

Case Pack: 12

Camtray and Dietary Tray Colors: Black with Pebbled Black (382), Pearl Gray with Titan (381), Ivory with Sahara (380). Personalization: Contact your Cambro representative for pricing. ‡ Not recommended for heated carts. NSF Listed for non-direct food contact only.



Non-Slip trays grip table top items firmly.

**Room Service Tray Colors:** Black with Pebbled Black (382).

Pearl Gray with Titan (381),

Ivory with Sahara (380).

representative for pricing.

NSF Listed for non-direct food

PRORATED

D 683,191 S.

contact only.

(NSF.)

DIMENSIONS

38 x 51

35,5 x 45,7 cm



High Profile Shape

**EcoSafe** 



Black with Pebbled Black (382)

Pearl Gray with Titan (381)

**EcoSafe** 



DESCRIPTION

Non-Slip Versa Camtray

Non-Slip Versa Camtray

- Ergonomic handles allow for safe and elegant meal delivery.
- Trays fit within existing meal delivery carts that accommodate 35,5 x 45,7 or 38 x 51 cm trays.
- Non-Slip surface eliminates the need for tray mats saving time and monev.
- Dishwasher safe at high and low temperatures.
- · Stacking lugs allow for quick drying.
- Temperature range resistance from -40° to 80°C.‡
- 38 x 51 cm tray is ideal for room service.

CODE	DESCRIPTION	DIMENSIONS
1418VCH	Non-Slip Versa Camtray with handles	35,5 x 45,7 cm
1520VCRST	Non-Slip Versa Camtray with handles	38 x 51
Dees Deek 10		







Case Pack: 12

# CAMWEAR® NON-SLIP TRAY

- Ideal for healthcare patient meal delivery and in high-traffic cafeterias.
- Scratch-resistant, made of durable Camwear.
- Non-Slip eliminates the need for tray mats, saving time and money.
- Enhances stability, providing safer transport and service.
- Stacking lugs keep trays in place and ensure proper airflow between trays.
- Commercial dishwasher safe at high and low temperatures.
- Trays with handles are also available without non-slip surface.



CODE	DESCRIPTION	DIMENSIONS
Non-Slip Surface		
1418CWNS	Camwear non-slip tray	35,5 x 45,7 cm
1520CWNS	Camwear non-slip tray	38 x 51
1418CWNSH*	Camwear non-slip tray with handles	35,5 x 45,7
1520CWNSH*	Camwear non-slip tray with handles	38 x 51
Smooth Surface		
1520CWH	Camwear tray with Handles	38 x 51
Case Pack: 12		

# CAMTRAYS® WITH HANDLES

- Enhance your tray presentation with these easy-to-grip, ergonomic, contoured handles.
- Stain, Scratch and odor resistant.
- Made of durable lightweight and high-impact fiberglass.
- Stacking lugs keep trays in place and ensure proper airflow between trays.
- Dishwasher safe at high and low temperatures.

Available in Group I colors. Special order item not carried in stock, non-returnable. One case order minimum.

NSF listed for non-direct food contact only.

Personalization through digital printing process only. Please refer to Camtray Personalization section for details.





1520CWNSH

CODE	DESCRIPTION	DIMENSIONS
1418H	Camtray with handles	35,5 x 45,7 cm
1520H	Camtray with handles	38 x 51
<b>D I</b> 10		

# MEAL DELIVERY CARTS FOR TRAY SERVICE

- Transport meal trays from the kitchen to acute care patients, nursing home residents or correctional facility inmates.
- Enhance patient satisfaction with high quality, room service style meals served quietly and efficiently.
- Tough, one-piece, double-wall polyethylene carts are easy to clean and won't rust, dent, crack, chip or break.
- Non-electric and requires no assembly.

- Features light-weight non-insulated ABS doors.
- Features four total locking quiet, non-marking nylon casters (2 rigid, 2 swivel with brake).
   MDC1411T60 comes standard with plated casters.
- Features a latching mechanism to secure the doors closed during transport and a magnetic device to hold doors open 270° when loading or serving.

Single door 10-Tray Meal Delivery Cart is covered by U.S. Patent D 723,237 S.



## **10-TRAY DUAL ACCESS ROOM SERVICE CART** - LOW PROFILE



Center opening provides self-venting airflow, optimizing food quality and humidity.

Molded-in rails ensure quiet meal delivery, rail spacing 13,34 cm.

Holds up to ten 38 x 51 cm or Euronorm 37 x 53 cm trays.



Total locking quiet casters lock both swivel motion and wheel.

MDC1520S10D
38 x 51 / 37 x 53 cm
5 / 13,3 cm
77,5 x 97,5 x 109 cm
53,6 x 78,7 x 66,6 cm
Nylon, 12,7 cm 2 rigid, 2 swivel with brake
42 kg

Case Pack: 1 Colors: Granite Gray (191), Granite Sand (194).

Large, molded-in ergonomic handle makes it easy to transport and maneuver. Molded-in marine rail provides an additional tray landing surface. Marine rail is designed for use during service, not transport.



Polyurethane insulation ensures quiet meal delivery and provides structural strength.

Durable, lightweight, self-venting, ABS doors are non-insulated and open a full 270°, providing ergonomic access to trays from both the front and back of the cart.

Molded-in full-perimeter bottom bumper protects the cart, walls and furniture.



Menu clip holds routing directions or content lists.



# **AIRPOT AND CONDIMENT STATION**

¢

- Holds three airpots for safe transport and service.
- Compartments are designed for stir sticks, napkins and a variety of condiments.
- Stain and odor resistant.
- Made of durable ABS material.
- Fits Cambro's 10-tray room service carts.

BSACS patent pending.



Molded-in marine rail creates

Color: Black (110). Airpots not included.



# **10-TRAY SINGLE DOOR ROOM SERVICE CART** - LOW PROFILE

Large, molded-in ergonomic handle makes it easy to transport and maneuver.



Menu clip holds routing directions or content lists.

MDC1520S10 NSF.	MDC1520S10HD (NSE)
38 x 51,5 cm & 37 x 53 cm	38 x 51,5 cm & 37 x 53 cm
2 / 13,3 cm	2 / 13,3 cm
77,5 x 97,5 x 109 cm	77,5 x 97,5 x 110,5 cm
53,7 x 78,7 x 66,7 cm	53,7 x 78,7 x 66,7 cm
Nylon, standard casters 12,7 x 3,2 cm	Heavy Duty casters 15,2 x 5,1 cm
35,4 kg	40,8 kg
	38 x 51,5 cm & 37 x 53 cm           2 / 13,3 cm           77,5 x 97,5 x 109 cm           53,7 x 78,7 x 66,7 cm           Nylon, standard casters           12,7 x 3,2 cm

Case Pack: 1 Colors: Granite Gray (191), Granite Sand (194).

## **20-TRAY MEAL DELIVERY CART** - LOW PROFILE





Colors: Slate Blue (401), Granite Grey (191), Granite Green (192), Granite Sand (194). (All carts with cream door.) MDC1520T16 and MDC1418T16 are covered by U.S. Patent D 398,727.

Marine rail is designed for use during service, not transport.



MDC1520S20 Back view with louvered vents





CODE	MDC1520S20	MDC1418S20	
TRAY SIZE	38 x 51,5 cm	36 x 46 cm	
TRAYS PER CART	20	20	
TRAYS PER COMPARTMENT	10	10	
RAILS PER COMPARTMENT	5	5	
TRAYS PER RAIL	2	2	
RAIL SPACING	13,9 cm	13,9 cm	
NUMBER OF DOORS	2	2	
NUMBER OF COMPARTMENTS AND VENTS	2	2	
NUMBER OF MENU CLIPS	2	2	
MENU CLIPS - LOCATION	1 per door	1 per door	
HANDLES - TYPE AND LOCATION	Molded in, each end	Molded in, each end	
CASTER TYPE	Nylon, 15,2 cm, 2 swivel w/brake, 2 rigid, offset	Nylon, 12,7 cm, 2 swivel w/brake, 2 rigid, offset	
LATCHES	2 internal nylon friction	2 internal nylon friction	
EXTERNAL DIMENSIONS W x L x H	96,5 x 140 x 112,4 cm	82,6 x 123,2 x 111,8 cm	
INTERNAL DIMENSIONS W x D x H	53,5 x 77 x 70 cm	47 x 71,5 x 74 cm	
UNIT WEIGHT	70,31 kg	64,18 kg	
Case Pack: 1			

## 16 AND 30 TRAY MEAL DELIVERY CARTS - TALL PROFILE



Marine rail is designed for use during service, not transport.



**Tall Profile** 









SPECIFICATIONS	MDC1520T30	MDC1520T16	MDC1418T30	MDC1418T16
TRAY SIZE	38 x 51,5 cm	38 x 51,5 cm	36 x 46 cm	36 x 46 cm
TRAYS PER CART	30	16	30	16
TRAYS PER COMPARTMENT	10	8	10	8
RAILS PER COMPARTMENT	10	4	10	4
TRAYS PER RAIL	1	2	1	2
RAIL SPACING	12,7 cm	13,3 cm	12,7 cm	13,3 cm
NUMBER OF DOORS	3	1	3	1
NUMBER OF COMPARTMENTS	3	2	3	2
NUMBER OF MENU CLIPS	5	1	5	1
MENU CLIPS - LOCATION	Each door, each end	Back of cart	Each door, each end	Back of cart
HANDLES - TYPE AND LOCATION	Heavy-duty nylon, mounted 1 per end	Molded-in, 1 per end	Heavy-duty nylon, mounted 1 per end	Molded-in, 1 per end
CASTER TYPE	Nylon, 15,2 cm, 2 rigid, 4 swivel w/brake, offset	Nylon, 15,2 cm, 2 rigid, 2 swivel w/brake	Nylon, 15,2 cm, 2 rigid, 4 swivel w/brake, offset	Nylon, 15,2 cm, 2 rigid, 2 swivel w/brake
LATCHES	Friction catch, transit latch*	Large paddle latch external security latches	Friction catch, transit latch*	Large paddle latch
EXTERNAL DIMENSIONS W x L x H	74,3 x 152,4 x 161,6 cm	99,4 x 77,8 x 147,6 cm	74,3 x 152,4 x 161,6 cm	92,7 x 71,1 x 147,6 cm
INTERNAL DIMENSIONS W x D x H	39 x 53,34 x 127 cm	52,5 x 55 x 77,5 cm	37 x 55 x 127 cm	46,5 x 55 x 74,6 cm
REQUIRED DOOR WIDTH	77 cm	79 cm	77 cm	73 cm
UNIT WEIGHT	95,25 kg	62,37 kg	97,07 kg	54,88 kg

**Case Pack:** 1 **Colors:** Slate Blue (401), Granite Grey (191), Granite Green (192), Granite Sand (194). (All carts with cream door.) \*Stainless steel transit latch at top of each door. MDC1520T16 and MDC1418T16 are covered by U.S. Patent D 398,727. For lighter-duty applications, 30-tray carts may be ordered without the steel transit latches by using product code MDC1520T30NL or MDC1418T30NL.

# **60-TRAY MEAL DELIVERY CART FOR CORRECTIONAL TRAY SERVICE**



- For use in correctional facilities.
- Holds 60 each 1411CW or 1411CP Cambro Base Trays with 853 Insert Trays or 60 each 10146DCW or 10146DCP Separator Compartment Trays.
- · Security features include security screws on handles, stop locks on door knuckles, security bolts for transit latches and caster carriage bolts with lock nuts.





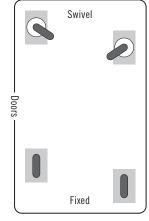
1411CP base tray with 853FH insert tray

## **MEAL DELIVERY CARTS FEATURES** AND CASTER CONFIGURATIONS

### **Standard Caster Configurations:**

These caster configurations are designed to provide stability and maneuverability over uneven surfaces.

For optional caster configurations, contact your Cambro representative.



MDC1520S20, MDC1418S20, MDC1411T60

### Handles MDC1520S20, MDC1418S20



Molded in handles on each end for smooth transporting.

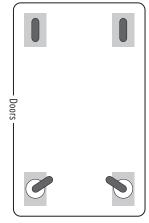
### MDC1520T16. MDC1418T16



Molded in handles for easy transporting.

CODE	MDC1411T60
TRAY SIZE	36,5 x 26,8 cm base tray 1411CW and 1411CP
TRAYS PER CART	60
TRAYS PER COMPARTMENT	20
RAILS PER COMPARTMENT	10
TRAYS PER RAIL	2
RAIL SPACING	12,7 cm
NUMBER OF COMPARTMENTS	3
MENU CLIPS	None
HANDLES - TYPE AND LOCATION	Heavy-duty aluminum with security screws, black finish, 1 per end
CASTER TYPE	15,2 cm heavy-duty casters, 5 cm wide tread, 2 swivel with brake, 2 rigid
LATCHES	Internal friction catch, 2 per door,transit latch*
EXTERNAL DIMENSIONS W x L x H	74,3 x 152,4 x 161,6 cm
INTERNAL DIMENSIONS W x D x H	37 x 55 x 127 cm
REQUIRED DOOR WIDTH	76,2 cm
UNIT WEIGHT	97,98 kg

Case Pack: 1 Colors: Slate Blue (401), Granite Grey (191), Granite Green (192), Granite Sand (194). All carts with cream door. \*Stainless steel transit latch at top of each door.

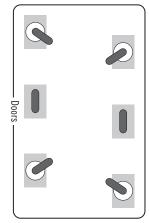


MDC1520S10, MDC1520S10D, MDC1520T16, MDC1418T16

### MDC1520T30. MDC1418T30. MDC1411T60\*\*



Heavy duty nylon handles are securely mounted and nested into each end. \*\*MDC1411T60 has tamper resistant heavy duty aluminum tubing handles.



MDC1520T30, MDC1418T30

Lead in Casters



Casters are offset to ease movement over uneven surfaces. This is standard on MDC1520S10, MDC1520S10D, MDC1520S20, MDC1418S20, MDC1520T30, MDC1418T30 and MDC1411T60.

## CAMBRO<sup>®</sup> EQUIPMENT COLOR CHART

Cambro provides a wide selection of colors to help you coordinate with your decor and color code items to simplify use.

Color selections vary by product. Please see individual products for specific colors offered.



Gray (180)



Speckled Gray (480)



Granite Gray (191)



Charcoal Gray (615)



Black (110)



Coffee Beige (157)



Dark Taupe (417)



Granite Sand (194)



Dark Brown (131)



Hot Red (158)



Brick Red (402)



Cold Blue (159)



Navy Blue (186)



Slate Blue (401)



Granite Green (192)



Kentucky Green (519)

## CAMBRO<sup>®</sup> APP

# **Download the** CAMBRO **Cambro App!**

Access helpful Cambro tools and resources on the go with the Cambro App. Customize a tray, find the right lid for your containers, play the trivia challenge to win free products and more!





### **Cambro® Warranty**

Cambro offers a 5-year pro-rated warranty against damage or manufacturer's defects found in excess to normal wear and tear on our Camtrays®, Camtread® trays and Dinnerware. Commercial Electrical Equipment models hold a 1-year warranty. Non-Skid Versa Camtrays, Tongs, Camwear® Food Storage Pans, all high heat material products, Squares, Rounds and Lids have a 2-year pro-rated warranty. All Camshelving® Series have a 1-year warranty on workmanship and a lifetime limited warranty against rust and corrosion, excluding mobile posts. For all other Cambro products. Cambro warrants to the original buyer a 3-year pro-rated warranty unless otherwise noted. If product proves defective during this time, Cambro grants a pro-rated credit of the original price toward replacement product. The warranty applies on all Cambro products only when used under normal foodservice industry conditions.

Note: Temperature ranges noted throughout this catalog are based on specific test criteria and provide a general guideline. Individual use may vary due to differences in loading temperatures or ambient temperature.

Product Accessories: Contents and accessories shown in photos are not included, except where noted.

### **Photo credits:**

Cambro products help foodservice operators throughout the world. To represent our global presence, images of Cambro products in use have been taken on locations throughout southern California, USA; in Cancun, Mexico; on the island of Rugen, Germany; and in the city of Huizhou, China.

In particular, special thanks to the staffs of the Ambience Hotel, Rugen; Jin Hua Palace Hotel, Huizhou; Southern California Gas Company, Downey; Orange Coast College, Santa Ana and California Hospital, Los Angeles for their assistance in our photo shoots.



CAMBRO U.S.A. 5801 Skylab Road, Huntington Beach, CA 92647 P.O. Box 2000, Huntington Beach, CA 92647-2000 TEL: 1(714) 848-1555 FAX: 1(714) 843-2630 international@cambro.com

C.E.L. TFI: (49) 7022 90 100 0 FAX: (49) 7022 90100 19 cambroeurope@cambro.com

© Copyright Cambro Manufacturing Company. Printed in the U.S.A.

**CAMBRO UK** 

TEL: 0800 587 0057 Toll Free FAX: 0845 280 3411 cambrouk@cambro.com

**IRFI AND** TEL: 1800 509 046 Toll Free FAX: 01 633 55 76 cambroireland@cambro.com





Cambro is a proud recipient of the U.S. President's E-Award for Excellence in Exporting.