

Service Carts

Open Sides

Models BC225, BC2254S BC230, BC2304S BC235, BC2354S

Features & Benefits



- These sturdy carts are built to handle transporting prepared foods, table set up service or bussing boxes full of dirty dishware.
- Raised sides prevent bus boxes from slipping off.
- Open sided service cart can be loaded or unloaded on either side for greater speed and efficiency.
- One-piece molded high-density polyethylene construction is extremely durable and easy to clean.
- Foamed-in polyurethane insulation adds structural strength and reduces noise.
- Molded-in handle provides sturdy and controlled handling.
 Will not bend or break.
- Four heavy duty 5" (12,7 cm) or 3" (7,6 cm) casters are bolted to molded-in metal plates to create quiet, easy transportation.

Model BC225 - 3" (7,6 cm), 2 fixed, 2 swivel, 1 w/ brake Model BC2254S - 3" (7,6 cm), 4 swivel, 1 w/ brake Model 230 - 5" (12,7 cm), 2 fixed, 2 swivel, 1 w/ brake Model 2304S - 5" (12,7 cm), 4 swivel, 1 w/ brake Model 235 - 5" (12,7 cm), 2 fixed, 2 swivel, 1 w/ brake Model 2354S - 5" (12,7 cm), 4 swivel, 1 w/ brake

- Optional removable 11 gallon (42 L) Trash Container and Catch-All Silverware Holder available.
- · No assembly required.
- Available in 7 colors.



Specifier Identification No.

Model No.

Quantity_____











11 Gallon (42 L) Trash Container

Approvals

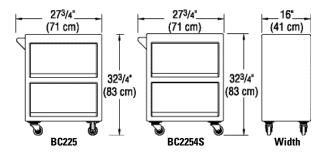


LIT FCST-0102-41

Service Carts

Open Sides

Models BC225, BC2254S BC230, BC2304S BC235, BC2354S

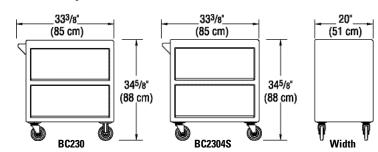


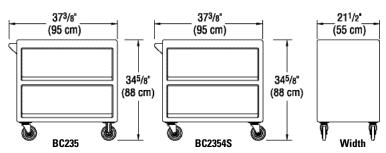


Specifier Identification No. _____

Model No._

Quantity





Specifications

Specifications			Dimension Tolerance: +/-	: +/- ¹ /4" (0,64 cm)	
	Load	Shelf Dimensions	Exterior Dimensions	Case Ibs./cube	

Code	Description	Capacity	L x W x H	L x W x H	Kg/m³
BC225	Service Cart - Open Sides	350 lbs. (159 Kg.)	21¾" x 15½" x 11¼" (56 x 39 x 29 cm)	27¾" x 16" x 32¾" (71 x 41 x 83 cm)	41 (9.20) 18 (0,26)
BC2254S	Service Cart - Open Sides	350 lbs. (159 Kg.)	21¾" x 15½" x 11¼" (56 x 39 x 29 cm)	27¾" x 16" x 32¾" (71 x 41 x 83 cm)	43 (9.20) 18 (0,26)
BC230	Service Cart - Open Sides	500 lbs. (363 Kg.)	27" x 19½" x 11¼" (69 x 49,5 x 29 cm)	33%" x 20" x 34%" (85 x 51 x 88 cm)	62 (15.13) 26 (0,42)
BC2304S	Service Cart - Open Sides	500 lbs. (363 Kg.)	27" x 19½" x 11¼" (69 x 49,5 x 29 cm)	33¾" x 20" x 34½" (85 x 51 x 88 cm)	61 (15.13) 26 (0,42)
BC235	Service Cart - Open Sides	500 lbs. (363 Kg.)	31½" x 20%" x 11%" (79 x 52 x 29 cm)	37%" x 21½" x 345%" (79 x 52 x 29 cm)	69 (17.85) 29,5 (0,5)
BC2354S	Service Cart - Open Sides	500 lbs. (363 Kg.)	31½" x 20¾" x 11¾" (79 x 52 x 29 cm)	37%" x 21½" x 345%" (95 x 55 x 88 cm)	68 (17.85) 29,5 (0,5)

Optional Accessories

11 Gal. (42 L) Trash Container	■ BC11TC
Catch-All Silverware Holder	☐ BC1115SH

Standard Colors

- Black (110) ☐ Coffee Beige (157) ☐ Granite Gray (191)
- ☐ Slate Blue (401) ☐ Gray (180)
- ☐ Dark Brown (131) ☐ Granite Green (192)

Architect Specs

The open sided Service Cart shall be Cambro Model... manufactured by Cambro Mfg. Co., Huntington Beach, CA 92648 U.S.A. It shall be constructed of singlemolded, double-wall, high density polyethylene and thick foam injected polyurethane. It shall have rounded corners and molded-in handles. It shall have raised sides on top to prevent bus boxes from slipping off. It shall have open sides for easy loading and unloading. It shall be available with 3" (7,6 cm) or 5" (12,7 cm) casters that are bolted into molded-in metal plates. The casters shall be available with 2 fixed, 2 swivel or 4 swivel and all sets come with 1 caster that has a brake. It shall be available with an optional removable 11 gal-Ion (42 L) Trash Container and Catch-All Silverware Holder. It shall not require any assembly and shall be available in 7 colors.

Approvals



